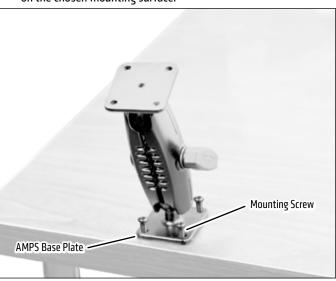



**Package Contents:** 

RM382XMAMPS – Heavy-Duty Robust Metal 4-Hole AMPS to 4-Hole AMPS Mounting Pedestal


• Attach the pedestal to the mounting surface through the AMPS base plate. Choose the screws (not included) that will work best on the chosen mounting surface.



2 Attach any AMPS-compatible device, holder, or adapter (not included, sold separately) to the AMPS adapter plate.



3 Loosen adjustment knob to adjust position. Retighten to set.



## **Safety Precautions**

Do not install Arkon products over an air bag cover or within the air bag deployment zone. Arkon Resources, Inc. assumes no responsibility of liability for injury or death as a result of car crashes and / or air bag deployment. Arkon is not responsible for any damages caused to your vehicle, your device, your passengers, or yourself due to the installation or use of this mount..

