



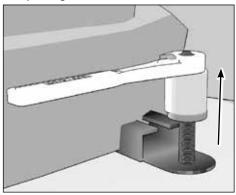
## **Package Contents:**

- (1) RM08825MM 18" 25mm Seat Rail or Floor Pedestal
- (1) SP-RM250 Robust Mount Shaft
- (1) APRM2T 25mm Ball to Dual T-Tab Adapter

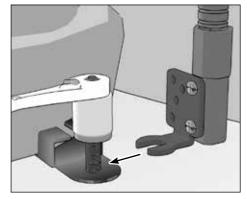
**Warning:** Drilling into the dash, floor, or console may damage the vehicle. Use caution and consult a mobile install professional to avoid drilling into the gas tank, electrical system, or other highly sensitive vehicle components.

## Passenger Seat Bolt Mounting - Option 1:

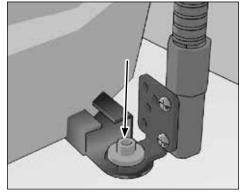
Use a socket wrench to loosen the passenger seat track bolt.



2 Insert the seat track bolt bracket.

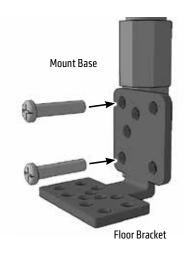



**3** Retighten the seat track bolt.



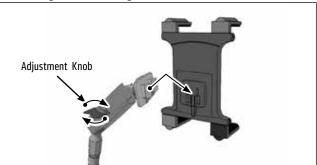
## Floor Mounting - Option 2

Screw the floor bracket to the mount. (Depending on your vehicle, you may need to change the orientation of the bracket.) Attach the floor / console bracket with screws.

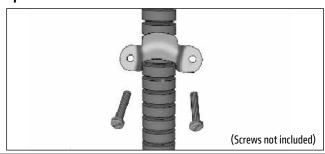




Attach any Dual-T compatible device, holder, or adapter (not included, sold separately). Loosen adjusment knob to set device at desired angle and then retighten.



**Optional:** Attach included metal conduit to console to minimize vibration.





## **Safety Precautions**

Do not install Arkon products over an air bag cover or within the air bag deployment zone. Arkon Resources, Inc. assumes no responsibility of liability for injury or death as a result of car crashes and/or air bag deployment.

Arkon Resources, Inc. is not responsible for any damages caused to your vehicle, device or yourself due to the installation or use of this mount.

