

*If the sticky suction base becomes dirty or loses stickiness, rinse under warm water with mild liquid soap and let air dry.

Package Contents:

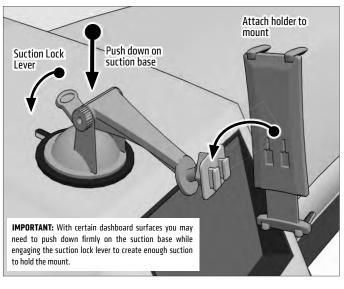
GN079-SBH – Multi-Surface Sticky Suction Mount

SM060-2 – Slim-Grip® Ultra™ Holder

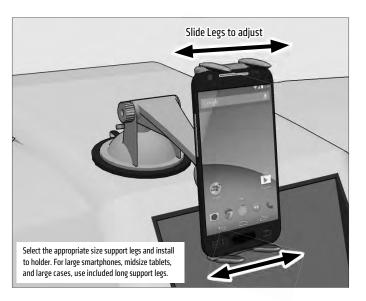
APO13 - 80mm Adhesive Mounting Disk

DASHBOARD MOUNTING WARNING: THE STICKY SUCTION PEDESTAL SHOULD NOT BE USED ON SOME TYPES OF DASHBOARDS. IT MAY LEAVE A PERMANENT INDENTATION ON DASHBOARD SURFACES MADE OF SOFT VINYL, LEATHER, OR SIMILAR MATERIALS. TO PREVENT PERMANENT INDENTATION MARKS, USE THE INCLUDED ADHESIVE MOUNTING DISK WHEN MOUNTING ON SOFT DASHBOARD SURFACES.

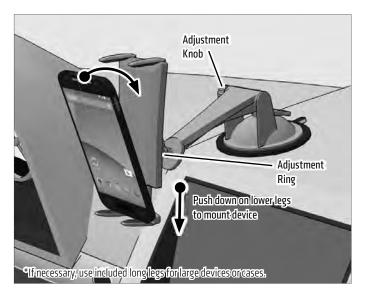
Attach mount to dash or windshield, engage suction lock. Connect holder to the mount.



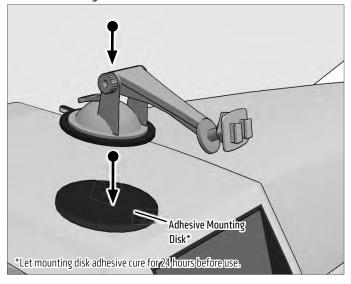
3 Adjust support legs if necessary.



2 Insert device, adjust mount as needed.



OPTIONAL: For use on soft vinyl or leather dashboards, use included adhesive mounting disk*.





Safety Precautions

Do not install Arkon products over an air bag cover or within the air bag deployment zone. Arkon Resources, Inc. assumes no responsibility of liability for injury or death as a result of car crashes and / or air bag deployment.

Arkon is not responsible for any damages caused to your vehicle, your device, or yourself due to the installation or use of this pedestal mount.



The Mobile Mounting Specialists™

© Copyright 2015 Arkon Resources, Inc.