



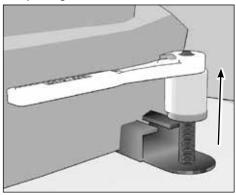
Package Contents:

- (1) RM08825MM 18" 25mm Seat Rail or Floor Pedestal
- (1) SP-RM250 Robust Mount Shaft
- (1) APRM2T 25mm Ball to Dual T-Tab Adapter
- (1) TABOO1 Slim-Grip® Universal Tablet Holder

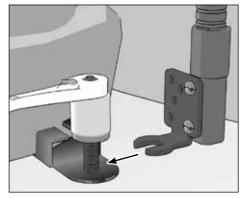
Warning: Drilling into the dash, floor, or console may damage the vehicle. Use caution and consult a mobile install professional to avoid drilling into the gas tank, electrical system, or other highly sensitive vehicle components.

Passenger Seat Bolt Mounting - Option 1:

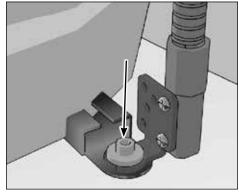
Use a socket wrench to loosen the passenger seat track bolt.



2 Insert the seat track bolt bracket.

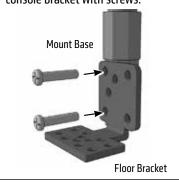



Retighten the seat track bolt.



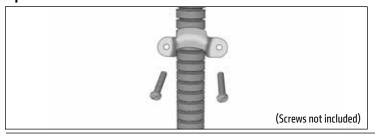
Floor Mounting - Option 2

Screw the floor bracket to the mount. (Depending on your vehicle, you may need to change the orientation of the bracket.) Attach the floor / console bracket with screws.



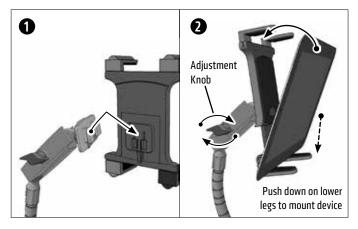


Optional: Attach included metal conduit to console to minimize vibration.



Using the Slim-Grip Universal Tablet Holder

Attach the tablet holder to the pedestal head by inserting the Dual T-Tabs into the Dual T-Slots on the back of the holder. Insert tablet (not included) by placing it on the 2 lower legs and pushing down on the spring-loaded holder. Loosen adjustment knob to change position if needed.



The Slim-Grip Universal Tablet Holder fits tablets with 7" - 18.4" screen size. It includes 4 short, 2 medium, and 4 long support legs. Select a combination of 4 support legs in conjunction for use with the spring-loaded holder to achieve the perfect fit for your tablet.



Safety Precautions

Do not install Arkon products over an air bag cover or within the air bag deployment zone. Arkon Resources, Inc. assumes no responsibility of liability for injury or death as a result of car crashes and/or air bag deployment.

Arkon Resources, Inc. is not responsible for any damages caused to your vehicle, device or yourself due to the installation or use of this mount.

