

Heavy Duty Hydraulic Jacks & Accessories



Blackhawk Automotive...



CONTENTS

SIDE PUMP BOTTLE JACKS	3
AIR ACTUATED BOTTLE JACKS	4
FAST LIFT SERVICE JACKS	5
SERVICE JACK	5
LOW PROFILE FAST LIFT SERVICE JACK	6
3 TON FAST LIFT SERVICE JACK AND 3 TON JACK STANDS COMBO	6
AIR ACTUATED LONG CHASSIS SERVICE JACKS	7
FAST LIFT LONG CHASSIS SERVICE JACKS	8
TELESCOPIC TRANSMISSION JACKS	9
FLOOR STYLE TRANSMISSION JACKS	10
SINGLE STAGE TRUCK JACKS	11
ENGINE TRANSVERSE SUPPORT BAR	12

CLUTCH JACK	12
ENGINE STANDS	13
WHEEL DOLLY	14
RATCHET STYLE JACK STANDS	15
PIN STYLE JACK STANDS	16
FAST LIFT JACK STANDS	17
ENGINE CRANES	18
TRUCK RAMPS	18
AUXILIARY STANDS AND HIGH REACH SUPPLEMENTARY STAND	19
BENCH, SHOP PRESSES &	20
HAND PUMPS	20
CRANE JACKS	21
FOLDABLE CREEPERS	22
BONE CREEPERS	23

ONE YEAR LIMITED WARRANTY

Warranty Information

- (1) THE CONSUMER'S SOLE AND EXCLUSIVE REMEDY SHALL BE THE REPAIR OR REPLACEMENT OF DEFECTIVE PRODUCTS AS DESCRIBED ABOVE.
- (2) SFA COMPANIES SHALL NOT BE LIABLE FOR ANY CONSEQUENTIAL OR INCIDENTAL DAMAGE OR LOSS WHATSOEVER.
- (3) THE DURATION OF ANY AND ALL EXPRESSED AND IMPLIED WARRANTIES, INCLUDING WITHOUT LIMITATION, ANY WARRANTIES OF MERCHANTABILITY AND FITNESS FOR A PARTICULAR PURPOSE, IS LIMITED TO A PERIOD OF ONE YEAR FROM DATE OF PURCHASE.
- Some states do not allow limitations on how long an implied warranty lasts, so above limitation may not apply to you.
- Some states do not allow the exclusion or limitation of incidental or consequential damages, so the above limitation or exclusion may not apply to you. The warranty gives you specific legal rights, and you may also have other rights which vary from state to state.

SIDE PUMP BOTTLE JACKS











BH2120B

BH2125B

FEATURES

BH2060B

BH2300

- Hydraulic system is protected from internal damage by a by-pass mechanism
- Machined and polished cylinders with die-cut threads provide non-abrasive leak-free, durable performance
- Fabricated from hard-cast steel with heattreated critical stress areas
- Unique cross-type forged release valve assures positive load control
- A wide, rugged base provides stability and strength
- U.S. Patent # 5,946,912





BH2080B

BH2040B

Model	Capacity	Minimum Height	Maximum Height	Hydraulic Lifting	Extension Screw	Base Size Length	Base Size Width	G.W.
BH2040B	4 Ton	8-1/8"	15-1/2"	5"	2-3/8"	4-1/4"	3-7/8"	9 Lbs.
BH2060B	6 Ton	8-1/2"	16-7/8"	5-1/4"	3-1/8"	4-1/2"	4"	12 Lbs.
BH2080B	8 Ton	8-7/8"	17-5/8"	6"	2-3/4"	4-3/4"	4-5/8"	14 Lbs.
BH2120B	12 Ton	9-1/2"	18-5/8"	6"	3-1/8"	6"	5-3/8"	18 Lbs.
BH2125B	12 Ton	6"	10-5/8"	3"	1-5/8"	6"	5-3/8"	14 Lbs.
BH2200B	20 Ton	9-1/2"	18-5/8"	6"	3-1/8"	6-3/8"	5-7/8"	28 Lbs.
BH2205B	20 Ton	6-1/2"	11-1/4"	3-1/8"	1-5/8"	6-3/8"	5-7/8"	21 Lbs.
BH2300	30 Ton	11"	18"	7"	N/A	8-1/8"	6-7/8"	56 Lbs.

AIR ACTUATED BOTTLE JACKS





FEATURES

- Effortless air operation will greatly reduce operator fatigue and speed up the efficiency of garage work
- A compact yet powerful Air Turbo Motor equipped to raise the load to the desired height efficiently, effortlessly, and safely - U.S. Patent 6,012,377
- A built-in by-pass device protects hydraulic system from over pumping damage
- Versatile "Quick Connector" design provides for easy removal of air hose from air motor allowing compact storage or remote operation
- All air bottle jacks have chrome plated rams to help extend seal life



BH2219

U.S. Patent No.'s. 5,341,723 - 5,946,912

Model	Capacity	Minimum Height	Maximum Height	Hydraulic Lifting	Extension Screw	Base Size Length	Base Size Width	G.W.
BH2219	20 Ton	9-5/8"	18-7/8"	3-1/8"	6"	9"	6-3/4"	37 Lbs.
BH2308	30 Ton	11"	18-1/8"	7-1/8"	N/A	10-1/4"	8-1/4"	63 Lbs.
BH2500	50 Ton	12"	19"	7"	N/A	10-7/8"	7-3/8"	134.5 Lbs.

SERVICE JACK



FEATURES

- A built-in by-pass device protects hydraulic system from over pumping damage
- Metered release system allows for precise load control
- Largest saddle in category
- Extra wide wheels and solid stance designed for stability under load stress
- Convenient foot pedal designed for fast, no load lifts
- U.S. Patents 5,946,912 and 5,431,369

Model	Capacity	Minimum Height	Maximum Height	Handle Length	Saddle Diameter	Jack Size Length	Jack Size Width	Jack Size Height	G.W.
BH6034B	3 Ton	5-1/4"	19"	42-1/8"	5"	27-1/2"	13-3/8"	6-3/8"	87 Lbs.

FAST LIFT SERVICE JACKS

- Heavy gauge construction with rugged universal joint release valve
- Rolled side frame adds strength and rigidity to reduce twisting
- Built-in by-pass device protects hydraulic system from over pumping damage
- U.S. Patents 5,946,912 and 6,199,379



Model	Capacity	Minimum Height	Maximum Height	Saddle Diameter	Jack Size Length	Jack Size Width	G.W.
BH6026	2-1/2 Ton	4"	20-1/4"	5-1/2"	29-3/8"	14-7/8"	96.5 Lbs.
B6350	3-1/2 Ton	5-1/2"	22"	4"	28-1/2"	13-3/4"	89 Lbs.

LOW PROFILE FAST LIFT SERVICE JACK

FEATURES

- Extra long low side frames designed for long reach under the car chassis
- Innovative design of Fast lift offers a fast lift for professional performance - U.S. Patent 6,199.379
- Wide stance and low center of gravity provides optimum stability under load stress
- Universal joint release mechanism provides precision control of load descent in any handle position
- Exclusive designed breather plug eliminates air in the hydraulic system, optimizing jack performance
- A built-in by-pass device protects hydraulic system from over pumping damage U.S. Patent 5,946,912



BH6023B
• • • •

Model	Capacity			Handle Length				G.W.	
ВН6023В	2 Ton	2-1/2"	20"	52"	4-7/8"	42-1/2"	13-3/4"	122 Lbs.	

3 TON FAST LIFT SERVICE JACK AND 3 TON JACK STANDS COMBO



Model	Item	Capacity	Minimum Height	Maximum Height	Saddle Diameter	Saddle size	Jack Size Length	Jack Size Width
BH6033	Service Jack	3 Ton	5-1/4"	20-7/8"	5"	NA	27-1/8"	13-3/8"
	Jack Stands	3 Ton	11-1/2"	17"	NA	3-1/2" x 6-3/4"	NA	7-3/4"

AIR ACTUATED LONG CHASSIS SERVICE JACKS



Model	Capacity	Minimum Height	Maximum Height	Handle Length		Jack Size Length	Jack Size Width	Jack Size Height	G.W.
BH6051	5 Ton	/0"	27"	40-5/8"	6-1/2"	57-3/4"	17"	7-5/8"	230 Lbs.
BH6011	10 Ton	5-3/8"		40-1/2"	7-3/8"	54-3/4"	20"	12-3/4"	441 Lbs.

FAST LIFT LONG CHASSIS SERVICE JACKS



Model	Capacity	Minimum Height	Maximum Height				Jack Size Width	Jack Size Height	G.W.
BH6057	5 Ton	6-1/2"	22-1/4"	40"	6-1/2"	52-1/2"	17-1/8"	7-1/4"	201 Lbs.
ВН6107	10 Ton	6-7/8"	27"	45-7/8"	6-1/2"	55-7/8"	19-5/8"	9-5/8"	341 Lbs.

TELESCOPIC TRANSMISSION JACKS

FEATURES

- Chrome-plated rams maximize its high reach operated by a user-friendly foot pedal (except BH7000)
- Extra-wide base lowers center of gravity and promotes stability
- Rugged steel wheels and full swivel ball bearing casters
- A unique foot release pedal provides controlled lowering of load
- High speed Air Turbo Motor is equipped to raise the load to the desired height efficiently, effortlessly, and safely (BH7055)













Specifically designed to enable the telescopic transmission jack to be used in the removal & installation of fuel tanks (Available separately)

Model	Capacity	Minimum Height	Maximum Height	Saddle Base	Exp. Saddle Area Min.	Exp. Saddle Area Max.	Jack Size (L X W)	G.W.
ВН7000	700 Lbs	57-1/4"	76-3/8"	9-7/8" X 9-7/8"	9-7/8" X 9-7/8"	18-7/8" X 18-7/8"	36-1/8" X 32-5/8"	129.5 Lbs.
BH7051	1/2 T	37-3/4"	78-1/8"	11-1/2" X 11-1/2"	11-1/2" X 11-1/2"	21" X 21"	34-1/8" X 36-1/8"	179 Lbs.
BH7055 AIR	1/2 Ton	36"	73-1/8"	9-7/8" X 9-7/8"	9-7/8" X 9-7/8"	18-7/8" X 18-7/8"	34-1/2" X 34-3/8"	196 Lbs.
BH7101	1 Ton	48-5/8"	77-3/8"	13" X 13"	15-1/2" 12-5/8"	24-1/2" X 18-7/8"	42-1/2" X 39-1/2"	290 Lbs.

FLOOR STYLE TRANSMISSION JACKS

FEATURES

 Saddles can be adjusted for optimum alignment of transmission bolt pattern and pins

 Hydraulic system is protected from internal damage by a patented by-pass mechanism

 Load-restraining chain is vital for raising or lowering safety



Model	Capacity	Minimum Height	Maximum Height	Handle Length	Saddle Base	Expanded Saddle Area	Jack Size (L X W)	G.W.
BH7011	1/2 Ton	9"	24-3/4"		12-5/8" X 7-7/8"	17" X 9-1/4"	28-3/4" X 15"	106 Lbs.
BH7210	1 Ton	7-7/8"	33-1/2"	22-1/2"	14-1/4" X 7-7/8"	17" X 15-3/4"	39-3/8" X 19-1/8"	200 Lbs.

SINGLE STAGE TRUCK JACKS

- A choice of three handle angles:
- - 90° for space saving storage
- 45° for easy carrying movement
- O° for access to lifting point
- Heat- treated extension screw allows low pick-up height adjustment and maximum lift height
- A built-in by-pass device protects hydraulic system from over pumping damage
- Large steel wheels for easy positioning and smooth motion
- Sturdy one piece handle assembly is standard on all Blackhawk truck jacks
- User friendly, self-returning spring minimizes operators effort, greatly reducing fatigue
- In-line air filter traps contaminates and protects air motor for longer life
- Chrome plated rams
- High speed Air Turbo Motor is equipped to raise the load to the desired height efficiently, effortlessly, and safely
- U.S. Patents 5,946,912 and 6,012,377



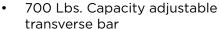
Standard 1" and 2-1/2" adapter included (for BH6221 only)



Model	Capacity	Minimum Height	Maximum Height with adapter	Extension Screw	Handle Length	Jack Size (L X W)	G.W.
BH6221	22 Ton	9-3/4"	22-5/8"		47-3/8"	22" X 12-5/8"	100 Lbs.
BH6222	22 Ton	8-1/2"	22"	3-7/8"	40.7/0"	01.1/04.3/.10.1/04	95Lbs.
BH6301	30 Ton	11"	18"	N/A	40-7/8"	21-1/2" X 12-1/2"	100 Lbs.

ENGINE TRANSVERSE SUPPORT BAR

FEATURES




Two adjustable hook screws

• Expandable width from 38" to full 61"



Model	Capacity	Boom Length Expand	Hook Thread Length	G.W.
BH2700	700 Lbs.	38" ~ 61"	12-1/2"	25 Lbs.

CLUTCH JACK



- Handles 14" and 15-1/2" clutch assembly, removal, and installation becomes a one man operation
- Spline rotates 360°, turns side to side and vertically tilts for precise clutch alignment
- Conveniently located release valve and 360° rotating pump handle allows precise alignment when replacing a clutch
- 4 swivel casters maneuver jack with ease
- Includes 1-3/4" and 2" spline standard
- Patented splinted shaft assembly for clutch support

Model	Capacity		Maximum Height	Spline Diameter	Shaft Diameter	Jack Size (L X W)	G.W.
BH7450	500 Lbs.	16-1/2"	42"	1-3/4" & 2"	1"	44-1/2" X 22-1/2"	160 Lbs.

ENGINE STAND

- Constructed from heavy-gauge welded square tubular steel
- Extra-long handle with rubber grip for easy rotation and maneuvering
- Head plate locks in 8 positions and rotates 360°



Model	Capacity	Base Size (L X W)	Overall Height	Head Plate	Head Plate Thickness	Wheel Diameter	Handle Length	G.W.
BH5106	1,250 Lbs.	33-3/8" X 33-7/8"	42-3/4"	7-1/2" X 6-1/2" X 3/4" X 10-1/4"	5/8"	3-1/2"	20-1/4"	78 Lbs.

WHEEL DOLLY

- Hydraulic system actuated to provide smooth, positive power for the removal and installation of single, tandem, and duplex tires and wheels
- Lift arms can be adjusted to handle different wheel combinations



Model	Capacity	Lifting Range	Lifting Arm Dimension	Tilt Range	Product Size (L X W X H)	G.W.
BH8075	3/4 Ton	2-1/4" - 11"	25-7/8" X 25-1/4"	-2º - 5º	43-1/2" X 43" X 34-7/8"	151 Lbs.

RATCHET STYLE JACK STANDS





- Counter-weighted pawl locks ratchet bar securely in place
- Sturdy, welded steel construction
- One piece, multi-position ductile iron ratchet bar

*Sold and to be used in pairs

Cold and to be as	ca iii paiio					
Model	Capacity (per pair)	Minimum Height	Maximum Height	Saddle Size	Base Size (L X W)	G.W. (pair)
ВН5030В	3 Ton	11-1/2"	17"	3-1/2" X 1"	6-3/4" X 7-3/4"	16 Lbs.
ВН5060В	6 Ton	15-3/8"	24-3/8"	4-3/8" X 1-1/4"	9-1/4" X 10-5/8"	34 Lbs.
BH5120B	12 Ton	17-1/2"	27-1/2"	4-5/8" X 1-1/2"	12" X 10-3/4"	61 Lbs.






- Sturdy, welded steel construction
- Heavy gauge, steel frame helps prevent twisting

*Sold and to be used in pairs

Model	Capacity (per pair)	Minimum Height	Maximum Height	Saddle Size	Base Size Width	G.W. (pair)
ВН5070В	7 Ton	9-3/8"	14-1/8"	3-1/2" X 2-3/8"	8-3/4" X 8-3/4"	23 Lbs.
ВН5010В	10 Ton	30"	47-5/8"	3-3/8" X 5"	16-3/8" X 16-3/8"	120 Lbs.
BH5220B	22 Ton	12-1/4"	19-7/8"	3-1/8" X 2-3/4"	9-3/4" X 9-3/4"	63 Lbs.



FEATURES

- Patented technology automatically raises ratchet bar to load
- Counter-weighted pawl locks ratchet bar securely in place
- Sturdy, welded steel construction
- One piece, multi-position ductile iron ratchet bar



*Sold and to be used in pairs

Model	Capacity (per pair)	Minimum Height	Maximum Height	Saddle Size	Base Size (L X W)	G.W. (pair)
BH5066	6 Ton	15-3/4"	24-3/8"	4-1/4" x 1-1/4"	11" x 9-3/4"	33.5 Lbs.
BH5126	12 Ton	19-7/8"	30-1/4"	4-1/2" x 1-4/5"	14-3/4" x 12-3/4"	82.5 Lbs.

ENGINE CRANE

FEATURES

- The hydraulic long ram is equipped with a patented built-in by-pass mechanism
- Metered control release valve for precise lowering control
- Heavy duty welded construction with rugged reinforced tubular steel



Model	Boom	Doom longth	Hook Height		Base Length	Base Width	base width	
Model	Capacity	Boom length	Min	Max	Base Length	(Front)	(rear)	
	2 Ton	48-5/8"	0"	59-1/4"	70.1/0//		30-3/8"	
BURGOS	1-1/2 Ton	55-5/8"	0"	63"		77 7/0"		
BH8026	1 Ton	62-7/8"	0"	66-5/8"	78-1/2"	37-7/8"		
	1/2 Ton	69-7/8"	0"	70-1/2"				

TRUCK RAMPS

FEATURES

- Designed specifically for heavy-duty tasks
- Large wheel designs for extra durability
- Non-skid rubber matting enhances operation safety
- Long retractable T-handle for easy positioning



**Sold and to be used in pairs

Model	Capacity (per pair)	Frame Size (L X W X H)	Handle Length	Maximum Vehicle Tire Width	G.W. (Pair)
BH5200	20 Ton	45-5/8" X 13-1/2" X 9-1/4"	33-1/2"	10-3/4"	134.5 Lbs.
BH5201	20 Ton	45-5/8" X 18-1/4" X 9-1/4"	33-1/2	15-1/2"	338 Lbs.

AUXILIARY STANDS AND HIGH REACH SUPPLEMENTARY STAND

FEATURES

- Fast and safe technology for professional mechanics
- Heavy gauge, steel frame helps prevent distortion or twisting
- Auxiliary stands provide partial support for components
- High reach supplementary stand prevents tipping, rocking of vehicle



* Auxiliary stands and high reach supplementary stand are not designed to support the vehicle

Model	Capacity	Minimum Height	Maximum Height	Saddle Size	Base Size (L X W)	G.W.
BH5710	7/4 Tau	F7 7/4"	70.7/0"		10" D:-	33 Lbs.
BH5715	3/4 Ton	53-3/4"	78-7/8"	5-1/4" X 1-1/2"	12" Dia.	40 Lbs.
BH5720	2 Ton	66-1/2"	75-3/4"		24" X 24" X 24"	54 Lbs.

SHOP PRESS with HAND PUMP



- Ideal for the removal or installation of gears, universal joints, pulleys, wrist pins, and other various press jobs
- Excellent for bending, bonding, or straightening applications
- Multi-position bed for work height adjustment
 - Heavy steel welded construction

Model	Capacity	Ram Stroke	Minimum Working Space	Maximum Working Space	Bed position	Frame Size (W X D X H)	G.W.
BH8202	25 Ton	6"	2-1/2"	34-1/4"	8	28" X 28" X 59"	272 Lbs.

CRANE JACKS

- Hydraulic system is protected from internal damage by a patented by-pass mechanism
- Machined and polished cylinders with die-cut threads provide non-abrasive leak-free, durable performance
- Fabricated from hard-cast steel with heat-treated critical stress areas
- A wide, rugged base provides stability and strength



Model	Capacity	Minimum Height	Maximum Height	Base Size	Volume of Hydraulic Oil	G.W.
BH2015	1-1/2 Ton		35-1/4"	5-18" X 4-1/2"	12 OZ. / 353 mL	18 Lbs.
BH2035	3 Ton	19-7/8"				
BH2045	4 Ton					
BH2081 (Air)		24-1/8"	43-1/4"	7-1/8" X 5"	23.5 OZ. / 695 mL	37.5 Lbs.
BH2085	8 Ton			5" X 4-3/4"		30.5 Lbs.

FOLDABLE CREEPERS

- Transforms with no tools in seconds
- Padded seat and headrest
- Polyurethane, oil resistant, full bearing casters for easy movement
- U.S. Patent 6,969,077



Model	Model Capacity		CREEPER SIZE	G.W.
BH2450	450 Lbs.	14 x 12-1/4"	40"	23 Lbs.
B2036	300 Lbs.	36 x 16-5/8"	36"	20 Lbs.

BONE CREEPERS

- 100% made in the USA
- 1 Year warranty on body
- Lifetime warranty on wheels



Model	Capacity	Creeper Length	Creeper Width	Creeper Height	G.W.
BH4031	400 Lbs.	43"	24"	5.25"	13 Lbs.
BH5031	350 Lbs.	28"	32"	24"	15.5 Lbs.
BH5131	350 Lbs.	28"	32"	25"	16.5 Lbs.
BH6031	300 Lbs.	45-1/2"	25-1/2"	7-7/8"	20 Lbs.
BH7031	400 Lbs.	45-1/2"	25-1/2"	7-7/8"	18 Lbs.