

2021 Catalog

OIL & LUBRICATION

HEAVY-DUTY CAP-TYPE WRENCHES

Extra thick wall construction w/ combo 3/8" square

No.	Size	Applications	
2481	76mm x 14	Ford, Mazda,	
		Mercedes,	time and the second sec
		VW, Audi	
2485	64mm x 14	Toyota, Lexus,	
		Honda, Nissan	
2487	88mm x 15	Hyundai, Kia	
2488	88.5mm x 16	Volvo	
2489	86mm x 16	Volvo	

ALUMINUM DIE-CAST CAP-TYPE WRENCHES

No.	Size	Applications	
2460	64mm x 14	Toyota, Nissan,	Rea A
		Honda	ALC: NO
2462	84mm x 14	Jeep V6 Diesel,	ALL ADDRESS OF
		Sprinter, Mercedes	1 - 13
2464	74mm x 14	VW, Audi, Ford,	15 66
		Sprinter, Toyota,	6
		BMW Motorcycle	
9180	74.5mm x 14	BMW, Mercedes,	
		VW, Audi	

1726 TOYOTA/LEXUS/SCION - 4, 6 & 8 CYL. WRENCH

Services all housing caps on 4, 6 & 8 cyl. Toyota/Lexus/Scion engines. 64mm x 14 with 1/2" drive. Slim design reaches all caps. Long design eliminates need for extension.

Fits many Honda, Infiniti & Nissan OE spin-on filters.







2477 TOYOTA/SCION – 4 CYL. ALUMINUM FORGED WRENCH Low profile design for clearance.

Notched design to engage tabs. 64mm x 14. 3/8" square and 27mm hex drive.

2465 TOYOTA/LEXUS/SCION – 6 & 8 CYL. ALUMINUM DIE-CAST WRENCH

Notches to engage tabs. Fits all 4 types of plastic & aluminum caps on 6 & 8 cylinder Toyotas. 64mm x 14. 3/8" square and 1" hex drive.

2475 TOYOTA/LEXUS/SCION - 6 & 8 CYL. STEEL FORGED WRENCH

Heavy-Duty forged and machined 6140 steel. With notches to engage tabs. Fits all 4 types of plastic & aluminum caps on 6 & 8 cylinder Toyotas. Bright chrome finish. 64mm x 14. 3/8" square and 1-1/8" hex drive.



2470 3 PC. TOYOTA/LEXUS/SCION OIL CHANGE KIT

Includes 2475, 2477, and 2088 Oil Drain Hose. Set covers all 4, 6 & 8 cyl. oil filter housing caps on Toyota, Lexus & Scion.

OIL DRAIN HOSES

Prevents spillage for filter change on vehicles with one-way valve housing caps. Tool screws into cap to drain oil. 20" (51cm) hose with plastic end cap. Compare #2087 to Factory Tool: T40057.

No.	Description	1.1	P
2087	VW, Audi	1	
2088	Toyota, Lexus	1	4

2087 2088

8940 OIL FILTER HOUSING CAP INSTALLER

Internal torque limiting device installs oil filter housing caps w/ 25Nm

torque specs, preventing over-tightening. 3/8" drive. OAL: 11-1/2" (290mm).

7995 7 PC. LOW-PROFILE METRIC CAP SOCKET SET

Super-low profile for tight clearances. Removes housings with cartridge-type oil & fuel filters. Chrome vanadium steel. 3/8" square drive. Kit includes:



No.	Size	Applications	
2570	27mm	Mercedes, Smart,	
		Hyundai, Kia	
2571	29mm	Cummins	
2572	32mm	Saturn, GM Ecotech, Mercedes	
2573	24mm	Ford, Saturn, Cadillac, BMW	
2574	36mm	BMW, VW, Audi, Mercedes,	
		Mini, Ford, Toyota, Nissan,	
7885	25mm	Cummins	
7888	28mm	Cummins	

3865 5 PC. OIL FILTER CUP WRENCH SET

 Nylon fiber construction for high torque capacity to remove difficult oil filters. Heat resistent. Metal reinforced 3/8" sq drive. Includes:

 No.
 Size

 3860
 65/67mm x 14

 3861
 74/76mm x 15

 3862
 76mm x 14

 3863
 93mm x 15

76/80/93mm x 30/15/36



CAP-TYPE

3864

Precision-stamped with 3/8" square drive. Size No. 74/76mm x 15 A250 A251 76mm x 14 A252 93mm x 15 A253 93mm x 36 73mm x 14 A254 65/67mm x 14 A255 A256 68mm x 14 A257 80mm x 15 A258 74mm x 15 A264 76mm x 15 A259 90mm x 15 A265 64mm x 14 A260 88mm x 15 82mm x 15 **A266** A261 86mm x 16 A267 74.5mm x 14 A262 100mm x 15 A268 84mm x 14 A263 76mm x 8 A270 65mm x 14

026400 10 PC. OIL FILTER WRENCH KIT - CARTRIDGE-TYPE FILTERS Includes six cap wrenches: A251,

A258, A261, A266, A267, 2485, plus four cap sockets: 2570, 2572, 2573 and 2574.





096950 11 PC. CAP-TYPE OIL FILTER WRENCH KIT FOR SPIN-ON FILTERS Includes: A250, A251, A252, A253, A254, A255, A256, A257, A258, A263, A264

2506 LOW PROFILE SPIDER TYPE WRENCH Three short legs for low-profile applications are driven by a gear-mechanism. 3/8" drive. 61-95mm range.

2507 BI-DIRECTIONAL SPIDER TYPE WRENCH

Internal gear to remove & install oil filters. 3/8" square drive & 1/2" square drive adapter w/ hex. 50-95mm range.





OIL FILTER WRENCHES & LUBRICATION



OIL & LUBRICATION



FLUID SERVICE

NEV

7900 19 PC. MASTER OIL FUNNEL KIT

Allows for fast oil filling without spillage or waste. Complete kit includes universal funnel, swivel extension & 17 adapters - providing virtually complete vehicle coverage. All parts available separately, as listed below:

	No.	Description	No.	Description	
	1045	Ford Escape	7478	Toyota, Lexus 📃	IPDATE
	3404	Volvo	7479	Ford, Mazda	
N	4328	Volvo	7482	Toyota, Lexus, Scion, Pontiac	
5	7471	2 Liter Funnel	7483	GM, Ford, Jaguar, Hyundai,	/
	7472	Metal Angled Extension		Land Rover, Mazda, Saab	
	7473	Euro	7485	VW, Audi, Seat, Skoda	
	7474	Subaru	7486	Dodge Cummins	
	7475	Toyota	7487	Dodge	
	7476	Ford, Mazda, Jaguar, Land Rover	7489	Elbow	
	7477	Dodge, Honda, Ácura, Nissan, Jaguar, Ford, Mazda, Jeep, Land Rover	7491	Chrysler	

VEHICLE SPECIFIC OIL FUNNEL KITS

Subkits available for vehicle make specific applications. No. Description Contents Jeep, Dodge, Chrysler 7480D 7471, 7477, 7486, 7487 7480E European 7471, 7473, 7485 7471, 7476, 7477, 7479 1045, 7489 7480F Ford/GM 7471, 7472, 7477 7480H Honda 7471, 7476, 7477, 7479 7480M Mazda 7480S Subaru 7471, 7474 7480T Toyota, Lexus 7471, 7472, 7478, 7482



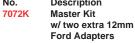
EXTRACTION & FILLING SYRINGES

Handle all types of automotive fluid, including brake fluid. Cylinder body calibrated and clear for viewing volume. Disassembles for easy cleaning, enabling use w/ many fluids. Small pump includes spring loaded, detatchable tube w/ cap. Large pump includes control valve, gripping band & aluminum tip.

No.	Description
7075	200cc/0.22qt
7073	200cc/0.22qt - w/ extra 1/4" x 7" (18cm) hose
7077	1500cc/1.6qt
7078	ATF Filling Adapter
7079	3 Pc. Hose Adapter Kit
7074	Master Kit - 7075, 7077, 7078, 7079



7072 DIESEL FUEL SYRINGE For priming/bleeding diesel fuel systems & fuel removal. 1500cc (1.6 Qt) capacity w/ dual calibration, double Viton seals, gripping band, locking cap, control valve, 15" (38cm) hose & connectors: 5/16" & 3/8" each female & male. No. Description



3150 FLUID TRANSFER TOOL Resistant to automotive fluids.

Services batteries, master cylinders, etc. 6" long & rigid plastic nozzle.





adapter fits all standard DEF systems. Specia Bue Adapter fits GMC DEF tanks. Elbow adapter creates angle when needed. Shut-off valve, air-bleed line, built-in screen and handle. No. Description 7220 DEF Kit (without 7222

(without 7222 GMC Adapter) 7222 GMC Adapter Only

7450 OIL & FLUID EVACUATOR/EXTRACTOR

Extracts/Transfers motor oil, ATF, gear lube, gasoline, coolant or water. For cars, boats, trucks, farm equipment and household plumbing. Low profile, 6 liter (6.35 quart) capacity, spout, & 7' long hose for dipstick tubes. Transfers 4 liters per minute.



4

HOSE CLAMP PLIERS | NUT DRIVERS | LINE SERVICE



pliers between hose end & squeeze handles. Spring-loaded. OAL: 9" (23cm). ÆP

FLUID LINE | DISCONNECT TOOLS



MINI Factory Tool #130250.

6

COOLING SYSTEM



ATF SYSTEM | FUEL TANK

7400 ATF FILLING SYSTEM

Description

No.

7404

9 liter (10 qt) tank unit dispenses fluid under pressure for fast, safe & clean refilling of ATF reservoirs. Built-in locking manual pump adds air above fluid level to prevent aeration. 1.5m (5') clear dispensing & removable hose featuring spring protection. Levered ball valve controls flow & includes hang hook. 0-35 PSI gauge, fill hole, air-valve release double handle & hanger. Complete range of adapters available as a set or individually.



7402 15 PC. ATF FILLER ADAPTER KIT

ATE Master Filler Kit

Includes #7400 & 7402

Use with #7400 ATF Filling System. Includes all adapters listed below:

No.	Applications	-
7409	VW Passat/Tiguan	15 00
7410	Ford 1/8 NPT	
7411	BMW, Honda, Nissan	
7412	VW, Audi	
7413	VW, Audi, Porsche	·
7414	VW, Audi, Mini 10 x 1.0	
7415	Mercedes 722.9	12 m
7416	VW, Audi DSG 24 x 1.5	-
7417	VW, Audi CVT 22 x 1.5	The second se
7418	Volvo 5/16 x 24	
7419	Toyota, Lexus 18 x 1.5	A
7425	Infinite 7 speed	
7426	Universal	
7427	Mini Cooper	and the second s
7428	Nissan Juke	and the second second

7420L FORD ATF FILLER ADAPTER

For 5R55W & 5R55S Auto Trans on Ford, Lincoln, Mercury & Jaguar. Use w/ #7400 or 7073, 7075 & 7077 w/ 7078 adapter. Comparable to Ford Factory Tool #307-437.

7429 GM ATF FILLER ADAPTER For Cadillac, GMC, Hummer & Pontiac. Size 12 x 1.75mm.

7430 ATF FILLER ADAPTER

- VW/AUDI For S Tronic Transmission.

7431 ATF FILLER ADAPTER - GM For 8L45 & 8L90 Transmission on 2015+ Chevrolet, GM & Cadillac.

3403 VW/AUDI DSG FUNNEL

For DSG (6 speed) & 02J (5 Speed) transmission bottom filling. 1 liter capacity funnel w/ built-in mesh screen to prevent contamination. Screw in DSG adapter to drain port & attach hose, Gravity will do the rest. Compare to Factory Tool #VAS6262, but w/ a funnel instead of bottle.

1028 VW/AUDI VAQ PERFORMANCE DIFF. SERVICE TOOL

Screws onto the Haldex fluid bottle (G060175A2). Features open/close valve.

7670 VW/AUDI DSG WRENCH Offset 24mm x 12 pt wrench for VW/Audi oil filter trans. housing caps without removing the battery, saving time.

3402 BENZ TRANSMISSION FILL & DRAIN KIT

Services 2015+ 725 transmission (9G-Tronic). Use with CTA's ATF Filling Adapter #7415 for a full service transmission fluid flush. Compare to Factory Tools 725 589 02 90 00 & 725 589 00 90 00

7650 TRANSMISSION OIL

DRAIN & FLUSH KIT Fully drains transmission oil by air pressure. Services Benz 722.6 & 722.9, BMW 6HP & 8HP Transmission. Patent No.



1017 CHRYSLER TRANSMISSION DIPSTICK Checks fluid level on 6F24 Auto Transmission on late model Dodge Dart, Fiat 500, Jeep Cherokee, Compass & Patriot. OAL: 6.5" (16.5cm). Compare to #10323A. **1650 NISSAN TRANSMISSION SOCKET - 3 PT** 3 Point Nissan Transmission Pump Socket 1/2" Drive. Size: 8TS. OAL: 1.5" (3.8cm) **1808 SPRINTER** 2214 FORD TRANSIT FUEL TANK DIESEL FILTER **RING TOOL** WRENCH 2008+ Sprinter. 6 slot design. Slim 12 slot design. for clearance. 6-1/2" diameter. 3/8" square drive. 3" height. 1/2" sq & 7/8" hex drive. 1041 VW/AUDI FUEL 5015 VW/AUDI FUEL TANK WRENCH SENDER WRENCH VW. Audi & Services 139mm Porsche. 3 fuel gauge sending locking points. unit retainer nut on ID: 120mm, VR6 Engine, Audi 1/2" drive. A4, A6 & Porsche 996 & 986. /2" Sq Drive 5445 VAG FUEL PUMP DRIVE **BELT KIT** Secures high-pressure pump sprocket on VW, Audi & Porsche 2.7L & 3.0L TDi engines. Compare to Factory Tools T40135 3242 T10320 & T40058 Packed in blowmold case. **1089 VW/AUDI FUEL PUMP WRENCH** Extra-long w/ offset angle for access. VW: Passat (1998-2005). Audi: A4 (2002-2004 AWD), A6 (1999-2004). OAL: 15.5" (39cm) and 1/2" drive. 2821 BENZ FUEL TANK WRENCH Removes & Installs plastic fuel tank lid on Benz vehicles from 1976-2000. E-class (W124) 1984-1996, C-class (W202) 1994-2000 & 300D (W123) 1976-1985 models. **1042 BENZ** 1043 BENZ/ **FUEL TANK** BMW/VW LID WRENCH FUEL TANK LID WRENCH W164, W251 Benz W211. chassis models. 22 slot design. OD: 190mm, W203 MI 230 MI 320 MI 350 ML430, ML55 AMG, ML550, BMW E36, ID: 145mm. 1/2" drive. E46, E39 & VW. 4 slot design. OD: 145mm, ID: 116mm. 1/2" drive. **1044 TOYOTA/LEXUS** 2492 FUEL FUEL TANK TANK LID LID WRENCH WRENCH 2004+ Toyota & 2010+ Volvo Lexus. 9-slot T4 & 5, BMW F01-02, 10 & 12, Benz W204, W207 design OD: 173mm, ID: 143mm, 3/8" drive, & W212, Ford, Chevy, & Chrysler. 2491 BMW/MINI/PORSCHE FUEL TANK WRENCH MINI, BMW: E31, E34, E36, E38, E39, E46, E53, E60, E63 E64, E65, E70, E83, E85, E90, R50, R52, R53, R55, R56 & R57. Porsche '911 Carrera, 911 GT2, 911 GT3, 911 Turbo, Boxster & Cayman. OD: 137mm, ID: 114mm. 3/8" drive. Compare to Factory Tool #161020. 2493 VOLVO FUEL 2494 VOLVO FUEL **TANK WRENCH** TANK WRENCH Late model S60, S80, Services XC60, V70, V70 XC, XC70, SC70 S40 XC90 & XC90 left S80 & V50. tank unit retaining nut. 1/2" drive. Compare to Factory Tool #9995720 **7882 VOLVO FUEL TANK LID WRENCH**

Services 240 (85-98), S40 (96-04), V40 (96-04), 850 (92-97), C70 Coupe (97-02), C70 Convertible (98-05), S70 (97-00), V70 (96-00) & V70 XC (00-02).



BELT | HOLDING TOOLS



VW | AUDI TIMING

1086 VW/AUDI CAMSHAFT SETTING BAR - 1.6L & 1.9L

Use during removal & installation of timing belt & diesel injection pump. VW Engines 1V, 1Z, AAB, ACV, AHU, ALH, CS, CY, DE, MD, ME, MF, AAZ & diesel Audi.



1087 VAG CAM HOLDING PLATE - 1.9L Sets camshaft timing w/o removing cam

cover on VW/Audi 1.9SDi/Tdi Diesel Engines Codes: 1.9D Sdi: AGP, AQM, ASY & 1.9D Tdi: AGR, AHF, ASV. Compare to Factory Tool #T10098.

2871 VW/AUDI CAM LOCKING

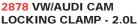
CLAMP SET - 3.0L & 3.2L Aligns & secures camshafts when setting timing on mid 2000s Audi A4 (A4 Quattro), A6 (A6 Quattro), A8 Quattro, Q7, R8, RS4, S5, S6, S8 & VW Beetle, Jetta, Rabbit & Touareg. Compare to Factory Tool #T40133.



2873 VW/AUDI CAM LOCKING CLAMP SET 2.5L, 3.2L, 4.2L & 5.2L Locks camshafts when setting valve timing on Audi 3.2L V6 4v (BKH), 4.2L V8 4v (BAR, BNS, BVJ, BYH & CAUA) 5.2L V10 4v (BXA and BSM) & VW 2.5L I5 (BGP, BGQ, BPR, BPS, CBTA & CBUA). Compare to Factory Tool #T40070.

2875 VW/AUDI CAM ALIGNMENT FIXTURES - 2.8L, 3.2L, 3.6L & 6.0L Locks camshafts in place on 2001+ VW, Audi & Porsche. Precision cut 4mm thick steel plate. Compare to Factory Tool #T10068A.





Services 2006-2009 VW/Audi 2.0L Turbo engines. Compare to Factory Tool #T10252.

2879 AUDI CAM LOCKING CLAMP SET - 4.2L

Keeps TDC timing alignment on Audi S4, A6, A8 & all-road Quattro. Compare to Factory Tool #T40046.

VW/AUDI CAMSHAFT HOLDERS

Locks camshafts relative to each other during timing belt and tensioner service or crank bolt removal. Use w/ $\#2872\ \text{TDC}$ Lock Pin Tool.





1085 AUDI CAMSHAFT HOLDING TOOL

Assembles & disassembles

pulleys on camshaft, vibration damper & oil pump. 2 sets of pins w/ a total of 4 diameters. Holding arm pin range: 2-13cm. OAL: 17" (43cm). Compare to Factory Tool #T10172.



5013 AUDI TIMING TOOL

KIT - 4.0L TFSI Services Audi A6, A7 & A8 equipped with V8 4.0L TFSI direct injection engine. Compare to Factory Tools: T40272, T40269, T40246 & T40071.



3830 VW/AUDI TIMING BELT TOOL KIT - TDI E288 Services TDI EA288 diesel engine on 2015+ VW "CVCA" & "CRUA". Includes: Crankshaft Lock (#T10490), HPFP Locking Pin (#T10492), Camshaft Counter Hold Tool (#T10172), HPFP Counter Hold Tool (#T10051), & Camshaft





1023 VAG TIMING TOOL KIT - 1.8L & 2.0L (TSI/TFSI) Needed for EA888 Generation III engines but can facilitate work on Gen I & II. Includes: 1032, 2889 & 8064.



1032 3 PC. VAG CAMSHAFT

ADJUSTING SOCKET SET - 2.0L Removal & installation of 4/3 way central valve for camshaft adjustment on 1.8 & 2.0 Gen III TFSI engines. 3/8" drive. Compare to Factory Tool T10352/1.



5440 5 PC. VAG CAMSHAFT ADJUSTING SOCKET SET

ADJUSTING SOCKET SET For removal & installation of 4/3-way central valve for camshaft adjustment on 1.8L & 2.0L (4v) generation 1, 2 & 3 TFSI engines. 3/8" square drive. Compare to Factory Tools T10352, T10352/1A, T10352/2, T10352/3 & T10352/4. Packed in blowmold case.



7910 VAG TIMING TOOL KIT - 1.8L & 2.0L (TSI / TFSI)

Services 08+ VW/Audi 1.8L & 2.0L EA888 gasoline engines. Compare to Factory Tools: T40011, T10352, T40271-1, T40271-2, T10170, T40265, T40267, T10355, T10368 & T40196.



VW | AUDI TIMING 2765 VW/AUDI TIMING BELT WRENCH SET - 1.9L & 2.0L 2870 AUDI CAMSHAFT For TDI engines. Compare to VW HOLDER KIT - 3.0L Tools #V159, T10020, 3387 Locks & holds camshafts when adjusting left & T40011. Includes: & right camshafts on A4, A6 & A8 (01 - 08)Description No. w/AVK engine. Includes holders, Lock Pin Tool, Short Wrench Socket & set of pins. Compare to Factory Tool #T40030. 2766 2767 Long Wrench 2872 VW/AUDI TDC LOCK PIN TOOL - 2.7, 2.8L & 4.2L /Short Offset For use w/ #2865, 2867 & 2869 to lock crankshaft 2768 Long Wrench at TDC. Comparable to Factory Tool #T40026 /Long Offset 2769 3 Pc. Pin Set & #T40069. 2760 VW/AUDI ADJUSTABLE 1722 VW/AUDI SETTING GAUGE - 4.2L TIMING BELT TENSIONER Sets camshaft position sensor rotor ring Adjustable handle position to apply tension directly during timing chain install on 4.2L V8 to idler roller. Pins engage offset center hub of timing belt 5v (BAS, BBD, BHF, BNK). tensioner pulley on VW/Audi 4 cyl. 1.5, Compare to Factory Tool #T40047. 1.6, 1.7, 1.8, 1.9 & 2.0L engines. OAL: 7-1/2" (19cm). **1412 VW/AUDI CRANKSHAFT TURNING** SOCKET - 2.4L, 3.2L & 4.2L Working end: 22mm sq drive & 12mm pivot pin. Drive: Dual 1/2" sq & 24mm hex. Applications 2.4L, 3.2L & 4.2L **1033 VW/AUDI CAMSHAFT** FSI engines. Compare to Factory Tool #T40058. ADAPTER SOCKET - 1.8L & 2.0L Rotates & holds intake camshaft during timing chain 1414 VW/AUDI TIMING TOOL service on VW/Audi 1.8L & 2.0L engines. KIT - 4.2L 3/8" drive. Comparable to VW Factory Tool #T40266. Includes 2872, 2879, 1722 (set **1035 AUDI CAMSHAFT ADJUSTER** of 2) & 1412. KEY - 2.0L, 3.0L, 3.2L & 4.2L Services V8 Audi S4, S6, A6, A8 & S8. Adjusts timing chain through camshaft adjuster on Audi 2005+ A6, A8, A8L, Q7, RS4, S5, S6, S8. 2775 VW TDI TIMING BELT 2770 8091 VW TDI **TOOL KIT - 1.9L** Services 1999+1.9L TDI engines w/ ALH code TIMING KIT on Golf, Jetta & Beetle. Includes: Sets & adjusts timing on Description 1999-2008 VW TDI engines. No. 2882 2766 Spanner Wrench Includes: Lock Pins, Cam 2770 Locking Pin Lock Bar, Spanner Wrench & 2766 Cam Locking Plate (V159) Crankshaft Holders. 2882 2777 VW/AUDI TIMING TOOL KIT - 1.9L & 2.0L For VAG 1.9 & 2.0L TDI PD DOHC on Audi A4, A6, VW Golf, Jetta & Touareg. Compare to Factory Tools #3387, T10020, T10098A, 1036 VW/AUDI CAMSHAFT ADJUSTER SOCKET - 9MM T10050 / 310085, T10010, 3359 / T20102 Polybit drive services camshaft adjuster T10060/A, T10115 & T40011. bolts, where clearance is critical on No. Description 2.0L Turbo BPG & BPY. Not for impact use Injection Pump 2770 Compare to Factory Tool #T40080. Locking Pin 2858 Crankshaft Holder (Black) Crankshaft Holder (Silver) 2859 2874 VW/AUDI CAM CHAIN **TENSIONER RETAINER - 1.8L,** 7809 CAMSHAFT LOCKING PLATE - VR6 2.7L & 2.8L Required for timing chain replacement on VW 12v VR6 engines Holds chain & tensioner in position during assembly found in the MK3 & MK4 Golf (GTI), Jetta, Corrado and disassembly. Comparable to Audi Factory Tool #3366. & Passat (B3 & B4). 2876 VW/AUDI V-BELT TENSIONING BOLT TOOL - 2.0L Special 50mm long bolt with washer for loosening V-Belt tightening device on 2.0L Turbo FSI engines. **1011 VW TSI CRANKSHAFT PULLEY REMOVAL TOOL** Services damper pulley on TSI/TFSI 2762 VW/AUDI EA888 engines. **CAMSHAFT DRIVE** Includes: **BELT PULLEY** Counterhold tool,

PULLER KIT

Services 5 & 6 spoke gears

on 4 & 6 cyl. TDI, V6 & V8

engines. Low profile. Compare to VW Tools #T40001, T40001-6 & T40001-7.

Tensioning pins,

Turning over tool

& Knurled nut.

PORSCHE TIMING TOOLS

3889 PORSCHE INTAKE CAMSHAFT SOCKET HOLDER - 996 TURBO Holds intake camshaft sprocket during timing service. OAL: 25cm/250mm (9.85"). Services Porsche 911

Turbo (996). Compare to Factory Tool #9653.

3890 PORSCHE EXHAUST CAMSHAFT SPROCKET HOLDER - 996 TURBO

Holds exhaust camshaft sprocket during timing service. OAL: 25cm/250mm (9.85"). Servicrs Porsche 911 Turbo (996). Porsche Factory Tool #9653/1.

3804 PORSCHE VIBRATION DAMPER COUNTER HOLDER

Counter holds crankshaft pulley on Porsche 970 & 92A. Services 4.8L V8 (2010-2018). Compare to Factory Tool #9679/1.



3887 PORSCHE ENGINE LOCK TOOL - 928 Holds the flywheel when reinstalling Automatic or Manual transmission. Compare to Factory Tool #00072191611. Services Posche 928 (1983-1995).



3891 PORSCHE CAMSHAFT TIMING ADJUSTING **DEVICE - 996 TURBO** Holds camshaft in position during valve timing adjustment. Use in

conjunction with CTA #3886. Compare to Factory Tool.

3886 PORSCHE CAM ADJUSTING BLOCKS - 996 TURBO For the proper assembly of camshaft drive pinions in timing position. Use in conjunction with #3891. Compare to Factory Tool #9661/1 (000 721 966 11).







3888 2 PC. PORSCHE **AUXILIARY CHAIN TENIONER SET** Tensions cam chains while adjusting cam timing. Services Porsche 911, 993, 964, & 996 GT3.





5021 PORSCHE CAM TIMING TOOL - 997 Services Porsche M96.03

3.6L H6 engine - 986, 987, 996 & 997: 911 Carrera S, 4, 4S, Targa, Targa 4, Targa 4S & Anniversary Edition (02-08). Boxter Base (Roadster), S, Limited Edition, S Limited Edition, & RS 60 Spyder (03-08).

3803 PORSCHE TIMING TOOL KIT - 987, 981, 997 & 991

Cavman Base & S (06-08).

Used for holding camshafts in timing position during gearwheel installation & for turning crankshaft during service. Compare to Factory Tools #9595/1, 9772, 9773 & 9775.





5017 PORSCHE CAM TIMING KIT - 986 & 996

Properly setup and service the engine timing. Services Porsche Boxster 986 (97-02) & 911/Carrera & Carrera 4 996 (99-01). Packed in blow mold case.



the engine timing, and install the piston pins. Services Porsche Boxster 986 (97-02) & 911/Carrera & Carrera 4 996 (99-01)





7089 PORSCHE PISTON KIT - 986, 987, 996 & 997

Used to install the piston pin circlip on 986, 987, 996 & 997 (1997-2012). Both tools included in #5018 kit. Includes: Description No. 5018X05 Pin Driver & Extension Tool 5018X06 Alianment Tool

5020 PORSCHE CAYENNE & PANAMERA **CAM ALIGNMENT** KIT

Services engine timing on Porsche 4.8L V8, 3.0L Supercharged V6 & 3.6L V6. Services Cayenne V6



V6 (14-18), Cayenne S Hybrid V6 (10-14), Cayenne S E-Hybrid V6 (14-18), Cayenne GTS V6 (15-2018), Cayenne S V8 (02-06, 08-14), Cayenne S Titanium Edition V8 (06), Cayenne S Transsyberia V8 (09), Cayenne GTS V8 (08-14), Cayenne GTS Porsche Design Edition 3 V8 (09), Cayenne Turbo V8 (02-06, 08-18), Cayenne Turbo S V8 (06, 08-18), Panamera S V8 (09-16), Panamera 4S V8 (09-16), Panamera GTS V8 (09-16), Panamera Turbo V8 (09-16), & Panamera Turbo S V8 (09-16).

BMW TIMING TOOLS

2885 BMW 4 & 6 CYL. CAM ALIGNMENT SET

Includes jig to align camshaft & TDC pin to align flywheel. Services M42, M44, M50, M52, M52TU, M54, M56, S50US & S52US. Compare to Factory Tools #113240 & #112300.



2890 BMW TDC PIN

Adjust flywheel. Included in #2885. Services M21, M40, M41, M42, M43, M43TU, M44, M47, M47TU, M50, M51, M52, M52TU, M54, M56, M57, M57TU, M60, M62, M62TU, M70, M73, S50B30, S50B32, S54 & S62 Engines

2886U BMW TIMING KIT-N51-N55

Sets cam, valve & VANOS timing on 2006+ 1, 3, 5, 6 series, X1, X3, X5, X6 & Z4).

No. Description 2886 N51-N54 Timing Kit (does not include 2898) 2898 N55 Camshaft Bridge Compare to Factory Tool #3028 & #114285

Tool #3028 & #114285

M60, M62 & M62TU Includes 4 blocks & 2 locking fixtures for setting camshaft timing on 530i, 540i,740i, 740iL, 840Ci, X5 & Ranger Rover. Compare to Factory Tool #112440 & Land Rover #LRT-12-223 & 303-1012.



2893 BMW TIMING KIT - N63

Services all N63 V8's including 2009+ 750i, 2011+ Alpina B7, 2010+ 550i & 2012+ 650i. Packed in blow mold case.

No. Description 2893X05 Crankshaft Holding Tool Services N63 & S63

2894 BMW TIMING KIT - M60 & M62

1990s - 2000s BMW 530i,540i, 740i, 740Li, 840Ci, X5, Z8 & Range Rover. Compare to BMW Factory Tool #116462. Packed in blow mold case.

2895 BMW TIMING KIT -M52, M54 & M56

Applications include Early to Mid 2000s 3, 5, X3,X5, Z3 & Z4 series. Compare to BMW Factory Tools #116150, 116180, 114220, 113292 & 113450. Packed in blow mold case.













2896 BMW TIMING KIT - S65 Aligns camshaft at TDC. Also holds

crankshaft at TDC when adjusting camshaft timing on BMW M3 2008-2013. Packed in blow mold case.

2897 BMW TIMING KIT - \$85

Services S85 V-10 engines. Includes: cam alignment fixtures & jigs, flywheel alignment pin, additional fixtures for valve timing & VANOS setting & VANOS timing socket. Packed in blow mold case.





7675 BMW TIMING KIT -N20/N26

Aligns camshaft timing at TDC position on N20/N26 engines. Compare to Factory Tools #83302212831, 83302212830, 83302219548 & 1197340.

5410 BMW/MINI TIMING KIT -N13 & N18

Includes: camshaft locking blocks, flywheel locking pins, timing chain tension block & upper chain tension locks. Compare to Factory Tools #117440, 119590 & 119340.

2805 BMW TIMING KIT -B38/B48

Locks crankshaft & camshafts to set timing position while servicing 1.5L & 2.0L B38/48. Compare to Factory Tools #2358122 & 2288380. Packed in blow mold case.



3870 BMW/FORD 22MM X 16 PT. SOCKET

Removes later style central valve on BMW Vanos Hubs and Ford VCTs. 22mm x 16 Points. 1/2" Square Drive. Chrome molybdenum. Services BMW B38, B48, B58, MINI Vanos, and Ford VCT modules. Compare to BMW Factory Tool #2-450-487 & Ford Factory Tool #303-1661-3.

7676 BMW OIL SEAL REPAIR KIT - N20 Repair balancer shaft, holding chain sprocket & remove & install oil pump, chain & sprocket. Includes (2) screws - PH3 M6 x 1.0, Hex drive size 10 (length: 26mm). Compare to Factory Tools #83302318117 & 83302212825.

2801 BMW FLYWHEEL HOLDER - N20/N26 Secures crankshaft w/ trans installed. Holds flywheel to release/tighten central bolts on vibration damper. Compare to Factory Tool: 83302222742.

5009 BMW COUNTER BALANCE TOOL - B38/B48

Locks crank & camshafts in timing position. Compare to Factory Tool: 2288943, 2358646

2806 BMW CRANK ALIGNMENT TOOL - B38/B48

Set crankshaft at TDC on Longitudially installed Auto Trans. Compare to Factory Tool: 2365488 2807 BMW ACTUATOR TOOL - B38/B48

Removes & installs magnetic actuator. Compare to Factory Tool #2 0360 895



BENZ | VOLVO | LAND ROVER TIMING TOOLS

5190 BENZ TIMING KIT -M133/M270/M274

Positions camshafts in TDC position slackens & tightens bolts attached to camshaft gears. Compare to Factory Tool #270 589 01 6100.

5080 BENZ TIMING KIT -M156

Services CLK63 AMG, CLS63 AMG, E63 AMG, ML63 AMG, R63 AMG, CL63 AMG, S63 AMG & C63 AMG.



7840 BENZ CAMSHAFT SOCKET -M270/M271 - T100 TORX®

Aligns camshaft pulley. Carbon steel. 1/2" Drive. Services: SLK250, C250, C230 & H.D. Truck cvl head bolts, wheel lugs & shock absorbers. Compare to Factory Tool #177589000900.

1073 BENZ/JEEP DIESEL TIMING KIT

For 2007+ Benz OM651: A, B, C, CLA, CLS, E, GLK, M, S, SLK Class, Sprinter & Jeep Compass & Dodge Caliber.

7890 3 PC. BENZ TIMING SET - M642

Attaches to camshafts to hold in position when replacing timing chain on M642 CDi. OAL: 17.5cm (6-7/8"). Compare to Factory Tool #642 589 00 31 No. Description

1097 2 Pc. Benz Timing Set Benz Chain Guide 1098

3845 2 PC BENZ CRANKBOLT SERVICE KIT - M271

Includes crankshaft pulley holder to hold vibration damper (A 271 030 00 03) while using 27mm crankbolt socket to loosen crank bolts. Kit includes: No.

Description 27mm Crank Bolt Socket Benz Crankshaft Pulley Holder

7895 BENZ/JEEP TIMING SET - M651

Locks crank & holds balance shaft in timed positions. No. Description

1068

3998

- 1105 **Benz/Jeep Crank Holder**
- 1106 Benz/Jeep Balance Shaft Holder

1095 BENZ TIMING CHAIN RIVETING TOOL SET

Splits & reconnects single & double row timing chains on Benz gas & diesel engines. Also services some Saab & BMW vehicles.

No. Description 1095X17 Mounting Guide Link Mounting Link 3 1095X19 (Duplex Chains)

3892 BENZ TIMING CHAIN

RIVETING TOOL - M276 & M278 Splits and reconnects single & double row timing chains. Use in conjunction with CTA 1095 Timing Chain **Riveting Tool Kit. Services** M276 & M278 (2012+).





7066 VOLVO/LAND ROVER CAMSHAFT TIMING KIT - T6

Designed for the T6 Engine (3.0T & 3.2T) 2007+. Compare to Volvo Factory Tools #9997257 9997261, 9997263, 9997264, 9997272, 9997271, 9997266, 9997267. Applications: Land Rover, Jaguar & Volvo S80, XC90, XC60 & XC70,

7067 VOLVO MOUNTING BRACKET TOOL

Supports engine when performing timing service. Found in #7066 Volvo Camshaft Alignment Kit. Compare to Factory Tool #9997271. Applications: Land Rover, Jaguar & Volvo S80, XC90, XC60 & XC70.



7068 VOLVO CRANKSHAFT WRENCH

Used for adjusting the camshafts when performing timing service. Found in #7066 Volvo Camshaft Alignment Kit. Compare to Factory Tool #9997257. Applications: Land Rover, Jaguar & Volvo S80, XC90, XC60 & XC70

7380 VOLVO TIMING KIT -TG-81SC

For 8-speed auto TG-81SC trans. Kit Services 2.0L - S60, S80, V60, 70, XC60, XC70 & XC80. Compare to Factory Tools #9997490, 9997493, 9997495, 9997496 & 9997497.



2863 VOLVO CAM/CRANK ALIGNMENT KIT

For alignment of cam & crankshafts & allows correct installation of camshafts w/ cam cover. Compare to Factory Tools: 9995451, 9995452, 9995453, 9995453 & 9995454.

2864 VOLVO CAM LOCKING TOOL

For alignment of cam & crankshafts on S40, S60, S70, S80, S90, V40, V50, V70, V90, XC70, XC90, 850, 960 & C30. Also enables correct installation of camshaft with cam cover.

2242 VOLVO CRANKSHAFT HOLDING TOOL

Keeps crankshaft pulley from turning when changing timing belt and/or crankshaft seal. Designed to withstand



7635 VOLVO CRANKSHAFT COUNTER HOLDER

Used to release & tighten center bolt. Services Volvo C30, C70, S40, S60, S70, S80, V40, V50, V60, V70, XC60, XC70 & XC90 & Ford Focus. Comparable to Volvo Factory Tool #999 5433

torque specs for crank bolt on

1985-1993 Volvo 240

2883 VOLVO CAM LOCKING TOOL

For 1998 & earlier 5 cyl. Volvos w/o CVVT. Holds camshaft in place during timing belt replacement. Made from 3/8" anodized aluminum plate w/ 3/16" dowel pins.





GM | CHRYSLER TIMING TOOLS

1802 2 PC. GM CAM HOLDER KIT - 2.8L & 3.6L

Services left & right side head for V6 engines

through 2006. Prevents rotation during timing

chain service.

3872 CHEVY FLYWHEEL HOLDING TOOL

Holds the flywheel in place. Mounts in place of the starter and engages the flywheel ring gear teeth. Services Cadillac ATS (2013-2014), CTS (2014), Chevy Malibu (2013-2014), Impala (2014), & Buick Regal (2011-2017)





5455 DURAMAX FLYWHEEL HOLDER

Locks flywheel in place when removing harmonic balancer on 6.6L Duramax w/ Allison automatic transmission. 36mm 12-point socket w/ 3/4" square drive. Services Chevrolet Silverado 2500, 3500, 4500 & 5500.



5460 GM BELT TENSION COMPRESSOR TOOL

Use when replacing the engine drive belt and alternator to compress the belt tensioner spring. Applications: GM 2.4L EcoTec (Hybrid) 2011-2016: Buick Regal, LaCrosse, Chevrolet Malibu, Impala & Captiva

1046 GM TIMING KIT - 1.4L ECOTEC

For 2011 & up GM 1.4L Ecotec engine. Compare to Factory Tools EN-49977-100, EN-49977-200, EN-49978, KM-952, KM-953-A, & KM-955.



5054 GM CAM PHASER LOCKING TOOL - 2.0L & 2.4L ECOTEC

A pass-through hole on each side allows a socket to to remove/install phaser bolt. Compare to Factory Tool EN-48953.



5047 GM CAMSHAFT HOLDING TOOL - 3.5L & 4.2L Position over the ends of the camshaft to prevent rotation. Services 4.2L I6 & 3.5L I5 engines. Compare to Factory Tool #T0058.



7677 3 PC. GM CAM HOLDER KIT - 2.8L & 3.6L Services the left & right side head for 2006+ V6 GM engines. Prevents rotation during timing chain service.



4161 CHEVROLET CAM LOCKING KIT - 1.6L & 1.8L Locks the camshafts in position on GM 1.6L & 1.8L engines. Also services 1.6L & 1.8L 16V Alfa Romeo and Fiat 2003-2012. Packedin blow mold case. 5005 CHRYSLER CAMSHAFT PHASER LOCKING TOOL SET - 3.0, 3.2 & 3.6L

Holds camshaft phaser while loosening and tightening Oil Control Valves during service procedures on 3.6L Pentastar engine. Services: 2011+ Chrysler, Dodge & Jeep models. Compare to Factory Tools: 10202 & 10200A.

5006 CHRYSLER CAM PHASER & TIMING CHAIN LOCKING SET -

3.0, 3.2 & 3.6L Services 2011+ Chrysler, Dodge & Jeep models. Compare to Factory Tools: 10200A & 10200-A. NOTE: 5006X02 (10200-1) & 5006X03 (10200-3) are used on left bank and 5006X01 (10200-2) is used on right bank (closest to firewall).



5000 CHRYSLER CAM PHASER & TIMING CHAIN LOCKING/ HOLDING SET - 3.0, 3.2 & 3.6L Includes 2 camshaft phaser holders and 3 timing chain holders. Servicess:

2011+ Chrysler, Dodge & Jeep. Compare to Factory Tools: 10202, 10200A & 10369A. No. Description 5005 Camshaft Phaser Locking Set 5006 Camshaft Phaser & Timing Set

5040 TIMING CHAIN WEDGE - CHRYSLER 4.7L V8

Locks timing chains against hydraulic tensioners to prevent tensioner ratcheting & piston extension during service procedures. Services Chrysler/Dodge/Jeep - 4.7L PowerTech V8: 1999-2006 Jeep Grand Cherokee 4.7L V8, 2000 Jeep Commander 4.7L V8, 2000-2006 Dodge Durango 4.7L V8, 2002-2006 Dodge Ram Truck 4.7L V8.

1018 CHRYSLER TIMING BELT TENSION TOOL

Tensions timing belts on early Chryslers w/ 2.2L & 2.5L engines. Special 7-point working end.



FORD | LINCOLN | MAZDA TIMING

2221 13 PC FORD/MAZDA TIMING KIT - 1.4, 1.5, 1.6,

2.0, 2.3, 2.5, & 3.0L Services Ford, Mazda & Lincoln from mid-90's through today. Includes #1025, #1026, #1090, #1804, #1806, #2223, #2880, & #2884.



5063 17 PC. FORD/MAZDA TIMING KIT - 1.4, 1.5, 1.6, 2.0,

2.3, 2.5, 3.0L & 3.5L Services Ford, Mazda & Lincoln from mid-90's through today. Includes #1025, #1026, #1090, #1804, #1806, #223, #2822, #2880, #2884, & #5062



2743 FORD ECOBOOST ENGINE SERVICE KIT

Kit includes timing and seal service tools for services on the 1.6L Ecoboost engine. Includes #1806 - Crankshaft Vibration Dampener Alignment Tool, #1810 - Fuel Line Disconnect Tool, #2822 - Cam Locking Plate & #5062 -Elverbeel Holder

Flywheel Holder.



5068 FORD TIMING TOOL SET - 1.6L

Includes #1090 VCT Alignment Tool, #2880X03 T.D.C. Crank Timing Pin & #1806 Crankshaft Vibration Dampener Alignment Tool. Services: Escape, Fiesta, Fusion & Transit Connect. Compare to Factory Tools: 303-748, 303-1097 & 30-1550.



Includes #2880X04 T.D.C. Crank Timing Pin, #1026L Camshaft Alignment Tool, & #1804 Crankshaft Positioning Tool. Services: Edge, Escape, Explorer, Focus, Fusion, Taurus, XF, Evoque, MKC, MKT & MKZ. Compare to Factory Tools #303-507, 303-1521 & 303-1565.

5062 FORD/MAZDA TIMING

KIT - 1.4, 1.5, 1.6, 2.0, 2.3,

2.5, 3.0L & 3.5L - UPDATE

Services: Escape, Fiesta, Fusion & Transit





ALIGNMENT TOOL Services 2011-2014 Fiesta, 2013-2014 Escape, Fusion & Transit. Can be used with CTA #2880. Comparable to Ford Tool #303-1097





1804 FORD CRANKSHAFT POSITIONING TOOL Services alignment of Crank Sensor on 2010+ 2.0L & 2.3L Ford EcoBoost 4 cylinder engines. Compare to Ford Factory Tool #303-1521.

1026L FORD CAMSHAFT ALIGNMENT TOOL

For 2010+ Ford 2.0L engines. Special milled thickness & includes crank timing pin. Comparable to Ford Factory Tool #303-1565.

2223 3 PC FORD/MAZDA TIMING WEDGE SET

Use while performing timing service on Sigma platform engines, 1.4L & 1.6L Duratec 16V engines 2000+.Applications include Ford Fiesta, Focus, Puma, C-MAX, Fusion (Mondeo), Mazda 2 & more. Compare to Ford Factory Tool #303-1556.

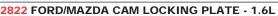


2880 FORD/MAZDA CAM TIMING SET - 1.4L, 1.5L, 1.6L & 2.0L

To lock & position camshaft, crankshaft & injection pump sprocket. Services HWDA, HWDB, & HXDA engines.

2884 FORD/MAZDA CAM

ALIGNMENT TOOL Services Ford/Mazda 2.0L & 2.3L twin cam turbo engines, 1.8L Duratec-HE (MI4), 1.8L Duratec-SCi (MI4) & 2.0L Duratec-HE (MI4). Compare to Ford Factory Tool #303-1061.



For rear camshafts on Ecoboost when VCT phasers have been removed. Services Focus, Fiesta, Fusion, Escape, C-Max & Transit Connect 2010-2017. Compare to Factory Tool #303-1552

5043 FORD CRANKSHAFT DAMPER HOLDER TOOL - 2.5L, 2.3L & 2.0L Services: Fusion, Transit, Milan, MKZ, Escape, Ranger, Mariner & Hybrid models. Compare to



5050 FORD CRANKSHAFT POSITIONING TOOL

Services: 93-04 Ford 4.2L 2 valve, 4.6L 4-valve, 5.4L V8, & 6.8L V10 engines.

5051 FORD CRANKSHAFT VIBRATION DAMPENER ALIGNMENT TOOL

Services: 93-04 4.2L 2 valve, 4.6L 4-valve, 5.4L V & 6.8L V10 engines installing timing chains. No. Description

 No.
 Description

 5050
 Crankshaft Positioning Tool

 7640X01
 Camshaft Sprocket Locking Tool

7997 FORD TIMING KIT - 4.0L SOHC V6

Factory Tool #303-1416.

Services: 97-02 Ranger, Explorer & Mercury Mountaineer. Compare to Factory Tools: 303-564, 303-573, 303-576, 303-577, 303-578, 303-571, 303-565, 303-575.



3800 FORD/LINCOLN CAMSHAFT TIMING TOOL SET - 3.5L Services: Ford 2018-2019 Expedition

EcoBoost, 2017-2019 F-150 EcoBoost, 2017-2019 GT, & 2018-2019 Lincoln Navigator Ecoboost.

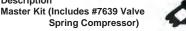
7641 FORD/MAZDA CAMSHAFT TIMING TOOL SET

Services: Ford Edge, Explorer, F150, Flex, Fusion, Mustang, Police Interceptor & Taurus, Lincoln MKS, MKT, MKZ & Navigator & Mazda CX9. Compare to Ford Factory Tools #303-1248 & 303-1530.

7640 FORD CAMSHAFT LOCKING TOOL KIT

One tool locks camshaft & other locks timing chain on Ford 4.6L, 5.4L & 6.8L 3V engines. Comparable to Ford

Factory Tools #567614 & 567617 No. Description 7640U Master Kit (Includes





FAN CLUTCH | ALTERNATOR | WATER PUMP | SENSOR SOCKETS

FAN CLUTCH WRENCHES

Use to remove & install fan clutch assemblies when replacing water pumps or doing other engine services. Use two wrenches together, one for holding & the other for turning. 1/2" drive built into most wrenches.

No.	Size	Applications
A868	40mm	Ford F-Series, E-Series
A870	36 & 58mm (2 Pc.)	2.8, 2.9, 3.0, 4.0 & 4.9 Ford
A872L	36 x 48mm	Ford, Dodge, GM, Jeep
A872M	2 Pc. USA Set	Includes #A872L & #7647
7647	Holding Tool	Ford, Dodge, GM, Jeep
A878	32mm	BMW, Audi, VW
A879	41mm	GM, Daewoo, 1.6L
A881	40mm Holding Tool	Mercedes
A883	36mm	Mercedes
1059	2 Pc. Benz Set	Includes #A881 & #A883
A884	65mm	Mercedes
A886L	32mm & Holding	BMW 323i, 325i, 328i, 330i,
	Tool	Audi A6 & VW
	A868	
		A870
	A872L	
-		7647
		7647
		C
		A881
	A879	
	1.0	A883
0.01	2	
-	A886L	
-	AUDUL	A884
		A878
		1010

3884 BMW ALTERNATOR BELT TENSIONER RELEASE TOOL

Services serpentine belt on B36, B38, B46 & B48 engines. Compare to Factory Tool 2365291. Applications: 2014+ B36/B38 (3cyl) & B46/B48 (4cyl).

8088 BOSCH ALTERNATOR WRENCH

2-part splined wrench required for removal & replacement of free-wheel drive pulleys on Bosch Alternators on VW, Audi, BMW, Benz, Porsche, Renault & Ford. 10mm x 12 point end locks alternator & 33-spline cylinder shaft inserts in pulley locking bolt. 1/2" drive.

1072 BENZ ALTERNATOR WRENCH

Services 1998+ Benz, including 606 (210), 648 (211, 164), 642 (211, 164) & E300 (1996-1999). Splined sleeve O.D. 19.4mm. 1/2" drive.

8089 ALTERNATOR PULLEY SOCKET

For free-wheel pulleys w/ Bosch Alternators. 2-part design w/ 33 spline end & hex. Use w/ long 12-point XZN or Torx wrenches. Comparable to Factory Tools #9995760 & #602-589-00-10-00.



8080 ALTERNATOR PULLEY & POWER STEERING PUMP PULLER

Removes pressed-on 1 or 2 groove pulleys w/o damage. Fits large & small pulleys on older domestic & import passenger cars. Drop-forged jaws, solid block body & fine thread screw.

8084 ALTERNATOR PULLEY & POWER STEERING PUMP REMOVER & INSTALLER KIT

For press-on type belt driven accessory pulleys on pumps w/ 3/8"-16 threaded shafts. Interchangeable components f or most domestic makes, including GM Quad 4, GM 3.1L & Ford 4.6L engines. Impact guality.

8083 22 PC. ALTERNATOR SERVICE KIT

To remove & install press-on-type beltdrive Bosch & Denso Alternator Pulleys on VW/Audi, Benz, BMW, Ford, Honda, Toyota Porsche & more. Includes: Torx, Triple-Square & Hex socket bits in std & short lengths, splined & hex reaction nuts & adapters & 1/2" drive bit adapter.



8069 FORD WATER PUMP

PULLEY TOOL - 3.0L Removes & installs water pump pulley on 3.0L DOHC engines, including Escape, Fusion, MKZ, Mariner, Milan & Sable. Includes: Forcing screw, pulley removal plate, 2 hex head cap screws, & forcing screw. Compare to Factory Tools: 303-S455, 303-009, & 303-457.



2750 WATER PUMP SOCKET - GM

Removes & replaces water pumps on 1993+ Cadillac 4.6L V8 Northstar & 1995-1999 Oldsmobile 4.0L V8. Use with 1/2" drive tools or breaker bar.

2757 WATER PUMP SPROCKET

HOLDER - GM ECOTEC Holds timing chain & gear when removing or installing waterpump, preventing loss of timing or engine damage. Anodized aluminum body.

2755 VW/AUDI WATER PUMP WRENCH Locks pulley on waterpump & loosens stubborn bolts on VW Polo, Golf, Passat & Audi 80/A4. Includes 1/2" drive on handle to allow extension. OAL: 10" (25cm).

1020 DURAMAX WATER SENSOR

WRENCH - 12 POINT For replacing the fuel filter or servicing water sensor w/o damaging parts on 2001-2011 6.6L Duramax diesel engines.

1021 CUMMINS/DURAMAX WATER SENSOR WRENCH - 6 POINT For replacing the fuel filter or servicing

water sensor w/o damaging parts on Cummins & 2012+ 6.6L Duramax.

1022 DURAMAX WATER SENSOR WRENCH - 6 POINT NOTCH

For replacing the fuel filter or servicing aftermarket water sensor w/o damaging parts on 2001-2011 6.6L Duramax diesel engines.

2060 VACUUM SWITCH/OXYGEN SENSOR SOCKET

Wide slotted socket services 7/8" (22mm) hex vacuum switches & oxygen sensors. 3/8" square & 7/8" hex drive.

2062 OXYGEN SENSOR SOCKET - NARROW SLOT

7/8" (22mm) socket w/ narrow slot for extra strength. 3/8" square & 1" hex drive.

2064 OXYGEN SENSOR SOCKET

- THIN-WALL Services 7/8" (22mm) hex vacuum switches & oxygen sensors. Slotted w/ 3/8" square & 7/8" hex drive.

2066 OXYGEN SENSOR SOCKET - THICK WALL

Allows extra torque to remove stubborn sensors. 7/8" (22mm) hex opening. 1/2" square & 1" hex drive.

2065 OFFSET OXYGEN SENSOR WRENCH - EXTENDED

Extended crow's foot design allows access to oxygen sensors in exhaust manifolds. Full slot accommodates connectors on heated oxygen sensors. 7/8" (22mm) hex w/ 3/8" square drive. 82mm long x 30mm high.





ENGINE SERVICE



22RE, 1995-2004 4 cyl. 2.4 2RZ, 2.7 3RZ, Lexus 1990+ 3.0 L6, 3.0, 3.3 V6, 4.0, 4.3 & 4.7 V8.

ENGINE SERVICE

2112 VALVE SPRING COMPRESSOR KIT

Replaces valve springs & valve stem oil seals w/o the need to remove the cylinder head. Applications include: BMW, VW, Audi, Hyundai, Toyota & Ford. Includes: lever bar, adapters, notched pulling tool, hook pulling tool, 2 connectors & extension





Tool bolts to head while lever pivots from base to compress spring. Removal & installation of spring retaining keepers made through openings on both sides of compression tube.

Use w/ cylinder head still on or removed.

2235 VALVE SPRING

COMPRESSOR KIT

7637 CHRYSLER ROCKER ARM REMOVER & INSTALLER - 3.7L & 4.7L

Services 1999-2013 Jeep, Dodge & Chrysler w/ 3.7L & 4.7L engines including DR, DS, HB, HG, KA, KJ, KK, ND, WK & XK systems. 3/8" drive

7638 CHRYSLER VALVE SPRING

COMPRESSOR - 3.7L & 4.7L Services: Dodge Durango, Dakota, Aspen, Jeep Grand Cherokee & Commander. Services DR, HB, KA, KJ, KK & ND systems. 3/8" drive.

1092 FORD VALVE SPRING COMPRESSOR - 4.6L

Compresses valve springs w/o having to remove head. Forged construction w/ 3/8" square drive & built-in jaws Services 1991+ Ford 4.6L, 2-valve, V8 engines Comparable to Factory Tool #303-567.

2823 FORD VALVE SPRING

COMPRESSOR - 4.0L & 4.6L Services Ford 4.0L SOHC V6 engines and some 4.6L V8's including Explorer, Mountaineer, Crown Victoria, Grand Marquis & Marauder, Detachable end enables access in tight areas. Extra wedge required for some applications. Compare to Ford Factory Tool #T95T-6565-A

7639 FORD VALVE SPRING

COMPRESSOR - 4.6L, 5.4L & 6.8L Allows quicker, easier service for camshaft, valve seal, valve spring or retainer on Ford vehicles w/ 4.6L 5.4L & 6.8L 3V engines. Included in #7640U Kit (page 12).





2228 VALVE SPRING COMPRESSOR

Direct action compressor lever for better access. Includes 2 valve spring adapters, fitting retainers up to 1" (25mm) & 1-3/16" (30mm). Jaw range: 1-3/8" to 5-5/8" (35mm - 142mm), throat clearance: 5-7/8" (150mm)

2231 OVERHEAD VALVE SPRING COMPRESSOR

Factory Tool: 303-473.

Removes valve spring keepers & springs w/o removing cylinder head. Adjusts to fit springs on most cars. Sliding "T" handle for close clearances.

2239 THIN-PROFILE OVERHEAD

VALVE SPRING COMPRESSOR Offset jaws grip valve spring in parallel compression. No need to remove head. Extra long jaws for high performance engines. Hex head center screw & sliding "T" handle.



long reverse piston & return spring w/o removing center shaft & clutch assembly from transmission housing. Services GM, Ford, Toyota & more. 7646 VOLVO DIFFERENTIAL SEALING NUT WRENCH Services Volvo 850, 940, 940SE, 960, S60, S70, S80, V70, V70XC, XC70 & XC90. Comparable to Volvo Factory Tool #9995371 2205 VALVE STEM SEAL PLIERS Hardened steel tips for easy seal remova OAL: 10" (25cm). **1060 VALVE STEM PLIERS W/ LONG REACH JAW** Removes valve stem seals from overhead camshaft engines. Long reach jaws (3-1/4" / 8cm) access recessed valves on 4 valve per cyl. motors. Inside of jaws serrated for improved gripping. Heavy-duty steel construction. OAL: 11" (21cm). A198 LEVER-TYPE VALVE SPRING COMPRESSOR Removes springs & valve guide seals w/o removing cylinder head. Removes rocker & fastening tool to stud w/ nut, then use an air-hold fitting & compressed air to hold valves up. 2211 OVERHEAD VALVE KEEPER TOOL Removes & replaces valve keepers on gas & diesel overhead valve engines, inclduing motorcycle, marine & aircraft engines. Spring-loaded w/ built-in magnet to hold keepers.

6500 AUTOMATIC TRANSMISSION CLUTCH

SPRING COMPRESSOR

Remove & install snap-ring on

2207 VALVE TOOL SET

Removes and installs valve keepers on Overhead Valve Engines w/ valve stems from 4.5 to 7.5mm and 5/16" to 3/8". Magnet in tool holds keepers. Updated smaller size for Toyotas & Chrysler late model World Engines.



2210 HYDRAULIC VALVE TAPPET REMOVER

Removes lifters that are not baked in or stuck w/o removing manifold. Heat-treated teeth hook under groove. OAL: 13" (33.5cm).



2218 SMALL ENGINE VALVE TAPPET ADJUSTING TOOL KIT

Services most motorcycles, ATVs, & ATCs Includes (3) 12-point offset wrenches: 8, 9 & 10mm; and (3) knurled knob tools: 3mm & 4mm square and slotted. Applications: Honda, Suzuki and all ATVs & motorcycles w/ 4 cyl. engines & screw type adjusters, including Yamaha SR185/250, XT/TT250, XS400 & ST185.



9780 2 PC VALVE LAPPING TOOL SET

Features vacuum cup & hardwood handles. Two working ends on each tool for maximum coverage. Includes: 9781

No. Description Large - 1-1/8" x 1-3/8" Cups 9781 9782 Small - 5/8" x 13/16" Cups

9782

2110 AIR HOLD FITTING SET

For fast overhead valve repairs w/o removing cylinder head. Fits 14 & 18mm spark plug holes. Accepts 1/4" air hose coupling.



OIL PUMP PRIMERS

Primes the lubricating system of new & rebuilt engines, sending oil to internal moving parts before first start. Use with 3/8" or 1/2" reversible drill.

000	
No.	Application
2101	GM
2102	Ford - 5/16" Hex D
2103	Ford - 1/4" Hex Dr



ENGINE SERVICE



SEAL INSTALLERS | INJECTOR SERVICE



2220 3 PC. INJECTION WRENCH SET Removes injector lines on diesel engines. 12 Pt Crows Foot. For automotive, truck **5069 21MM INJECTION WRENCH** Removes injector lines on cummins diesel engines. 12 Pt Crows Foot. For automotive, truck & industrial applications. 7815 2 PC. CUMMINS INJECTION WRENCH SET Removes injector lines on diesel engines. 12 Pt Crows Foot. For automotive, truck 7398 DETROIT DIESEL INJECTION LINE SOCKET Removes & installs injector feed line. 19mm hex w/ crow foot for clearance. Offset 3/8" drive for easy service of NE 1809 5 PC. FLEX SOCKET SET Flexes to grip direct fuel line. Great for BMW N54/N55/N63 & other Euro apps. Individual assembled units available: Size 15mm 17mm **3871 FORD FUEL INJECTOR** Replaces Teflon seals on GM 2.0L & 3.6L w/ Hitachi fuel injectors (10-17) & 2.0L, 2.5L, 5.3L & 6.2L engines w/ Bosch, Continental & Delphi fuel injectors (12-17), Subaru 2.0L & 2.4L turbo boxer engines (14-19). Compare to Factory Tool: GM EN-49245, EN-51105 & Subaru 18683AA000. 3873 FORD FUEL INJECTOR SLEEVE

SLEEVE CUP TOOL - 6.4L Removes & installs fuel injector sleeve cup w/o removing heads. Services 2008-2010 Ford 6.4L Powerstroke Diesel on F-250, services 2008-2010 Maxxforce 7.

SEAL INSTALLERS | INJECTOR SERVICE



3 hose assemblies.

No.

3472

2213

PRESSURE & SYSTEM TESTERS | FUEL INJECTION

3425 FUEL INJECTION PRESSURE TESTER - NON BOSCH & GM TBI

Test Chrysler, Ford, GM (non-TBI), Japanese makes, Bosch AFC, MPC, Digijet/Digifant (non-CIS), plus others using Bendix-type fuel injeciton or Schrader-type valve, including small Schrader valve found on Fords. 3.5" gauge w/ dual calibration (5-145 PSI & 25-1,000 kPa), hose assembly, & brass adapters.





3440 FORD FUEL INJECTION TESTER Multi-port/TBI -3.5" gauge dual calibrated (5-145 PSI & 25-1,000 kPa).

3 hose assemblies.

3430 GM FUEL INJECTION TESTER Multi-port. 3.5" gauge w/ dual calibration (5-145 PSI/ 25-1,000 kPa). Hose w/ quick disconnect.

3448 VOLVO FUEL RAIL TEST KIT

For Schrader-type fittings. 3.5" gauge (5-145 PSI & 25-1000 kPa), 10" hose w/ quick-coupler end. 90° small Schrader adapter & Volvo 8mm Schrader adapter.



3360 FUEL INJECTION CLEANING CANISTER Use w/ CTA Fuel Injection sets & adapters.

Fill canister w/ claning fluid & attached to gauge head & adapters to enter fuel system & injectors. Use with shop air. Includes 3.5" gauge w/ dual calibration (5-145 PSI / 25-1,000 kPa) and 5' hose assembly w/ 1/8" NPT hose end to adapt to different fittings.

3370 FUEL INJECTION CLEANING

SET Services injectors on most gas engines. Includes disconnect tools, hose clamps, tube nuts & app chart.



3300 FUEL INJECTION PRESSURE TESTER



5171 AIR SUSPENSION PRESSURE TESTER

Displays air suspension pressure during service Detects leaks and irregularities. Dual PSI & 100XkPa Gauge. Hose length: 20" (51cm). 8mm x M1.0 working end services many makes and models, including Benz W220 S-Class & W211 E-Class.



BOSCH PFI

3405 ELECTRONIC FUEL INJECTION TEST LIGHT

Test light services Bosch and Oldsmobile.

2004 COMPRESSION TESTER - FLEX HOSE

15" flex hose. Side release valve for multiple readings w/o removing tester. Includes 14 & 18mm spark plug fittings. 2.5" (64mm) gauge w/ dual calibration (0-300 PSI / 0-21kg/cm²).



Locate air leaks in components by plugging into output side of turbo and plugging intake inlet. Air is applied through end of adapter to show presence of leaks within

the system. Features pressure gauge, shut off valve & pressure regulator. Includes 6 pairs of stepped adapters size 12-90mm. Can also be used on cooling system hoses. Packed in blow mold case

7397 HD TURBO SYSTEM LEAKAGE TEST KIT

Features a pressure gauge, shut off valve and pressure regulator. Comes with 3 pairs of stepped adapters to fit Heavy Duty size hoses. This setup can also be used on cooling system hoses. Includes adapters, sizes: 105mm / 110mm, 115mm / 120mm & 125mm / 130mm.



Test compression from lawn mowers to trucks. Includes 8" (20cm) flex hose w/ 14 & 18mm threaded end, 10, 12 & 14mm long adapters, straight extension, offset & straight adapters w/ tapered cones & gauge head w/ pressure release valve & threaded end. Gauge head w/ dual calibration (0-300 PSI / 0-21kg/cm²). No. Description

No. Description 2012X10 10mm Adapter

2012X12 12mm Adapter

2006 COMPRESSION TESTER FLEX HOSE W/ QUICK DISCONNECT

15" flex hose allows access to all cylinders. Side release valve permits multiple readings without removing tester Includes brass quick disconnect coupler and 14 & 18mm spark plug fittings. Gauge is 2-1/2" (64mm) diameter w/ dual calibration (0-300 PSI / 0-21kg/cm²).

2002 OFFSET COMPRESSION TESTER

Allows for quick & easy seating in all spark plug holes. 2-1/2" (64mm) diamteter gauge w/ dual calibration (0-300 PSI / 0-21kg/cm²).



2011 FORD TRITON COMPRESSION TESTER ADAPTER 12mm & 16mm threaded male ends fit spark plug ports on Ford Triton engines.

8.5" flex hose. Works with #2004, 2006 & 2012 testers.

2001 AUTOMATIC TRANSMISSION & ENGINE OIL PRESSURE TESTER

Services most cars & trucks. Includes 2-1/2" (65mm) diameter w/ dual calibration (0-300 PSI / 0-21kg/cm²). 6' hose plus SAE & Metric adapters.

2013 FUEL PUMP & VACUUM PRESSURE TESTER

Checks for leaky, sticky, or burnt valves, incorrect timing, accurate fuel pump vacuum, pressure & gas line leakage. Gauge calibrated 0-30 Hg for engine vacuum readings & 0-15 PSI (0.1 - 1.0kg/cm²) for fuel pump pressure readings. Includes rubber hose & tapered fitting.



Measures ability of engine cylinder to hold compressed air using shop air. Supplements a compression tester. Detects bad valves, rings, cylinder walls & blown head gaskets. Includes precision regulator w/ M14 & M18 adapter, 26" hose assembly & dual gauges to monitor input air-line pressure.

2800 DIESEL COMPRESSION TEST KIT

2.5" gauge w/ dual-calibration (0-1,000 PIS & 0-70kg/cm2). Side-release valve for multiple readings. 13" flex hose w/ swivel end quick coupler. Includes adapters for GM, Ford/Navistar, Int Harvester Glow Plugs, VW, Volvo, Audi, Dodge, Benz & Cummins 5.9L 24mm x 20, & GM 10mm x 10 Glow Plugs. See website for thirty additional adapters.









DIESEL SERVICE

7808 INJECTOR PULLER KIT

Removes stuck injectors w/o removing electrical part, reducing work time. Services Denso, Siemens, Bosch & Delphi common rail or piezo injectors 1999+. Includes connectors (M12 and M14) incase original coupling can't be removed. Remove injector by rotating w/ handle or w/ axial extraction. Kit includes: (1) slide hammer

shaft & 1.5 kg (3.3 lbs) slide hammer, (1) articulator w/ foam handle, (1) M12 connector, (1) M14 connector, (2) spacers & (1) threaded extractor.

7806 INJECTOR SEAL EXTRACTOR KIT

Removes stuck diesel injector seals. 1 Kg (2.2 lbs) slide hammer removes difficult seals. Slide hammer designed w/ integrated hexagonal socket to screw extractor into seal. Includes: (2) conical removers w/ double thread entry that services passenger & light-duty utility vans & trucks. Quick & easy removal w/o adjustments or risk of

dropping parts into cylinder. Packed in blow mold case.



7810 INJECTOR SEAT & HOLE CLEANING SET

Cleans injector seat and hole prior to installing new injector, a crucial step in the installation process. Includes: (2) metal brushes (Ø 20mm & 25mm) for injector hole cleaning, (2) front brushes for injector seat cleaning, (1) front brush extension, (2) seal plugs to close injector hole while cleaning, (1) seal plug holder to place & remove plug & (1) sanding kit w/ paper and paper support.



Removes glow plugs, even when compartment is not easily accessible, including narrow engine bays & engines w/ glow plugs on firewall side. Enables removal of broken glow plugs on top of cylinder head w/o damage. Includes (1) electrode puller, (1) electrode

reinforced drill w/ (2) guides, (2) specially centered mills w/ one mill support preventing damage to head, (1) tap & (1) slide hammer extractor to pull out broken glow plugs, (3) refreshing taps sizes: M8, M10x100 & M10x125 w/ hex drive. Packed in blow mold case.

7802 GLOW PLUG TIP PULLER KIT

Removes broken glow plug tips stuck in cylinder head. Tap, drill bit & extractor holders fitted to body of original plug & slide in for proper centering. Self-centering industrial taps w/

"stop-block" reduce risk of damage to cylinder head. Kit services limited clearances, for firewall sided glow plugs. Includes:

(4) easily identifiable guides & punch for flared tips, (1) punch,

- (1) foam grip slide hammer, (2) drill supports, (2) tap supports,
- (2) puller supports & (1) magnetic flex puller.

7730 GLOW PLUG THREAD REPAIR KIT - M8, M9, M10X100, M10X125

Repairs Glow Plug threads quickly & permanently. Designed for limited clearance & tight access. Includes 2 Cylinder Head Reamers (9mm & 11mm), 4 Taps, 4 Installers, and 4 each Thread Repair Inserts, sizes M8 x 100 (short & long), M9, M10 x 100, M10 x 125. Reamers & Taps are self-guided.No need for glue or thread seal. Ream! Tap! Replace! No. Description

 No.
 Description

 7731
 M8 Short Inserts (10/pack)

 7732
 M8 Long Inserts (10/pack)

 7733
 M9 Inserts (10/pack)

 7734
 M10 X 100 Inserts (10/pack)

 7735
 M10 X 125 Inserts (10/pack)







SPARK PLUGS | IGNITION SERVICE



IGNITION | ELECTRICAL

7990 4 PC. IGNITION COIL PULLER KIT

Services many VW/Audi coil configurations. T-shaped handles for better leverage. Compare to Factory Tools: T10094A, T10095A, T10166 & T40039 Description No.

Direct Injection

7991

7992

7993

7994



7390 VW/AUDI IGNITION COIL PULLER

Removes coils without damage. Compare to Factory Tool #T10530. Services VW/Audi 2013+ models with the 1.8T & 2.0T MQB Platform engines



3012 REMOTE CONTROL STARTER SWITCH

Controls any engine w/ solenoid starter switch when making adjustments & repairs. 3' (91cm) leads, w/ hooded clamps.

3023 H.D. LOW VOLT CIRCUIT TESTER

For 6 & 12 volt systems. Heavy duty ground clip & insulator, 60" (152m) rubber wire w/ spring supported strain relief & extra thick Lexan body.

3024 LOW VOLT CIRCUIT TESTER

Tests for shorts, grounds, open circuits, broken wires & bad connections in 6 & 12 volt systems. Features 42" (107cm) long wire, impact resistant body & sharp probe.



3022 HIGH & LOW VOLTAGE CIRCUIT TESTER

Tests high voltage in spark plugs, plug wires & distributor caps. Test 6 & 12 volt systems for shorts, grounds & open circuits w/ power on. 42" (107cm) wire, impact resistant body & sharp probe.



3026 CONTINUITY TESTER Tests all circuits with POWER OFF. Ideal for testing fuses,

grounds, shorts, contacts, diodes, & all circuit components. Uses one AA battery (not included). Features 42" (107cm) wire, impact resistant body & sharp probe.

3031 COMPUTER SAFE AUTO LOGIC PROBE

High impedance tester protects computer circuitry, drawing less than 7 milliamps. Dual color LED. Services 6, 12 & 24 volt systems. Insulated probe, 72" H.D. wire, 18 gauge dual leads w/ battery clips, high-impact plastic body & spring-strain relief.

3032 12V & 42V CIRCUIT TESTER

Checks high volt diesel injector circuits on Ford 6.0L, 6.4L & more. Safe for low current circuits as tester only. Draws 3 milliamps at 12V. Features 2 bright LEDs, crystal clear handle for 360° visibility, 10' heavy-duty cable w/ hooded alligator clip and high-impact body with spring-strain relief.



2830 12/24/48V AUDIBLE CIRCUIT TESTER

Digital display for accurate voltage value and audible tone when current is detected LED illuminates when grounded. Stainless steel test probe.

3028 TEST LEADS Two 36" (91cm) jumper leads of 16 gauge stranded wire in heavy insulation for all-purpose applications.



3002 COMPUTER MEMORY SAVER Saves memory of on-board vehicle computer when

battery is disconnected. Plugs into cigarette lighter. Use w/ 9V alkaline battery (not included).



5059 DIGITAL CIRCUIT TESTER

Checks voltage values on 6, 12 & 48V systems. Range: 4V - 60V. Small testing current < 10mA. Coil cord stretches 12'. Digital display reads accurate voltage value. LCD screen displays power (Red) & ground (Green). Includes: Piercing probe w/ banana socket, Insulated cable piercing probe w/ banana socket, Test probe w/ 4mm banana socket & Alligator clip

7662 92 PC. MASTER LINE KIT

Comprehensive testing kit for cars, trucks, tractors, ATVs, Motorcycles, boats & more. Effortlessly analyze voltage, continuity, impedance and current.Stainless steel probe tips & polypropylene coating.1000V & 30 Amps plus CE certificated w/ best heat insulation on market. Includes (2) 5K Ω variable resister potentiometers (2), alligator clips (2), acicular probes (4), LED stroboscope (2), SRS Connector (2), 1 to 2 connector (2), 1 to 1 ext cable (4), probe (2), terminals w/ banana sockets (72).

5078 6 PC. SUPER THIN PROBE SET Easily access back of connector between insulator & weather seal. 0.7mm thin w/ straight, 45° & 90° angles. 2mm female end connects to digital multimeter without need for other adapters.

9812 26 PC. TERMINAL TOOL SET Most extensive terminal tool set on market. High

quality steel won't damage terminals. For both import and domestic vehicles and trucks, plus special tools for coolant sensors, wiring harnesses and terminal blocks on most vehicles



Nº.

2246 7 PC. DEUTSCH **TERMINAL TOOL SET**

Includes most current Deutsch terminal tool removers. Packaged in pouch for organized storage. Full circle sizes: 4.6mm, 4.0mm, 2.9mm & 1.8mm. Semi-circle sizes: 5.6mm, 4.1mm & 2.9mm.

3060 FUSE & BULB PLIERS

For hard to reach bulbs & fuses, including small instrument cluster bulbs, xenon, halogen, & filament bulbs. Better than screwdrivers or fingers. Plastic body w/ cushioned inserts to protect bulbs

1012 MINI BULB PLIERS

Securely & safely grips all types of bulbs. Angled to fit in tight areas. Rubber coated gripping area for secure & safe use. Tongs withstand heat up to 212° F (100° C).

1034 VW/AUDI CONNECTOR REMOVAL TOOL Removes VW/Audi push & pull connectors, on MAF/MAF

Sensors, coil packs, headlights/foglights & level sensors. T-handle design w/ built-in hang-hole.

1070 VOLVO ECU REMOVAL TOOL

Removes ECU from body mount on. Made from spring steel w/ special grooves Comparable to Volvo Factory Tool # 9995722






SPARK PLUG SERVICE | FEELER GAUGES



BATTERY | BRAKE





7032, 7039, 7040,

Description Standard Kit

Does not include 7040

& 7041

7041, & 7043.

No. 7300

AMMA

28

BRAKE | WHEEL

1465 DISC BRAKE PAD SPREADER

Compresses inner pad & resetting caliper position

1462 REAR DISC BRAKE PISTON WIND BACK TOOL KIT Relines rear disc brake calipers w/ screw-type parking brake mechanisms. 15 adapters fit most cars w/ 4-wheel discs. Includes right & left-hand helix bolts.



1458 3-PIN BRAKE PISTON

C

1455 DISC BRAKE

PISTON CUBE

Relines rear disc

brakes. 5 drive pin

configurations. Use

1457 2-PIN BRAKE PISTON WIND BACK ADAPTER

Rotates pistons back into caliper. 3/8" drive. Compare to Factory Tool: 346309 & 346301.

WIND BACK ADAPTER For late model VW, Audi & BMW Electromechanical Parking Brakes (EPB). Compare to Factory Tool: 83302320299.

1437 VW/AUDI BRAKE RELEASE TOOL Special bends allows separation of brake servo push rod from the brake pedal. Fits most 2008+ VW/Audi.

7394 18 PC. EURO BRAKE CALIPER SOCKET SET Comprehensive kif includes newest & most common sizes:



magnetic ABS sensors & sealed wheel bearings.

1488 HONDA/ACURA BRAKE DRUM & ROTOR TOOL

No. 3 Phillips bit w/ 5/16" hex shank assembled to 3/8" square drive bit holder for high-torque applications such as Honda Brake Rotors.

1435 DISC BRAKE GAUGE

For accurate measurement of disc brake thickness. 0-60mm range. Hold reading when removing gauge over lip of rotor. Doubles as a tire tread depth gauge.

1430 MANUAL BRAKE GAUGE SET

For accurate measurement of remaining brake lining between the pad & rotor. 8 color-coded sizes: Red/Danger: 2 & 3mm, Yellow/Warning: 4, 5 & 6mm, Green/Good: 8, 10 & 12mm. All steel construction.



1416

1417

1418

A117

118

1410 BRAKE SPRING COMPRESSOR

Removes & replaces brake shoes hold-down springs. OAL: 6" (15cm).

BRAKE ADJUSTERS Adjusts clearance between brake drum & brake shoe. Fits through slot in backing plate & turns star wheel. Tools vary by angle and width. Slot Sizes No. 1416 5/8" Flat x 5/8" Flat 1417 5/8" Flat x 5/8" Beveled 1/2" Flat x 1/2" Flat 1418 7/16" Flat x 7/16" Beveled A117 3/8" Flat x 3/8" Beveled A118

A115 BRAKE SPRING PLIER

Removes & installs shoe return springs on most drum brakes.

1459 DRUM BRAKE SPRING PLIERS

Offset head w/ special curved ends grips washer for removal & re-installation of small return springs. Spring loaded adjusts to wide range of diameters. Open design allows clear view of washer.

5077 BRAKE CALIPER FILE

Extra slim design removes brake dust & rust from caliper. Flat file end for scraping crude residue surfaces. 10mm wide file.

BRAKE CYLINDER HONES

1110

No.	Туре	Length	Range	Grit
1110	Standard	22mm	19-64mm	Medium
1120	Small	22mm	13-57mm	Medium
1130	Disc Brake	19mm	19-64mm	Medium
~				5

REPLACEMENT STONES FOR HONES

1120

		. Fits most br		
No.	Qty	Length	Grit	-
1115	3	22mm	Medium	-
1117	3	19mm	Fine	
1125	2	22mm	Medium	-
1135	3	19mm	Fine	
		B FOR RO		
Reduce	s brake noi:	se caused by	spiral grooves	on brakir

ILEUUCES I	JIAKE HUISE	causeu b	y spiral grooves on braking	
surface. Ic	deal for new	/ or re-turn	ed rotors and flywheels.	
No.	Grit	No.	Grit	
1170	Coarse	1174	Fine	
1172	Medium			

4815 2 PC. WHEEL STUD CLEANING BRUSH SET

For quickly cleaning debris and rust from wheel studs when changing tires. Two sizes for different diameter studs. Removable cap for using male brush end. No. or

Diameter	Colo
7/16"	Red
9/16"	Blue

4800

4810



BRAKE | WHEEL

2 PC. WHEEL HANGER SETS


Threads into wheel hub for vehicles w/ lug bolts instead of wheel studs. Allows easier alignment & installation of wheel onto hub. Install or remove using a screwdriver or any bar. Metal Construction. OAL: 6" (15cm).



NEW 7076 8 Pc Euro Set - Includes 1/ea #8871, 8872, 8874, & 8876

1138 2 PC. BRAKE CALIPER HANGERS

Holds brake calipers out of the way while working on brakes. Also hangs other automotive parts & tools. Sturdier than zip ties or wires. Reduces damage to calipers & other parts. 1/4" thick steel for strength and durability. OAL: 7-3/4" (20cm).



THIN-WALL IMPACT FLIP SOCKETS

For servicing recessed wheel nuts. 1/2" drive in center allows socket to "flip" from one size to another OAL: 3" (76mm). Half metric sizes

required for damaged chrome capped lug nuts, distorted from poor service, overtorquing, or improve lowerage

or imprope	er leverage.	
No.	Description	
A162	3/4" x 13/16"	
A164	19mm x 21mm	
A166**	3/4" x 13/16"	
A168**	19mm x 21mm	

 4217
 22mm x 24mm

 4221
 18.5mm x 19.5mm

 4222
 22mm x 22.5mm

 1778
 7/8" x 15/16"

 1799
 21mm x 21.5mm

 ** Extra Thin-Wall

1463 5 PC. HALF METRIC

FLIP SOCKET SET		
No.	Description	
1799	21mm x 21.5mm	
4221	18.5mm x 19.5mm	
4222	22mm x 22.5mm	
A168**	19mm x 21mm	
1463X12	1/2" Drive Extension	




1190 4 PC. FLIP SOCKET SET No. Description 1778 7/8" x 15/16" A162 3/4" x 13/16" A164 19mm x 21mm 1463X12 1/2" Drive Extension



4218 MERCEDES THIN-WALL IMPACT SOCKET

17mm x 6-point "Flower Design" for 2009+ Benz lug bolts. 85mm long w/ protective plastic sleeve to prevent scratching of wheels. 1/2" drive. Comparable to Benz Factory Tool #0009905407



THIN-WALL IMPACT SOCKETS

Chrome Moly color-coded socket w/ anodized finish. Protective plastic sleeve prevents scratching of wheels & lug nuts. Removable internal magnetic insert. 1/2" drive.

meman	nagnetic moert.	1/2 unve.	
No.	Description	No.	Descri
A173	13/16"	A177	17mm
A174	7/8"	A178	19mm
A175	1"	A179	21mm
A176	1-1/16"	A180	22mm

ea	\sim		ſ
e	()		
ription	-	-	CI ON
			-
	-		

.



5072 LAMBORGHINI LUG NUT REMOVER - T80 TORX

Removes Lamborghini Lugs on 1999+ models. 1/2" Drive. Compare to Factory Tool: 900000385.



BRAKE | WHEEL



the locknuts on many	1083
vehicles. All 1/2" drive,	1724
(1724 - 3/4" drive).	3828
	4135
	4140

4150

4155

4160

Toyota Sequoia, Tundra & 4Runner (*3/4" Drive) Dodge 292AA (11.5") Rear Hub (#2029500030) Ford F150 & Bronco w/ Dana 44 outer lock nut Toyota 4WD w/ lockout hubs Ford, GM, & Dodge 1/2 ton w/ manual hubs Ford & GM Heavy-Duty 3/4 & 1 ton 4WD Ford w/ manual hubs, Dana 44 front axle, & Dodge w/ Dana auto hubs

28 front axle, & GM HD 3/4 & 1 ton Ford F-Series Super Duty w/ 10-1/2" rear axle GM/Chevy 2 & 4WD w/ 10-1/2 - 11-1/2" ring gears Isuzu, Honda & Jeep J20 pick-ups w/ Dana 60 Ford F-Series Dana 80 rear axle Chevy & GMC 5,200 & 7,200 lb axles (*3/4" Drive) Dodge RAM 1500-4500. Compare to Factory Tool: 8954A

	& Dodge W/ Dana auto hubs			
1724	1083	4135	4140	4150
4155	4160	4165	4166	4168
4170	4175	4177	5045	3828 NEW

4166

4168

4170

4175

4177

5045

WHEEL | SUSPENSION

8650M WHEEL BEARING & HUB R & R MASTER KIT



Comprehensive master kit for rear wheel hub & bearing on German vehicles & front wheel hub & bearing on USA, Asian & German vehicles. Includes:

No.	Description
8650	Wheel Hub Kit - Standard
8672	45mm BMW Adapter
8675	4 Pc. Large Bearing Kit

4028 TOYOTA WHEEL BEARING LOCK RING PLIERS

Special angles & tips engage ears for easy removal & replacement of pressed-in locking rings.

4300 FRONT WHEEL HUB PULLER

Separates FWD hub/steering knuckle from drive axle on vehicles w/ independent front suspension. 3/4" hex drive center screw w/ jam nut. Use w/ slide hammer. 5/8" - 18 thread.



4305 LARGE HUB PULLER

Widened hole footprint to accommodate larger 5 x 120mm lug patterns. Internally machined yoke to fit over larger flanges. 75mm recessed opening & 90mm (7-1/2") long bolt for more applications, including most BMW's. 5/8" - 18 thread.

4320 UNIVERSAL HUB PULLER

Removes wheel hubs mounted on tapered axles & press-fit rear drum brakes. Adjustable legs extend up to 8" (20cm) diameter bolt circle. Hub clearance 5" high & legs 6" long.



4245 CV JOINT PULLER ADAPTER

Pulls CV joints w/ hidden retaining rings w/o damaging roller bearing inside the joint. Use w/ #4310 Axle Puller. 5/8" - 18 threaded hole, 1-7/8" (48mm) wide opening.

1040 CV JOINT PULLER ADAPTER - WIDE

63mm (2-1/2") wide opening allows proper fitment on larger applications, including Ford F150 4WD & others. 5/8" - 18 threaded hole works w/ #4310 Puller plus other standard pulling tools.



4240 CV JOINT BOOT CLAMP SET Set of free-end clamps for banding CV Joint Boots. Use with #4230 Banding Tool. Includes two 10" (25cm) & two 19" (48cm) clamps for any CV Joint application.

4230 CV JOINT BOOT CLAMPING TOOL

Installs free-end clamps like the #4240 - CV Joint Boot Clamp Set - or pre-formed clamps on CV Joint Boots. Operate w/ 1/2" hex drive or T-handle.

5056 DRIVE SHAFT PULLER KIT

For pulling drive shafts into hubs. Includes adapters: M16 x 1.5 (Subaru), M20 x 1.5 (VW/Audi/Porsche), M22 x 1.5 (BMW E30), M24 x 1.5 (BMW E36 & Benz W203), M27 x 1.5 (BMW E32/E34/E38/E39 /E53) and M30 x 1.5 (BMW E32/E36/E34).



4210 CV JOINT BOOT CLAMP PLIERS

Install Oetiker-type clamps used on GM CV joint boots. Built-in 1/2" square drives in each arm for use w/ torque wrench & breaker bar. OAL: 11-1/2" (29cm).

4040 GM TORSION BAR

Holds torsion bar while making adjustments. Services: 1988 - 2010 GMC, Chevrolet 1/2 ton, 3/4 ton & 1 ton pickups, S-10 Blazer, S-15 Jimmy, 4WD pickups w/ 4.3L V6 engine & 1991-2001 Oldsmobile Bravada.

4045 GM TORSION BAR

- LARGE

Holds torsion bar while making adjustments. Services 2011 & up HD C/K trucks.

4017 2 PC. AXLE POPPER KIT

Separates half-shafts from transaxle. Shim tool fills gaps on some applications. Both 14" (36cm) w/ 2" (5.1cm) opening. Machine forged.



A446 VOLVO STRUT NUT SOCKET SET

Removes & installs top shock retaining nut on S40, S60, S70, S80 & S90. Includes holding socket & double-D axle center socket. Double-D: 8mm "flat-to-flat".

A445 GM10 STRUT TOOL

Replace strut cartridge w/o jacking car or compressing spring on 1988+ Grand Prix, Buick Regal, Cutlass Supreme & 1990+ Chevrolet Lumina. Use with 1/2" drive tools.



A444 VW/AUDI STRUT NUT SOCKET

For FWD VW & Audi w/ top shock-retaining nut recessed inside strut tower. Center bore holds strut shaft to keep from turning. Use w/ 7/8" (22mm) socket

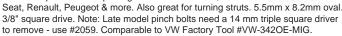
1080 BENZ STRUT NUT SOCKET

Removes & installs top shock retaining nut on W203. 2-pin design w/ 22mm hex body.



4005 VW/AUDI STRUT NUT SOCKET

Oval shaped bit for suspension strut housing nuts on newer VW/Audi. After removing pinchbolt this tool will spread wheel bearing carrier clamp. Turn 90° & leave in place while replacing strut. Also fits BMW,

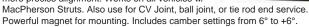


A430 SHOCK ABSORBER SOCKET

"Double-D" socket holds shock piston stem while deep socket is used to remove nut. ID: .33" x .25" x .3" deep. 3/8" drive OAL: 31.75mm. OD: 13.8mm at "Double-D" end.

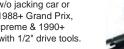
4400 STRUT ALIGNMENT LEVEL

Restores vehicle camber setting after strut repair or installation. Allows vehicle use before making a more precise alignment. Works on all vehicles w/











SUSPENSION



7466 15 PC. SHOCK & STRUT TOOL KIT For removing and installing shocks & struts. Ratchet & socket are thin enough to clear camber plate & deep to reach nut. Use w/ ½" drive sliding T-bar for better torque. Includes: No.Description 3039X01No.Description 3039X0116mm Socket 3039X02No.3039X0217mm Socket 3039X04309m Socket 3039X05Description 3039X063039X0521mm Socket 3039X063039X11 21mm Socket 3039X06Bescription 3039X123039X0622mm Socket 3039X073039X12 4 mm Socket 3039X14Siding Bar 3039X143039X09H6 Extension3039X15 4 B Extension	
8692 BMW BUSHING REMOVER & INSTALLER Remove & install rear axle carrier ball joint w/ carrier in place on BMW E38, E39, E52, E53, E60, E61, E63, E64, E65, E66. Packed in blow mold case.	
 8690 BENZ BUSHING REMOVER & INSTALLER Remove & replace metallic bushings on Most 1984+ Benz rear axles. Pressure piece provides correct position of bushing & cut-out in cap allows sighting of bushing position. Packed in blow mold case. 2059 VW/AUDI SUSPENSION SYSTEM SOCKET 14mm x 12-point XZN socket w/ tamper-proof head services many VW, Audi & Porsche axle bolts, differential bolts 	
& transmission drain plugs.1/2" drive.	
5450 BALL JOINT SEPARATOR Separates lower control arm ball joint from steering knuckle on 2007-2013 Ford, Lincoln & Mercury models.	
7395 BALL JOINT HAMMER NUT Use for breaking free steering knuckle & suspension joints using an impact hammer. For preventing damage to threads or boot. Sizes: M12 x 1.25, M12 x 1.5, M14 x 1.5 & M16 x 1.5.	
 1082 BENZ BALL JOINT SOCKET 4 LUG M-Class (W163/W164) 3/4" drive. OD: 63mm & ID: 50mm. 1732 BENZ/BMW BALL JOINT SOCKET 41mm x 12 Point for lower ball joint on Benz and BMW. 1084 BENZ BALL JOINT SOCKET 41mm x 12 Point for lower ball joint on Benz and BMW. 1031 AUDI BALL JOINT SOCKET 2009+ A4, 2008+ A5, 2012+ A6, 2010+ A7 & 2009+ A4, 2008+ A5, 2012+ A6, 2010+ A7 & 2009+ Q5. Turns ball joint after releasing pinch bolt. 27mm hex w/ 18mm diameter hole. 1/2" drive. 	2

SUSPENSION | STEERING | CLIMATE

CHRYSLER BALL JOINT SOCKETS

Remove & install screw-in type ball joints. 3/4" drive. No. Size Application 4006 1-59/64" Mid-size & rear-wheel 2-9/64" Light trucks & vans 4007

4020 PITMAN ARM PULLER Pointed tip center screw & 3/4" hex head.

Opening: 1-5/16" (33mm). Depth: 2-1/2 (64mm).

5044 MACK TRUCK KING PIN SOCKET

Designed to fit the slotted adjusting screw on tapered king pins found on most Mack front axles (12,000lbs, 16,000lbs, 18,000lbs & 20,000lbs). Designed to reduce camming or walking action caused by other methods. 1/2" square drive.



4013 BALL JOINT SEPARATOR

Separates ball joint from spindle support arms found on many front wheel drive vehicles.Adjusts up to 2" for different size ball joints. Compare to VW Factory Tool #3287.

4019 VOLVO BALL JOINT INSTALLER & REMOVER KIT

For lower control arm ball joint. Includes 4 slide hammer puller adapters: M12 x 1.75, M14 x 1.5, M14 x 2.0 & 5/8" x 18. Services: 2001-2009 S60, 1999-2006 S80, 2001-2007 V70, 2003-2007 XC70 & 2003-2014 XC90.

4004 BALL JOINT SERVICE KIT

Contains press, 3 receiver tubes, installation, removal adapters, plus 4WD adapters to service 1967+ 1/2 & 3/4 ton vehicles w/ Dana 44 front axles. Also services U-joints & heavy-duty truck brake anchor pins.

A415 BALL JOINT SEPARATOR

Separates ball joints from steering knuckle. 1" (25cm) opening. OAL: 12" (30cm).

A410 TIE ROD SEPARATOR

Separates tie rod ends from steering

knuckles, idler arm & Pitman arms, peventing damage. OAL: 16" (40cm).

4340 FORD DRIVE-LINE IMPACT SOCKET Services U-Joints on 1980+ Mustang, Crown Vic, Taurus,

Explorer, Ranger, F150 & Mercury. Chrome Vanadium,1/2" drive w/ 12-point x 12mm swivel head.

A412 TIE ROD END REMOVER

Swivel tipped forcing screw aligns to tie rod stud to prevent damage. Heavy-duty forged body. Services imports & many FWD vehicles, including SUV's w/ rack & pinion steering.

4011 TIE ROD REMOVER & BALL JOINT SEPARATOR

Pulls tie rod ends w/o hammering or prying. 2-1/2" (64mm) spread & 2-1/4" (57mm) reach. Services tie rods, gears, pulleys, and ball joints.

4012 INNER TIE ROD TOOL KIT

R&I on inner tie rods w/o removing rack. 20" (51cm) socket w/ 7 crows-foot inserts. 1/2" drive. Insert sizes: 1-3/16", 1-1/4",

JUUUUU 1-5/16", 1-7/16", 14mm, 17mm & 33.6mm.

4014 INNER TIE ROD TOOL

Removes inner tie rods w/o removing outer tie rods. Will service tie rods w/ flats & smooth tie rods. Slide tool over end & tighten collar to allow access w/ a 3/8" drive extension.



A150 STEERING PIVOT PIN TOOL

Removes Pivot Pins found on tilt & telescopic steering columns. Works on GM, Ford & Chryslers w/ Saginaw steering columns.

1504 STEERING WHEEL LOCK PLATE REMOVER/INSTALLER TOOL Adapter flips to fit both 9/16" - 18 & 14mm

threads to service tilt-wheel and telescoping columns. 5" (127mm) deep narrow yoke.

4008 STEERING KNUCKLE SPREADER

For removal & fitting of shock absorbers w/o damaging aluminum or cast iron knuckle. Tool adjusts for centered or non-centered slot. Services: Audi. BMW. Volkswagen, Ford, Seat, Renault, Peugeot and many Japanese vehicles.



1063 TOYOTA STEERING RACK TOOL

Removes & installs cylinder end stopper on 2004-2009 Lexus RX330 & RX350, plus 2004-2007 Toyota Highlander. Allows steering rack to remain in vehicle w/o using screwdriver or hammer, preventing damage. 3/8" drive.

1500 STEERING WHEEL & LOCK PLATE SERVICE KIT

Services most steering wheels, including telescopic tilt columns. Includes: 4 sets of cap screws, 2 yokes, Metric & SAE lock plate adapters & washers. A must for removing/installing steering wheel lock plate for directional signal switch replacement or other steering column repairs.



1515 H.D. STEERING WHEEL PULLER KIT

Removes steering wheel for replacement or repair directional signal switch, horn contacts, etc. Will not damage steering wheel or column. Includes: 5 sets of side bolts: 5/16"-18, 5/16"-24, 3/8"-16, 1/4"-28 & 8mm-1.25. Yoke & center screw w/ removable pointed adapter.

1512 STEERING WHEEL PULLER KIT

3 sets of side bolts: 5/16"-18, 5/16"-24 & 3/8"-16 plus yoke & center bolt w/ flat adapter.



1520 STEERING WHEEL PULLER LEGS

Use w/ any steering wheel puller, when steering wheels do not have tapped holes. OAL: 5" (127mm). Applications include: Cadillac, Chevy/GMC, Buick, Oldsmobile, Pontiac, Jeep Cherokee & Ford Pick ups & Explorer.

1076 VOLVO HEATER BLOWER MOTOR TOOL

Removes & installs climate control blower motor on Volvo 2011-2016 S60, 2007-2016 S60L, 2007-2016 S80, 2008-2016 S80L, 2015-2016 V60, 2008-2016 V60 Cross Country, 2008-2010 V70, 2008-2016 XC60 & 2008-2016 XC70. Also services Land Rover 2008-2015 LR2 & 2011-2016 Range Rover Evoque.



















BODY | INTERIOR



to BMW factory tool #83300495830

35

PULLERS

GEAR PULLERS

Forged from alloy, heat-treated steel, with fine-threaded center screws for extra pulling power. Jaws are adjustable and/or reversible to broaden applications.

2-JAW ADJUSTABLE/REVERSIBLE				
No.	Spread	Reach	Screw Length	Capacity
8000*	4"	3-1/2"	5"	2 Tons
8010 *	7"	5-1/2"	7"	5 Tons
2-JAW I	REVERSIB	LE		
No.	Spread	Reach	Screw Length	Capacity
8005*	6"	3-1/2"	7"	5 Tons
8015*	9"	5-1/2"	9"	7 Tons
2-JAW	ADJUSTAI	BLE		
No.	Spread	Reach	Screw Length	Capacity
8020	10"	9"	9"	7 Tons
8025	12"	11"	13"	13 Tons
8030	15"	15"	13"	13 Tons
3-JAW	ADJUSTAI	BLE/REVE	RSIBLE	
No.	Spread	Reach	Screw Length	Capacity
8035*	4"	3-1/2"	5"	2 Tons
8045*	8"	5-1/2"	7"	5 Tons
3-JAW I	REVERSIB	LE		
No.	Spread	Reach	Screw Length	Capacity
8040*	7"	3-1/2"	7"	5 Tons
8050*	10"	5-1/2"	9"	7 Tons
3-JAW ADJUSTABLE/REVERSIBLE				
No.	Spread	Reach	Screw Length	Capacity
8055	11"	9"	9"	7 Tons
8057	14"	11"	13"	13 Tons
8059	17"	15"	13"	13 Tons
*			<i>((</i>) (D D A	

* Packed in clamshell. Add "K" suffix for Bulk Pack. All others packed in box.



8035-8045

8040-8050

8055-8057-8059

8097 LARGE GEAR & PULLEY PULLER Remove parts w/ tapped holes with 8-1/4" (21cm) yoke and 11-5/8" (30cm) long forcing screw. Puller spreads from 2" to 7 3/4" (5 to 20cm).





8490 THIN-JAW PULLER SET

For use in tight spaces. Includes 3 pairs

8"(200mm) & 10" (250mm) w/ hardened

of different length arms: 4" (100mm),

thin-jaw attachments.

Pull parts w/ two tapped holes, including gears, fan pulleys, balancers & cam gears. Cross-arm is 1" square and 5" long, with 3/8" - 16 side bolts.



8494 THIN-JAW BEARING REMOVER For use in tight spaces. 3.5" (9cm) long hardened jaws. Adjusting width from 1.2" - 3.5" (3cm - 9cm).





8099 PUSH PULLER

For use w/ bearing splitters when removing & installing gears, bearings, shafts, pulleys & other press-fit parts. Capacity: 10 Tons Spread: 2-1/8 to 7-1/4" Screw Size: 3/4 - 16 x 12 Reach: 8-1/4"

BEARING SEPARATORS

Remove generator gears, bearings, bearing cones & similar parts where ordinary puller jaws will not reach. Knife-like edges minimize damage. No. Range 8060 Up to 2-1/4" (57mm) Up to 4-1/4" (108mm) 8065 Up to 6" (150mm) 8150 Up to 8" (200mm)





8492 INTERNAL BEARING **REMOVER SET**

8155

Removes captured bearings, pilot bearings, bushings, etc. Includes Puller, 11" (29cm) slide hammer, 5 expanding adapters & 3 attachments: M6 x 1.0P. M8 x 1.25P. M10 x 1.5P. Working range is 8-34mm diameter.



8070L PILOT BEARING PULLER - SCREW TYPE

Removes fly wheel pilot bearings &		
bushings ι	up to 7-1/2" (19cm long).	
Better control for precision pulling		
in tight are	as. Replacement Jaws:	
No.	Description	
8070X06	1/2 to 1-1/2" (13-38mm I.D.)	
8070X07	3/8 to 1-3/8" (9.5-35mm I.D.)	



8075 PILOT BEARING PULLER - W/ SLIDE HAMMER For inside pulling jobs, jaws will remove flywheel pilot & other bearings. Range: 1/2" to 1-1/2" (13-38mm). OAL: 17.75" (45cm).

8077 PILOT BEARING PULLER - W/ SLIDE HAMMER For inside pulling jobs, jaws will remove flywheel pilot & other bearings. Range: 1/2" to 1-1/2" (13-38mm). OAL: 20.5" (52.1cm).



8092 SLIDE HAMMER PULLER Remove bearings, gears, bushings & more. 5 lb. hammer & 3-Jaw assembly.



8090 SLIDE HAMMER PULLER KIT

Remove bearings, gears, bushings, seals, grease retainers, etc. Includes 4 iaw assemblies for internal & external & 2/3 jaw pulling.



3 jaw range: 1-1/2 to 4-1/2" (38-114mm) outside, 1-5/16 to 4-3/4" (33-121mm) inside. 2 jaw range: 1 to 4-1/2" (25-114mm) outside, 1-1/4 to 3-3/8" (32-86mm) inside.

A490 8-WAY SLIDE HAMMER PULLER SET

Service rear axle, bearings, oil seals & press-fit parts. Includes reversible jaws for internal/external work, 3 jaws, 5 lb. slide hammer, rear axle pulling plate, screw, hook, dent puller adapter,

cone & other adapters. 5/8" - 18 thread.

1550 FLANGE-TYPE PULLER SET Two yoke sizes & 4 sets of side screws for all types of pulling jobs. Use for gears, harmonic balancers, pulleys, steering wheels & more! Also includes 2 center screws & 2 swivel tips.





CLUTCH | AIR | TIRE

CLUTCH ALIGNMENT TOOLS - CARS & LIGHT TRUCKS

Precision tool for accurate alignment of clutch disc & pilot bearing. Special grade injection molded plastic tool is an exact replica of transmission input shafts.

No.	Dia. x Spline	No.	Dia. x Spline	No.	Dia. x Spline
6200	1" x 24	6242	1" x 23	6277	5/16" x 23
6202	13/16" x 18	6244	1-1/16" x 10	6278	15/16" x 22
620 4	1" x 23	6246	7/8" x 20	6279	1" x 23
6206	1" x 14	6248	1-1/16" x 10	6281	1-1/32" x 24
6208	15/16" x 22	6250	1-1/8" x 10	6282	1-3/8" x 10
6210	13/16" x 24	6252	1" x 14	6284	1-1/16" x 20
6212	1-1/8" x 21	6254	1-1/8" x 26	6285	1-1/8" x 21
6214	15/16" x 21	6256	1-1/4" x 10	6286	15/16" x 21
6216	13/16" x 19	6258	1-3/8" x 10	6287	15/16" x 24
6218	7/8" x 20	6262	13/16" x 21	6288	1" x 24
6220	13/16" x 18	6264	1" x 24	6289	1" x 14
6222	1" x 24	6268	1" x 23	6290	1" x 23
6224	13/16" x 19	6269	13/16" x 24	6291	1-1/4" x 10
6228	7/8" x 21	6270	7/8" x 10	6292	1-3/16" x 14
6230	3/4" x 23	6271	15/16" x 10	6293	3/4" x 19
6232	7/8" x 21	6272	1" x 21	6294	1-1/8" x 10
6234	7/8" x 20	6274	3/4" x 18	6295 NE	🕦 15/16" x 23
6236	7/8" x 20	6275	7/8" x 28	6298	1-3/8" x 10
6238	1" x 24	6276	1-13/64" x 28		
6240	13/16" x 18			-	
		A DESCRIPTION OF TAXABLE PARTY.	And a second sec		

CLUTCH ALIGNMENT TOOLS - TRUCKS

CLUIC	ALIGNWENT TOOL	3 - IRC	JUKS
No.	Dia. x Spline x Pilot Dia.	No.	Dia. x Spline x Pilot Dia.
6300	1-1/2" x 10 x .980"	6314	1-3/4" x 10 x 1.18" - Long
6302	1-1/2" x 10 x .750"	6315	2" x 10 x 1.18"
6304	1-1/2" x 10 x .980" - Short	6317	2" x 10 x 1.18" - Long
6305	1-3/4" x 10 x 1.18"	_	
6310	1-3/4" x 10 x .980"		
6312	1-3/4" x 10 x .980" - AEX	No.	

8809 BMW FLYWHEEL LOCKING TOOL Locks flywheel while transmission is removed for service on BMW M47TU, M54, M57T2, M57TU, N40, N42, N43, N54, N45T, N46, N46T, N51, N52, N53, N54, N62, N73, S85 & W17 engines. Compare to BMW Factory Tool #119260.

9592 NISSAN DRIVE PLATE/FLYWHEEL

BOLT SOCKET - E20 TORX Low-profile for bolts on Nissan QR25's w/ automatic transmissions. 1/2" drive.



3757 MITSUBISHI/DODGE FLYWHEEL

BOLT SOCKET - 10-POINT 12mm for clutch pressure plate bolts on Mitsubishi Eclipse 3000 & Dodge Stratus clutch assemblies. 3/8" drive.



3759 BMW FLYWHEEL MOUNT BOLT WRENCH - T60 TORX 140mm long for clearance on dual mass flywheel mount bolts, off-center to access point, especially from wear. Services E34 or E39 V8 4.0 & 4.4L w/ standard transmission & manual transmission, including: 1993-1995 530i w/ dual mass flywheel & 1993-2003 540i w/ dual mass flywheel, Ford Edge & Mazda CX-9 Rear Bearing . Assembly mounting bolts. 1/2" drive.

1925 4-WAY TIRE VALVE REPAIR TOOL Repairs & conditions inside & outside valve threads. Also removes & installs valve cores.



1936 EXTRA-LONG 14" DUAL FOOT AIR CHUCK For hard-to-reach valves, straight-on chuck w/ 30 degree reverse angle. 1/4" female NPT and 5/8" hex. Maximum Pressure 150 lbs.

1933 DUAL FOOT TIRE GAUGE

For use on dual wheels & other hard-to-reach valves. Four-sided nylon indicator bar, dual calibrated 20-120 PSI (150-800 kPa).

OAL: 6" (15cm).

1935 H.D. DUAL FOOT TIRE GAUGE

Extra-long gauge reaches inside & outside wheels. Two-sided nylon indicator bar, dual calibrated 10-150 PSI & 100 -1,000. w/ hang up ring. OAL: 11" (28cm).



1929 DUAL FOOT AIR CHUCK EXTENSION

Direct air line chuck for hard-to-reach valves on trucks, buses & tractors. 1/4" female NPT. OAL: 6" (15cm).



1930 STRAIGHT LOCK-ON AIR CHUCK

Locks onto valve while inflating tire. Closed-flow design. 1/4" female NPT & 3/4" hex. Not Threaded. 150 PSI Rating.

1931 BALL FOOT AIR CHUCK

Direct air line chuck. 1/4" female NPT & 3/4" hex.



4380 SPARE TIRE TOOL KIT

Removes & installs spare tires mounted under vehicle quickly & safely, w/o damage to pulley systems. Set of 8 color-coded tools, each w/ unique working end to engage the pulley of many makes and models. Also includes special offset hand-crank plus color-coded wall rack for storage.

offset ha	nd-crank plus color-coded w	all rack for storage.
No.	Type/Color	Application
4351	Pin Head/Yellow	Japanese Pick-ups
4352	Hex Head/Red	1998 – 2001 Dodge Full size Pick-ups
4353	Flat Head/Purple	GM S-10, Blazer, Jimmy
4354	12mm Square/Orange	Expedition, Explorer
4355	Slotted Square/Green	Dodge Durango
4356	Standard Square/Violet	Ford
4359	3/8" Square/White	Ford F & E Series
4360	Hook/Light Green	Chevy
4357	Hand Crank	A STATE AND A STATE AND A STATE
4358	Tool Rack	
10		
4351	4352 4353 4	354
1.1		
4355	4356 4359 43	60
		• • • • • • • • • • •
		11111111
		"Telener.
-		
	-	4357

TUBING | PLIERS

9170 MULTI-GROOVE TUBE BENDER

Bends 3/16, 1/4, 5/16 & 3/8" (4.8, 6.4, 7.9 & 9.5mm) O.D. tubing w/o kinking or collapsing. OAL: 8" (20cm).



9172 PLIERS-TYPE TUBE BENDER Bends 3/16, 1/4, 5/16 & 3/8" (4.8, 6.4,

7.9 & 9.5mm) O.D. tubing w/o kinking or collapsing.Includes 2 roller adapters. OAL: 10" / 25cm.



A978 TUBE BENDER - SMALL

Bends copper, brass, brake lines, Bundy welding tube, etc. up to 1/4" (6.4mm) O.D., 360°. OAL: 5" (12.5cm).



2631 TAILPIPE CUTTER

Cuts pipes from 3/4" to 3" (19-76mm) O.D. Carbide cutting wheels w/ spacers for superior tracking.

TAILPIPE EXPANDERS

For flaring	g & expanding tailpipes.
No.	Range
2622	1-1/2 to 2-1/2" (38-64mr
2624	2-1/8 to 3-1/2" (54-89mr



9212 SAE IN-LINE FLARING TOOL KIT

Aligns adapters, cone & tube to make double flares Low-profile allows use on vehicle. Less risk of breaking adapters. Same results as hydraulic or vise-type tools at a fraction of the cost.



9200 DOUBLE FLARING TOOL SET - SAE

Double flares soft steel tubing up to .04" (1mm) wall thickness. Single flares soft copper, aluminum & brass tubing. Sizes: 3/16, 1/4, 5/16, 3/8 & 1/2".

A850 3 PC. FLARE NUT WRENCH SET

Service fuel, vacuum, hydraulic & refrigeration lines. Offset hex-head will not round soft flare nuts. Includes sizes: 3/8 x 7/16", 1/2 x 9/16" & 5/8 x 11/16".

A842 INTERNAL/EXTERNAL SNAP RING PLIER SET

Plier & 4 tip assemblies: 45°, 90° & 2 straight. Range: 3/8 - 2" (10-50mm).



4031M H.D. LOCK RING TOOL - MASTER KIT

Safest, strongest tool for lock ring service. Hold single handle then adjust screw mechanism to control forged jaws to remove & install lock rings securely & quickly. Services CV shaft, wheel hub, axle shaft, cam shaft, etc. Includes 12 pairs of tips sizes: 2.5mm, 3mm, 3.5mm, 3.8mm (straight, 45° & 90° angles). OAL: 12" (30cm).

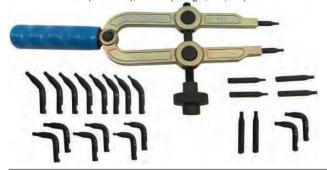
No. Description

 4031
 Lock Ring Tool w/ 3 Pair Tip Set (#4031X10)

 4031X10
 3 Pair Replacement Kit: 2.5mm, 3mm, 3.5mm

 4031X50
 9 Pair Expansion Pack: 2.5mm (45° & 90°), 3mm (45° & 90°)

 3.5mm (45° & 90°), 3.8mm (Straight, 45°, 90°)



8850 CONVERTIBLE SNAP-RING PLIERS Push-button mechanism converts pliers from internal to external. Interchangeable tips, Straight: .036" (.9mm), .047" (1.2mm), .070" (1.8mm), 90°: .036" (.9mm), .047" (1.20mm). Range, Internal: 3/8 to 2" (10-48mm); External: 1/4 to 2" (7-48mm). OAL: 7-1/2" (19cm).

8870 2 PC. H.D. SNAP-RING PLIERS SET

Extra-large 16" (40cm) Internal & External Pliers. Includes 6 pairs of tips. Range, Internal: 3-1/16 to 6-1/4" (78-159mm). OAL: 16". External: 3-1/2 to 6-1/2" (89-165mm), OAL: 16".



7878 SWAY BAR LINK PARROT NOSE PLIERS

Holds and removes sway bar link. Clamps and grips rusted or stripped nuts, pipes, screws and more. Adjustable to clamp on different sizes. Chromium-molybdenum steel. OAL: 8.5" (21.6cm).

8840 LOCK RING PLIERS

Spread snap rings found on transmissions, brakes, clutch shafts, etc. Spring loaded w/ single piece forged jaws. OAL: 9" (23cm).



A848 H.D. LOCK RING PLIERS For external lock rings used in truck & tractor transmissions. Spring-loaded handles & 2 sets of tips. Range: 3" (75mm), OAL: 13" (33cm).





SPECIALTY BITS & SOCKETS

9605 11 PC. TORX® PLUS SOCKET SET For elliptical-shaped Torx® Plus fasteners. Will not fit standard Torx®



fasteners & Standard Torx® tools will strip if used in Torx® Plus applications. Size Drive No. Size Drive No. 9610 TP10 1/4" 9616 **TP40** 3/8" 9611 TP15 1/4" 9617 TP45 3/8" 1/4" **TP20 TP50** 3/8" 9612 9618 1/4" TP55 9613 **TP25** 9619 3/8' 1/4" 9614 **TP27** 9620 **TP60** 1/2" 9615 **TP30** 1/4" 5420 15 PC. EP-SERIES TORX® PLUS SOCKET SET Comprehensive set of elliptical-shaped fasteners found on many new vehicles. Size No. Size Drive Drive No. 9651 EP6 1/4" 9659 EP20 1/2" 9652 EP7 1/4" 9662 EP22 1/2" 1/4" 9653 EP8 9664 **EP24** 1/2' **EP10** EP26 9654 3/8" 5426 1/2' 9655 EP12 3/8" 5428 EP28 1/2" 9656 EP14 3/8" 5430 EP30 1/2" EP16 9657 3/8" 5432 EP32 1/2' 9658 1/2' **EP18** 9650L 8 PC. EP-SERIES TORX® PLUS SOCKET SET Sizes EP6 to EP18 from kit #5420. 9666 3 PC. EP-SERIES TORX® PLUS SOCKET SET Includes EP20, EP22 & EP24

Includes EP20, EP22 & EP24 service fasteners found on Ford Super-Duty, Honda Civics, Nissan Altima & Rogue & many more. All sizes found in kit #5420.

9680 11 PC. TAMPERPROOF TORX® PLUS SOCKET SET 2-piece design for high-torque applications. 5-point head for tamperproofhole for security fasteners.

No.	Size	Drive	No.	Size	Drive	
9681	TS8	1/4"	9686	TS27	1/4"	
9682	TS10	1/4"	9687	TS30	1/4"	
9683	TS15	1/4"	9688	TS40	3/8"	
9684	TS20	1/4"	9689	TS45	3/8"	-
9685	TS25	1/4"	9690	TS50	3/8"	
		0.00	9691	TS55	3/8"	
						3

SPECIALTY BITS | SOCKETS



SPECIALTY BITS | SOCKETS





TORQUE WRENCHES | FASTENER SERVICE | THREAD REPAIR

MICROMETER TORQUE WRENCHES

Reversible ratchet type w/ chrome-plated tube, knurled handle & knurled locking nut holding torque setting.

No. 8900	Drive 3/8"	Range 5-80 Ft/Lb	OAL 14" (36cm)
8905	1/2"	10-150 Ft/Lb	18" (46cm)
8910	1/2"	25-250 Ft/Lb	25" (64cm)







8975 TORQUE ANGLE METER Accurately tightens head & manifold bolts when torque angle is required by manufacturer's specification. Also called "torque to yield." Battery-type clamp frees up hand. Use with 1/2" drive tools.



8980 TORQUE ANGLE METER Accurately tightens head & manifold bolts when torque angle is required by manufacturer's specification. Also called "torque to yield." Use with 1/2" drive tools.



9311 IMPACT WRENCH KIT

Loosens rusted screws, nuts & bolts. Use w/ hammer to provide maximum torque action. Includes 3/8" square drive tool, hex bit adapter & four 5/16" impact hex bits: 9/32" & 5/16" slotted, #2 & #3 Phillips.



9040 5 PC SPIRAL SCREW EXTRACTOR SET

7040 3	I C. SI IKAL		NINAO	IOK JE	
Removes	s broken studs, se	t screws & fitt	ings.		23
Chrome-	moly steel w/ reve	rse tapered th	nreads.	0	
#9045 pi	pe size 1/8" - 1/4".		-		
No.	Size				100 M
9041	#1				1000
9042	#2	1 3	- 23		C
9043	#3	8 18			1.4
9044	#4			2	2
9045	#5		1 20	S	and a
Addition	al sizes		8	A	
not inclu	ided in set:				
9046	#6				
9047	#7				1000

9030 5 PC. FLUTED SCREW EXTRACTOR SET Removes broken studs, set screws, & fittings. Hardened extractors tapered w/

special 4-point ends to bite into fastener. Bolt, Stud or Screw Drill Pipe Size No. Size Size 9031 1/4" - 5/16" 1/8' - - - -9032 3/8" 3/16' - - - -9033 7/16" 15/64" 1/8" 9034 1/2" - 9/16" 5/16" 1/4" 9035 5/8" 3/8" 3/8" Additional sizes not included in set: 9037 1/2 - 3/8" 9038 3/4 - 1/2"



9011 STUD REMOVER & INSTALLER Fits hard-to-reach areas.



9015 NUT SPLITTER Splits rusted or seized nuts up to 3/4" (19mm) across flats. Offset, forged body w/ swivel head. 3/4" hex drive.

Range: 1/4" to 3/4" (6-19mm) Use w/ 1/2" drive tools.



PRO-THREAD THREAD REPAIR KITS & INSERTS

Pro-Thread Kits offer a cost effective method of repairing & strengthening threads in various materials such as cast iron, steel, aluminum & other metals & plastics. Effective for automotive repair, spark plug ports, outdoor power equipment, motorcycle repairs, farm equipment, and more! Easy to install, just DRILL, TAP, INSERT, SNAP! Inserts provide a permanent wear resistant internal thread. Stainless steel inserts resist the effects of temperature & corrosion. Wire inserts help compensate for thread & pitch angle errors. Repaired threads are generally stronger than original parent material thread.

Thread		Insert	
Size	Kit	Pack	Тар
UNC	No.*	No.**	No.
10-24"	33609	23609	33610
1/4-20"	33049	23049	33050
5/16-18"	33059	23059	33060
3/8-16"	33069	23069	33070
7/16-14"	33079	23079	33080
1/2-13"	33089	23089	33090
UNF			
10-32"	34609	24609	34610
1/4-28"	34049	24049	34050
5/16-24"	34059	24059	34060
3/8-24"	34069	24069	34070
7/16-20"	34079	24079	34080
1/2-20"	34089	24089	34090
Metric			
M5-0.8	35059	25059	35060
M6-1	35069	25069	35070
M8-1.25	35089	25089	35090
M9-1.25	35099	25099	35100
M10-1.25	37109	27109	37110
M10-1.5	35109	25109	35110
M12-1.75	35129	25129	35130
M14-1.5	37149	27149	37150





No.

No.

8250

8255

8245X04

* Each kit includes tap, installation tool & 3 inserts, except #35099 has 5 inserts has 5 inserts. & #37149 has 10 inserts.

Typical Insert Pack

SPARK PLUG THREAD **REPAIR KITS - SEE PAGE 27**

** All insert packs include

10 inserts except #27149

8245 8 PC. SPINDLE **RETHREADER DIE SET**





3/4", 7/8" - 9, 1" - 8, 1-1/8" - 7, 1-1/4" - 7 3/4", 7/8" - 14, 1" - 14, 1-1/8" - 12, 1-1/4" - 12



THREAD RESTORING FILES

Restores damaged threads on bolts & shafts. Files cross-cut & depth proportional to thread pitch. Won't skip or jump out of fine pitches. 7/16" square x 8-3/8" long. Type Pitch Sizes No

NO.	Type	Pitch Sizes	
8231	Metric	0.80, 1.00, 1.25, 1.50, 1.75, 2.00, 2.50, 3.00mm	
8233	SAE	11, 12, 13, 14, 16, 18, 20, 24 TPI (Threads per inch)	
8235	SAE	9, 10, 12, 16, 20, 27, 28, 32 TPI (Threads per inch)	
-			-

THREAD REPAIR | GENERAL SERVICE



GENERAL SERVICE

HEAVY DUTY CHAIN WRENCHES

Powerful wrenches grab and turn objects of almost any shape. Rubber knurled handle for comfort and grip. Dual action headallows use in either direction. Thick bar stock. Ratcheting action also makes it possible to re-grip without removal.

Description No. A885 24" H.D. Chain Wrench 36" H.D. Chain Wrench 5052 48" H.D. Chain Wrench 5053



	ET HOLDERS W/ S ils pre-printed w/ socket s		ude mo	unting holes.	
No.	Description	Socket Size	OAL	No. Holders	
9720	1/4" Drive - SAE	1/8 - 5/8"	12"	13	
9725	1/4" Drive - Metric	4-15mm	12"	13 🚮 🖉	
9730	3/8" Drive - SAE	1/4 - 1"	12"	13	
9735	3/8" Drive - Metric	8-20mm	12"	13 🛋 🍋	影相
9750	1/2" Drive - SAE	3/8 - 1-1/4"	18"	15	
9755	1/2" Drive - Metric	8-24mm	18"	17 1/2	7/16



SOCKET HOLDERS

	cks w/ 16 slide-or ld sockets tightly.	
Includes	s mounting holes.	
OAL: 17	" (43cm).	
No.	Size	The second
9593	1/4" Drive	
9595	3/8" Drive	
9597	1/2" Drive	

8982 CHAIN BREAKER & **RIVETING TOOL KIT**

Will break chains from #35 to #530, including cam chains & drive chains. Includes 3 anvils, 3 pins, riveter, spring, press plate, lever, handle & chain press. For light to medium duty use. Size Pin No. 8982X02 2.2mm 8982X03 2.9mm

3.8mm

8480 CHAIN BREAKER



For use on 420, 428, 520 & 530 chains. First bolt locks chain in place while second bolt turns to drive pin completely through link. Folding handle for storage.



Use w/ 1/2" square drive tools.

WRENCH - SMALL

8605 ADJUSTABLE GLAND NUT WRENCH - LARGE

8600 ADJUSTABLE GLAND NUT

Fits hydraulic cylinders on vehicles with

gland nuts from 1" to 3-3/4" (25-95mm).

Reverses to work on 1/4" or 7/32" pinholes.

Fits hydraulic cylinders on vehicles with gland nuts from 2" to 6" (51-152mm). Reverses to work on 17/64" or 21/64" pinholes. Use w/ 3/4" breaker bar or ratchet.

No. Description 8605X01 **Replacement Pin**

8062 EXHAUST HANGER TOOL

Easily remove exhaust hanger brackets from rubber supports. Services tailpipe, muffler and exhaust piper on import and domestic car and truck exhaust systems w/ rubber hanger supports. Squeeze plier handles to force bracket out of rubber support. Offset handle for easy access in restricted areas.



8120 PIN SPANNER SET Loosens & tightens bolts & nuts in tight spaces. Includes 4 pairs of interchangeable 2-sided pins providing 8 different sizes: 2.5mm / 4mm, 3mm / 5mm, 6mm / 8mm & 7mm / 9mm. Thumb-screw design expands range from 25/32" to 3-15/16" (20-100mm). OAL: 9-3/4" (25cm).



8990 ENGINE CHAIN HOIST

28" (71cm) long chain assembly helps lift engines & other heavy parts up to 1,000 lbs (455 kg). Heat-treated alloy steel.



10600 SAFETY HAMMER

The ultimate escape tool designed to get you out of your seat belt & out of your car safely in the event of a roadside emergency. Lightweight but durable plastic. Recessed razor on one end to easily cut seatbelts. Double-headed hammer on other end to break windows. Mounting bracket included.





8982X04

NUMERICAL INDEX

	_				_		_		_		_		
Part# 1000	Page 41	Part# 1550	Page 36	Part# 2760-2762	Page 11	Part# 4004	Page 34	Part# 5303	Page 25	Part# 7990-7994	Page 26	Part# 9812	Page 26
1010	35	1650	8	2763	6	4004 4005	32	5305	9	7995	1	9880-9884	29.41
10100	41	1700-1718	41	2765-2777	11	4006-4014	34	5310-5400	35	7997	16	9900-9992	43
1011	11	1720	31	2800	23	4017	32	5401-5409	3	8000-8060	36	A115-A118	29
1012	26	1722	11	2801-2807	13	4019-4020	34	5410	13	8061	35	A146-A149	30
1013	5	1724	31	2821	8	4026	31	5415	31	8062	44	A150	34
1014	30	1726	1	2822	16	4027	5	5420-5432	39	8064	9	A155-A180	30
1016	9	1730	25	2823	19	4028	32	5435	7	8065	36	A195	7
1017	8	1732	33	2830	26	4029	5	5440	10	8069	17	A198	19
1018	15	1775-1799	30	2855-2857L	9	4030	33	5445	8	8070L-8077	36	A250-A270	1
1019	35	1800	6	2858-2859	11	4031-4031M	38	5450	33	8080-8089	17	A280	2
1020-1022	17	1802	15	2863-2864	14	4036-4038	33	5455-5460	15	8090	36	A307-A328	27
1023	10	1804-1806	16	2865-2869	10	4040-4045	32	5465	30	8091	11	A337-A340	28
1024-1025	18	1808	8	2870	11	4135-4160	31	6200-6317	37	8092-8099	36	A378-A396	6
1026L 1027	16 22	<u>1809</u> 1810	21 6	2871 2872	<u>10</u> 11	4161 4165-4192	<u>15</u> 31	6500 6510-6511	<u>19</u> 4	8120 8140-8145	44 40	A410-A415 A417-A429	<u>34</u> 31
1028	8	1821-1827	21	2873	10	4210	32	6520	7	8150-8155	36	A430	32
1030	41	1925-1936	37	2874	11	4217-4218	30	7000-7044	28	8230	43	A431-A433	31
1031	33	1945-1955	28	2875	10	4219	31	7045-7060	7	8231-8255	42	A444-A446	32
1032	10	2001-2013	23	2876	11	4221-4222	30	7066-7068	14	8480	44	A490	36
1033	11	2020-2028	20	2878-2879	10	4223-4227	41	7069	30	8490-8494	36	A575-A581	35
1034	26	2030	25	2880	16	4230-4320	32	7072-7075	4	8510-8515	40	A810-A815	18
1035-1036	11	2036-2037	3	2882	11	4325-4325T	2	7076	30	8541-8554	41	A842-A850	38
1037	3	2039	3, 40	2883	14	4328	4	7077-7079	4	8560-8567	40	A868-A872M	17
1040	32	2042-2043	18	2884	16	4329	25	7088	7	8600-8605	44	A875	9
1041-1044	8	2047	22	2885-2888	13	4332	6	7089	12	8606-8607	3	A878-A884	17
1045	4	2048-2049	3	2889	10	4333	9	7090-7122	7	8608	5	A885	44
1046	15		3, 41	2890-2898	13	4334	3	7220-7222	4	8610	6	A886L	17
1048-1058 1059	5 17	2059 3 2060-2066	33, 40 17	2900 2950	43 21	4340 4351-4380	34 37	7300-7300N 7380	<u>л 28</u> 14	8612 8650-8675	21 32	A978 A989	38 39
1059	17	2060-2066	18	3002-3012	26	4400	32	7390	26	8690-8692	33	026400-09695	
1061	25	2080	43	3018-3020	25	4710	30	7392	25	8752-8755	41	097900	43
1063	34	2087-2088	+ <u>-</u> 1	3022-3032	26	4800-4815	29	7394	29	8760	9	099500	27
1064-1069	18	2089-2095	40	3038	40	4995	31	7395	33	8762-8764	3	10600	44
1070	26	2101-2211	19	3039X01-15	33	5000	15	7396	5	8766	2	18111-18200	3
1071	9	2213	22	3052-3055	25	5002	21	7397	23	8800	5	23059-27149	42
1072	17	2214	8	3060	26	5005-5006	15	7398	21	8809	37	28109-28129	27
1073	14	2218	19	3110-3149	28	5008	21	7399	6	8810-8834	5	33049-37150	42
1074	22	2220	21	3150	4	5009	13	7400-7431	8	8840-8870	38	38109-98147	27
1076	34	2221-2223	16	3235-3238	27	5012	21	7450	4	8871-8876	30		
1077	35	2228-2235	19	3280	25	5013	10	7457	18	8877	22		
1079	7	2236-2237	18	3300	23	5015	8	7466	33	8880	35		
1080	32	2239	19	3350-3355	22	5016	31	7471-7491	4	8881	33		
1082	33	2241	21	3360-3370	23	5017-5021	12	7600-7630	9	8900-8910	42		
1083 1084	31 33	2242 2243	14 9	3402-3403 3404	8	5025-5035 5040	29 15	7635 7637-7639	14 19	8920 8940	<u>33</u> 1		
1085-1087	10	2245	43	3405	23	5040	21	7640-7641	19	8950M	42		
1088	25	2246	26	3420-3422	22	5042	19	7642	33	8960	5		
1089	8	2248-2249	18	3425-3430	23	5043	16	7643	21	8975-8980	42		
1090	16	2250	22	3435	22	5044	34	7644	22	8982-8990	44		
1092	19	2268-2300	20	3440-3448	23	5045	31	7645	20	9011-9015	42		
1093	35	23049	42	3450-3456	6	5046	21	7646	19	9021-9025	40		
1094	22	2305-2325	20	3458	9	5047	15	7647	17	9030-9038	3, 42		
1095	14	2340-2367	27	3460-3468	6	5048	18	7650	8	9040-9047	42		
1096	22	2369-2395	25	3472	22	5050-5051	16	7654-7656	25	9170	38		
1097-1098	14	2400-2450	20	3475-3479	6	5052-5053	44	7658	22	9171	21		
1099	41	2460-2475	1	3490	5	5054	15	7662	26	9172	38		
1100	5	2476	39	3751	35	5055	5	7670	8	9173-9174	21		
1105-1106	14	2477-2489	1	3755	33	5056	32	7675-7676	13	9180	20		
<u>1110-1135</u> 1136	29	2491-2494 2495K-2497	8	3757-3759 3800	37	5057-5058 5059	40	7677	<u>15</u> 24	9200-9212	38		
1136 1137	<u>3</u> 6	2495K-2497k 2500	< 2 3	3800	<u>16</u> 33	5059 5061	26 25	7730-7735 7786	24 28	9220-9233 9243-9245	39 20		
1137	30	2505	2	3803-3804	<u>33</u> 12	5062-5063	25 16	7800	<u>28</u> 30	9250	20		
1139-1168	20	2506-2507	1	3805	40	5064-5066	40	7802-7808	24	9252-9266	20		
1170-1172	29	2508-2552	2	3806	22	5067-5068	16	7809	11	9270-9280	40		
1190	30	2554	43	3828	31	5069	21	7810	24	9288-9295	20		
1200	31	2555-2569	43 2	3830	10	5070		7811	29	9311	42		
1230-1250	28	2570-2574	1	3838	43	5071	3 6	7815	21	9350-9355	40		
1320-1328	3	2576-2586	3	3845	14	5072	30		14, 39	9425-9454	43		
1331-1410	29	2587-2588	2	3850	22	5072	39	7840	39	9480-9491	39		
1412-1414	11	2589	3 2	3855	9	5073	18	7850	18	9573	3		
1416-1418	29	2594-2596		3860-3864	1	5075	20	7852	9	9574-9591	39		
1420-1423	20	2622-2631	38	3870	13	5077	29	7854	18	9592	37		
1430-1437	29	2670-2742	9	3871	21	5078	26	7878	38	9593-9597	44		
1438	41	2743	16	3872	15	5080	14	7880	33	9605-9666	39		
1440-1462	29	2744-2745	9	3873-3874	21	5082	20	7882	8	9670	40		
1463	30	2746	22	3875-3876	22	5083	18	7885-7888	1	9680-9691	39		
1465-1479 1484	<u>29</u> 9	2747 2750	9 17	3884 3886-3891	<u>17</u> 12	5115-5170 5171	35 23	7890-7895 7900	<u>14</u> 4	9720-9755 9770-9773	44 40		
1485-1489	29	2752	41	3892-3998	14	5190	14	7900	10	9780-9782	19		
1500-1520	34	2755-2757	17	4001-4002	30	5200-5302	35	7912	23	097900	43		4 -
													45