010111 Jower **SFA Companies**

DING

SIM

Genterior

Proi

CALIET BANNER

rolifi on EGALIET.

orto-Polueta

el protin

BANNER

BONE

Porto Power

BANNER

Porto Power

RANNER

BANNEE

i C

MEG

Professional Catalog -interrorin Proili Porto-Poller

ittoNEGA

olifioNEGALIFI

Provist onega Pao



NNEB



E M

BPro-lift OMEGALIET OMEGA Pas Blackhawk Automotive

BANNER

HEM-WERNER ProtifiON

NEGA

-GALIFT

BANNER

Pro-lift ONI

arta-Palleria

Olifiton Constant Bandan Banda

Pro-lift OMEGAP

ER

THE Prolifiol

Porto Powe

Pro-Lift HD

oM

ME

BANNE

-1




ANE

Pro-Lift



TABLE OF CONTENTS

MASTER CATALOG







4 OMEGA LIFT EQUIPMENT

Omega Lift Equipment is SFA's premier import line of commercial quality lifting and shop equipment. The equipment is designed with patented, unique features and offers ease of usability and durability. With current ASME/PASE safety standards in mind when creating these products Omega Lift Equipment offers affordable, Dependable, Quality product to the commercial market place. All Omega Lift Equipment offers a one year manufacturer warranty, please see warranty section for added information.

44 OMEGA PRO

Omega Pro feature unique tools and equipment to help fulfill your shops needs. Air Tools, Tool Carts, etc available to help meet all product needs within a shop. All Omega Pro Equipment offers a one year manufacturer warranty, please see warranty section for added information.

50 HEIN-WERNER AUTOMOTIVE

Hein-Werner Automotive line has stood for quality, durability, performance and incorporation of US Manufacturing for decades. TAA / BAA Compliance as well as National Stock Numbers has made this lift equipment line a staple of GSA contracts for many generations. All Hein-Werner Automotive equipment strives to adhere to current ASME/PASE safety regulations. All Hein-Werner Automotive Equipment products carries a two year manufacturer's warranty, please see warranty section for added information.

76 BLACKHAWK AUTOMOTIVE PLATINUM SERIES

Blackhawk Automotive Platinum Series offers high end, heavy duty equipment focused on longevity and ease of use. Product line is TAA compliant with manufacturing in Taiwan. All Blackhawk Automotive Platinum Series equipment strives to adhere to current ASME/ PASE safety regulations. All Blackhawk Automotive offers up to a 5 year manufacturer warranty, please see warranty section for added information.

80 BLACKHAWK AUTOMOTIVE

Blackhawk Automotive offers alternative options of an import line of commercial quality lifting and shop equipment. The equipment is designed with patented, unique features and offers ease of usability and durability. With current ASME/PASE safety standards in mind when creating these products Blackhawk Automotive offers Affordable, Dependable, Quality product to the commercial market place. All Blackhawk Automotive offers a one year manufacturer warranty, please see warranty section for added information.







© Copyright 2017 SFA Companies

All rights reserved. Any copying or other use of the material in this catalog (text, illustrations, drawings, photos) without prior express written consent is prohibited. Information in this catalog is subject to change without prior notice.

96 BANNER

Banner by Blackhawk Automotive offers safe, cost effective alternatives for commercial and/or home users. All Banner equipment meets ASME/PACE 2014 safety regulations. All Banner equipment offers a one year manufacturer warranty; please see warranty section for added information.

100 PORTO-POWER

Porto-Power is the leading name in the automotive repair industry for body repair and hydraulic tools. Porto-Power's reputation is based on years of dependability, innovation and industry leading quality on a wide variety of body repair and frame straightening equipment.

114 BONE CREEPER™


Bone Creeper line is 100% made in the USA and has stood for quality and durability for well over 20 years. Strong, resilient the easiest maneuverability of any creeper in the market has made the Bone Creeper a mechanic's choice for over two decades. All Bone Creepers offers a one year manufacturer warranty on the board and casters, LIFETIME warranty on wheels; please see warranty section for added information.

118 PRO-LIFT HD

Pro-Lift HD products focus on the repair of outdoor equipment specifically towards ATV, UTV and Snowmobiles. Consumer and Professional grade lifts available to fit the need of all enthusiasts in this market place. All Pro-Lift HD equipment offers a one year manufacturer warranty; please see warranty section for added information.

122 PRO-LIFT

Pro-Lift products have consistently led the industry in quality and innovation. Designed after professional grade equipment standards, Pro-Lift equipment strive to meet current ASME/ PASE safety standards and is kept under close quality control standards from factory to your home. Our patented products provide a unique twist to your garage maintenance needs. All Pro-Lift equipment offers a one year manufacturer warranty; please see warranty section for added information.







This photo is for marketing purposes only and does not directly reflect on how products should be used. Please refer to your products s Manuals for suggested uses

101111

- 19 Standard Ratchet Style Jack St
- Dual Locking Jack Stands
- 22 Auxiliary High Reach Stands
- 22 Air Jack with Support Stand
- 23 Low-Profile Axle Jack
- 24 Axle Jack/Air Impact Wrench C
- 25 High Tonnage Axle Jacks
- 26-27 Telescopic Transmission Jacks

Omega Lift Equipment is SFA's premier import line of commercial quality lifting and shop equipment. The equipment is designed with patented, unique features and offers ease of usability and durability. With current ASME/PASE safety standards in mind when creating these products Omega Lift Equipment offers affordable, Dependable, Quality product to the commercial market place. All Omega Lift Equipment offers a one year manufacturer warranty, please see warranty section for added information.



Chapter Table of Contents

	28	Floor Style Transmission Jacks	
Jacks	29	Clutch Jack	
	30	Engine Stand	
tle Jacks	30	Rotating Head Engine Stand	
	31	Engine Crane and Accessories	
S	32	Long Jacks	
icks	33	Wheel Dollies	
Iraulic Bottle Jack	33	Car Dolly	
	33	Break Drum Handler	
ce Jacks	34	Body Repair Kits	
(S	35	Treadle Pumps	
	35	Low Profile Cylinder Kit	
ervice Jacks	36	Bead Breaker	
	36	Bead Breaker Combo	
Stands	36	Forklift Jack	
	36	Oil Drain	
	37	Truck Ramps	
	37	Rolling Service Tray	
	38-39	Shop Presses and Accessories	
	40	2-in-1 Z-Creeper	
	40	3-in-1 Low-Profile Z-Creeper	
	41	Plastic Molded Creepers	
	42	Low-Profile Creeper	
Combo	42	2-in-1 Shop Seat/Stepping Stool	
	42	Toolbox Show Seat	
	43	Wheel Arm™	
S			



BOTTLE JACKS

OMEG

BOTTLE JACKS



Model	Description		ight Max)	Hydraulic Lifting	Screw Height	Base Size (L x W)		Weight
10025B	2 Ton Bottle Jack	7.25"	14.25"	4.50"	2.25"	3.88"	3.63"	7.00 lbs
10045B	4 Ton Bottle Jack	8.00"	16.00"	5.38"	2.50"	4.25"	4.00"	9.00 lbs
10065B	6 Ton Bottle Jack	8.75"	17.50"	5.75"	3.13"	4.50"	4.13"	12.00 lbs
10085B	8 Ton Bottle Jack	8.88"	17.63"	6.00"	2.75"	4.75"	4.63"	14.00 lbs
10125B	12 Ton Bottle Jack	9.50"	15.63"	6.00"	3.13"	6.00"	5.38"	18.00 lbs

* 10085B and 10125B are the only standard bottle jacks that have carry handles. ASPIE 2014



Model	Description		ght Max)	Hydraulic Lifting	Screw Height	Base Size (L x W)		Weight
10205B	20 Ton Bottle Jack	9.75"	18.50"	5.50"	3.00"	6.38"	6.00"	28.00 lbs
10300	30 Ton Bottle Jack	11.00"	18.00"	7.00"	-	8.13"	6.88"	56.00 lbs
10500	50 Ton Bottle Jack	9.50"	13.88"	4.38"	-	10.75"	7.63"	103.50 lbs
10129B	12 Ton Shorty Bottle Jack	6.50"	11.00"	3.00"	1.50"	5.00"	5.38"	14.00 lbs
10209B	20 Ton Shorty Bottle Jack	6.63"	11.50"	3.00"	1.75"	6.00"	6.50"	21.00 lbs

10129B

10209B

TIV

51

Side Pump Bottle Jacks

Equipmen

Lift

Omega |

Cast Iron Base



Lift OME







1 ift OME

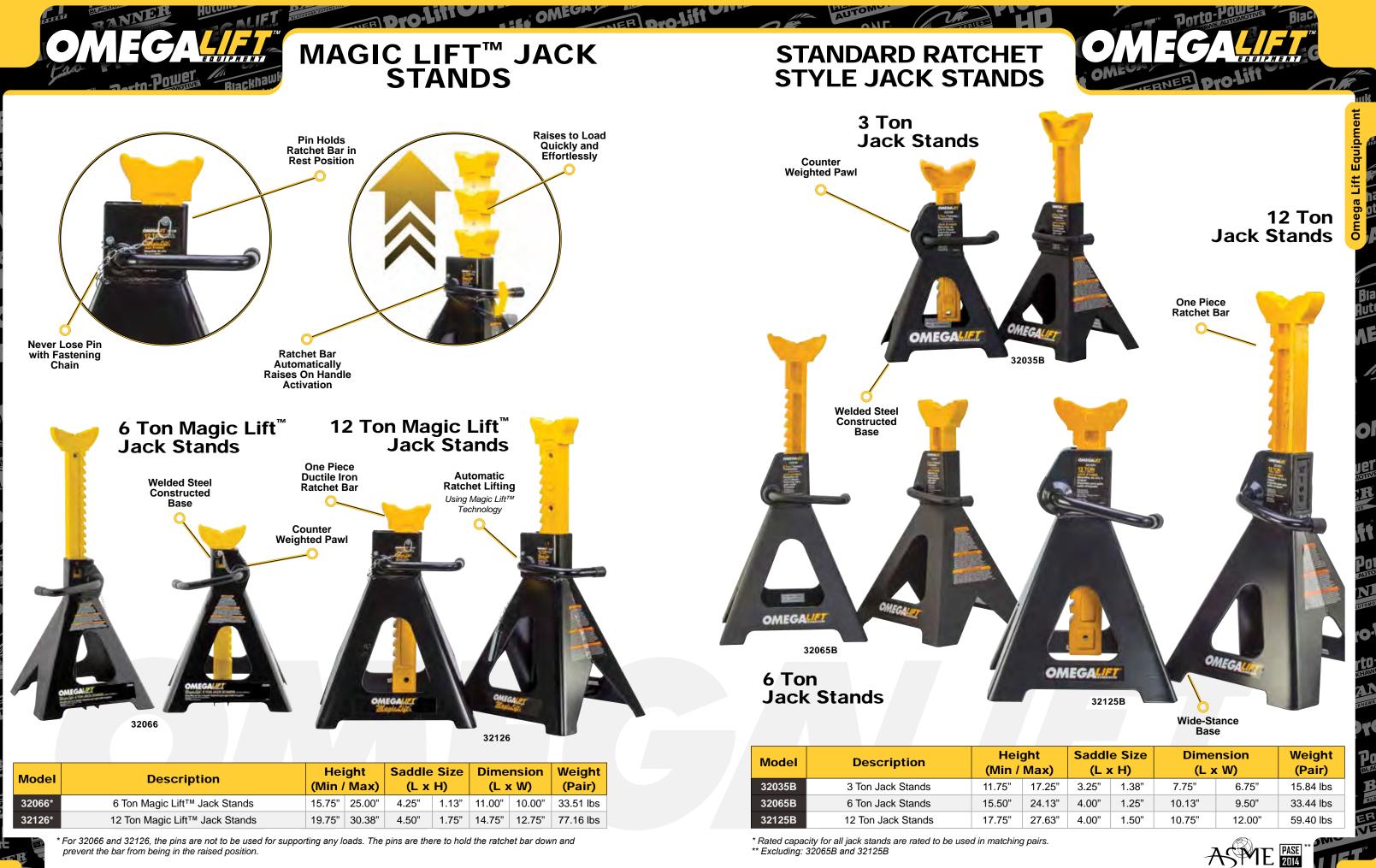


HSt ()





1 ift OME



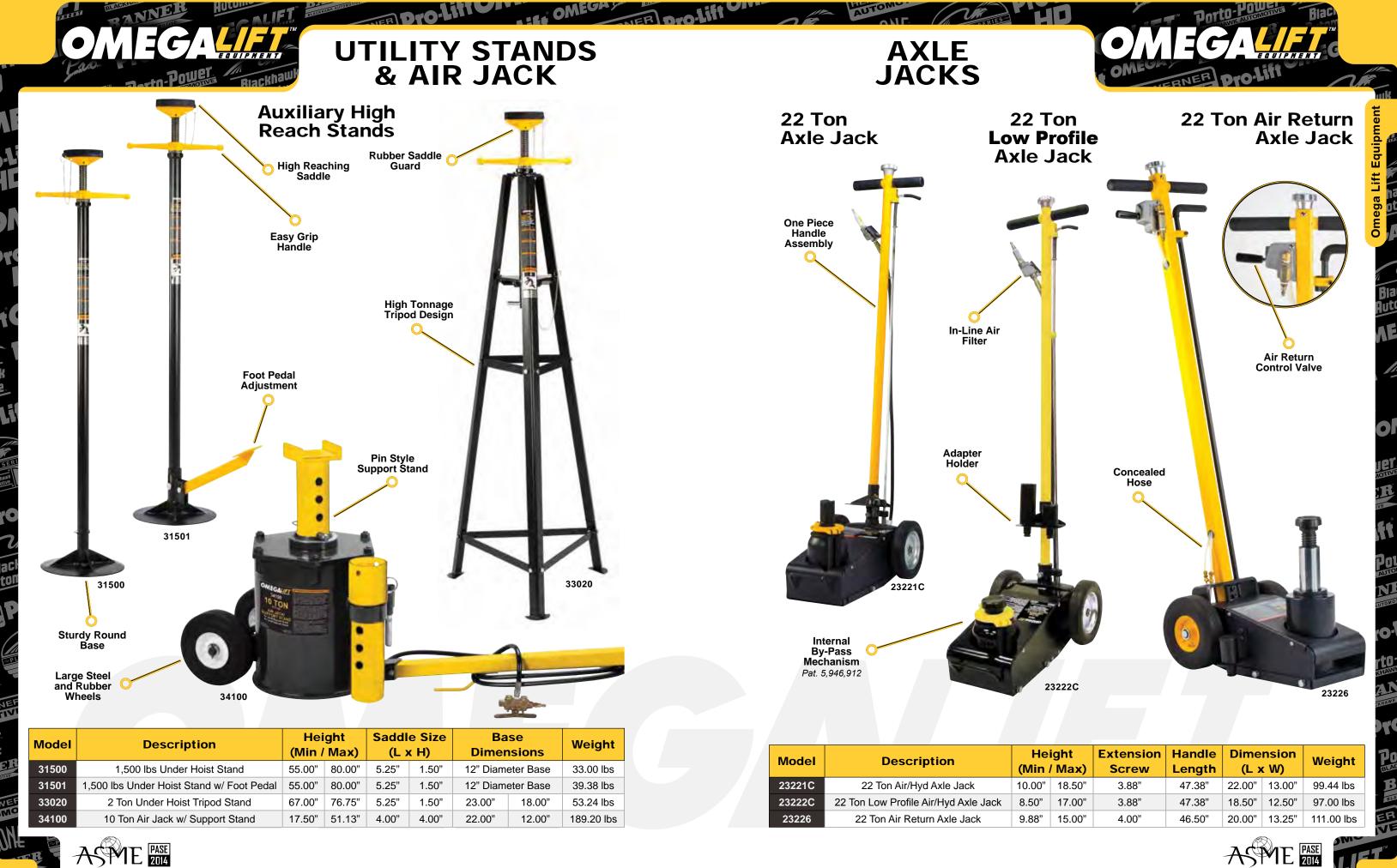
Lift OME



Height in / Max)			e Size (H)	Dime (L)	Weight (Pair)		
3"	31.13"	3.38"	5.00"	16.13"	15.63"	83.80 lbs	
0"	47.63"	3.38"	5.00"	16.25"	16.25"	109.20 lbs	
0"	19.63"	3.13"	2.75"	9.88"	9.88"	65.56 lbs	
)"	14.25"	3.50"	2.38"	8.50" 8.50"		21.65 lbs	

1:EtOME





Height Min / Max)		Extension Screw	Handle Length		nsion (W)	Weight
0.00"	18.50"	3.88"	47.38"	22.00"	13.00"	99.44 lbs
3.50"	17.00"	3.88"	47.38"	18.50"	12.50"	97.00 lbs
9.88"	15.00"	4.00"	46.50"	20.00"	13.25"	111.00 lbs



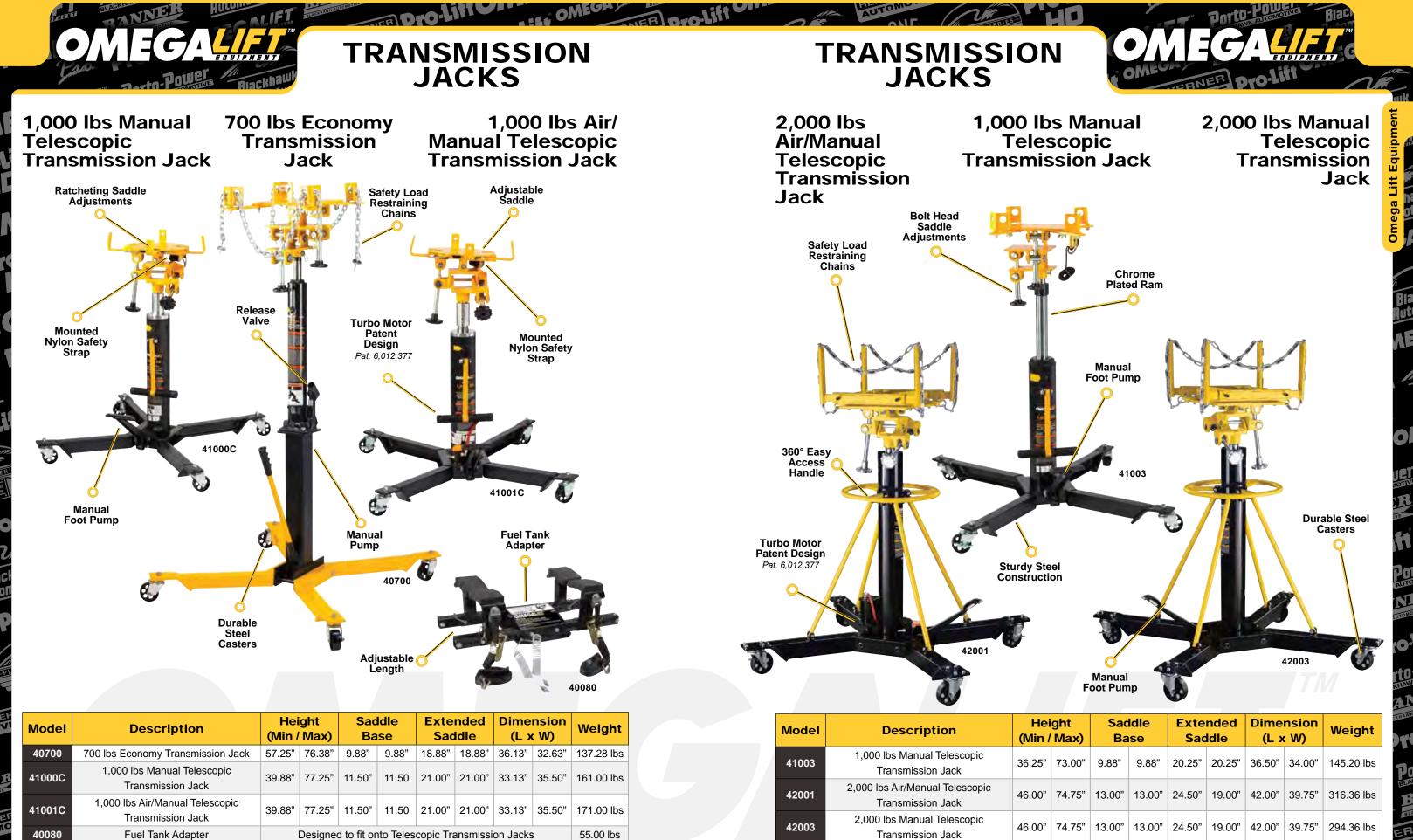
1 ift OME







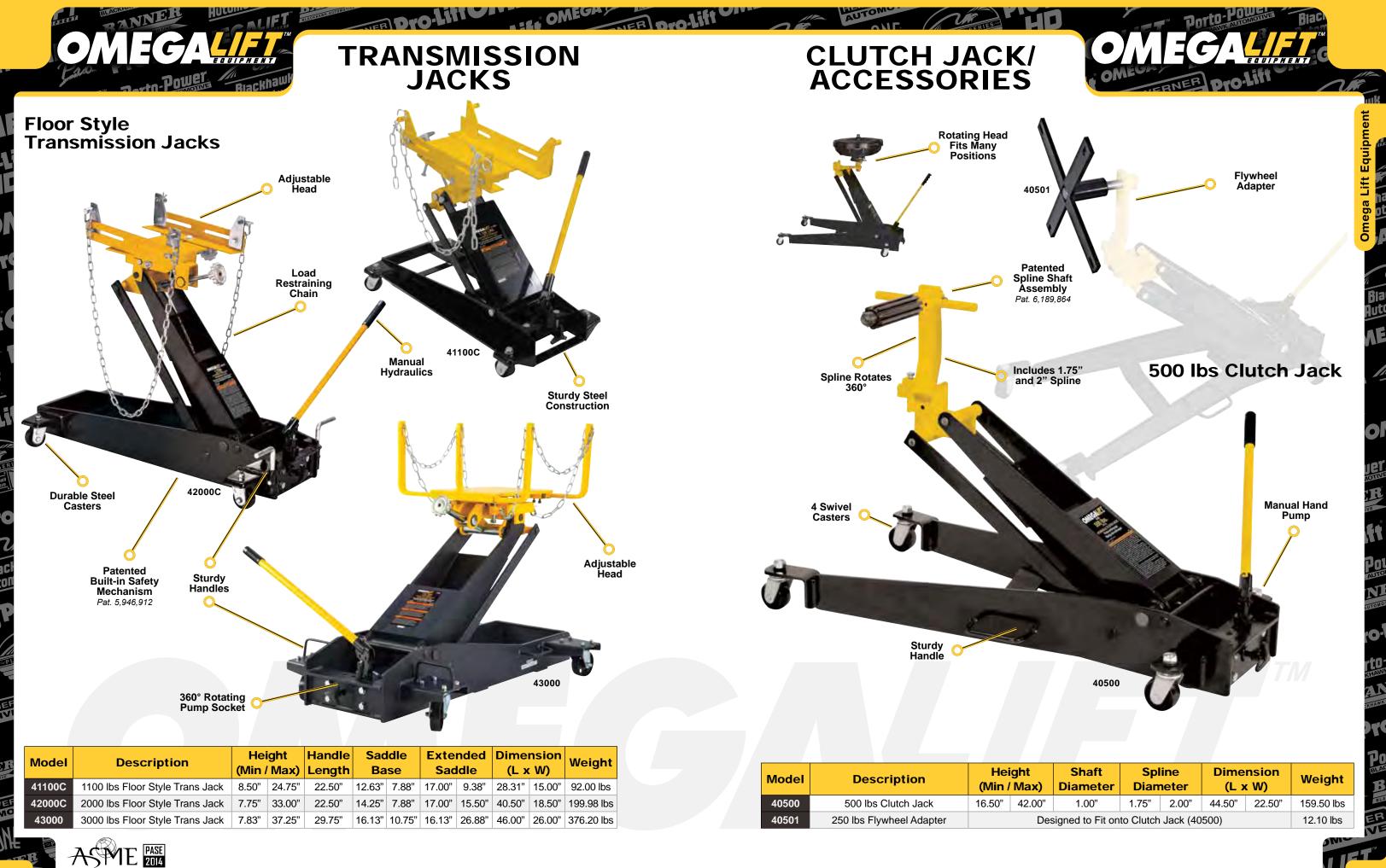
1iftOME



* Excluding: 40080 ASPIE 2014

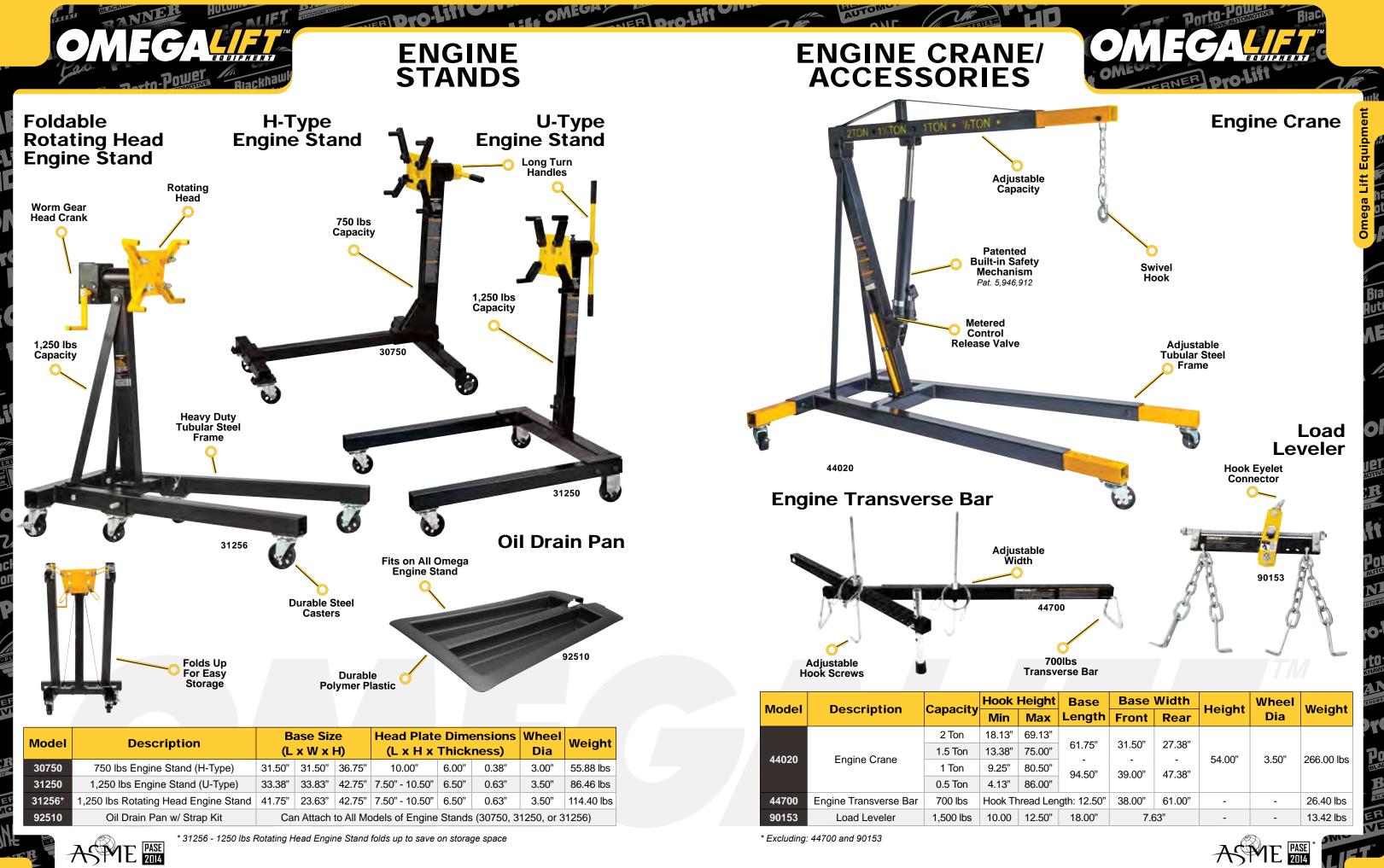
Height in / Max)		Saddle Base		Extended Saddle		Dimension (L x W)		Weight
25"	73.00"	9.88"	9.88"	20.25"	20.25"	36.50"	34.00"	145.20 lbs
00"	74.75"	13.00"	13.00"	24.50"	19.00"	42.00"	39.75"	316.36 lbs
00"	74.75"	" 13.00" 13.00" 24.50" 19		19.00"	42.00"	39.75"	294.36 lbs	

1iftOME



OHI

1 ift OMEC



Height		Base	Base	Width	Height	Wheel	Weight	
	Max	Length	Front	Rear	пеідії	Dia	weight	
'	69.13"		04 50"	07.00"				
,	75.00"	61.75"	31.50"	27.38"	F 4 00"	0.50"	000 00 11	
	80.50"	- 94.50"	- 39.00"	- 47.38"	54.00"	3.50"	266.00 lbs	
	86.00"	94.50	39.00	47.30				
hread Length: 12.50"		38.00"	61.00"	-	-	26.40 lbs		
	12.50"	18.00"	7.6	63"	-	-	13.42 lbs	

1 ift OME



	Max)	Range	(Weight		
"	15.00"	-	61.38"	19.63"	17.63"	59.40 lbs
,	13.88"	-	20.00"	13.88"	13.88"	79.20 lbs
,	8.38"	-2° - 5°	45.13"	39.50"	34.88"	222.00 lbs
,	11.00"	-2° - 5°	43.50"	43.00"	34.88"	159.00 lbs
	-	-	48.00"	27.50"	17.50"	19.15 lbs

Lift OMEC



* Rated Internal Pressure is measured at maximum capacity.

34

0111

	-)									
in³	10,000 PSI		11.50"	6.00"	6.00" 8		2	22.00 lbs		
in³	10,000 PSI		SI	13.50"	8.00"	00" 7.25"		2	28.16 lbs	
Oil Capacity				Internet	Cylind	der	Rai	n		
			ght 'Ext)	Interna PSI*	Housi Dia		Plung Dia	•	Weight	

118tOMEC







0111

nutomot

1 ift OMEC



COMEC

- 49 EVA Knee Pad
- 49 Digital Tire Inflator

Omega Pro feature unique tools and equipment to help fulfill your shops needs. Air Tools, Tool Carts, etc available to help meet all product needs within a shop. All Omega Pro Equipment offers a one year manufacturer warranty, please see warranty section for added information.

Pro-Litt



Chapter Table of Contents

46 Torque Wrenches 46 Preset Torque Wrench Set 47 Compact Air Impact Wrench 47 Heavy Duty Air Impact Wrench with Case 48 Omega Pro Tool Cart 48 95 Piece Drive Metric Socket Set 49 3-Fold EVA Pad with LED Light Strip 49 Mini Digital Tire Inflator

Lift OMES

Blackhawn

Omega Pro



Dro-IIII

1 ift OME



OH

KAUTOMOTIVE

49

1 ift OMEC



This photo is for marketing purposes only and does not directly reflect on how products should be used. Please refer to your products Owners Manuals for suggested use

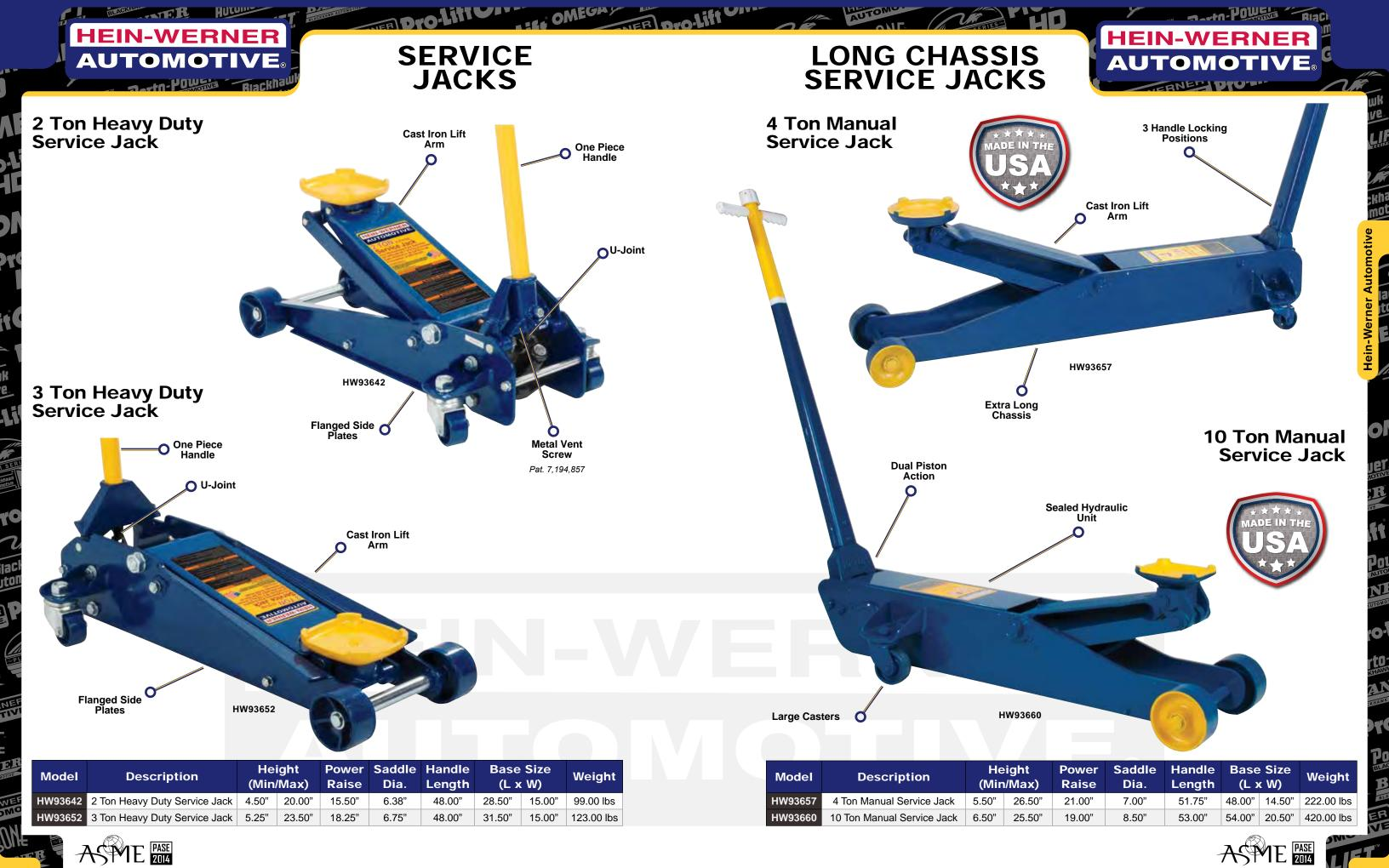
HEIN-WERNER AUTOMOTIVE®

Chapter Table of Contents

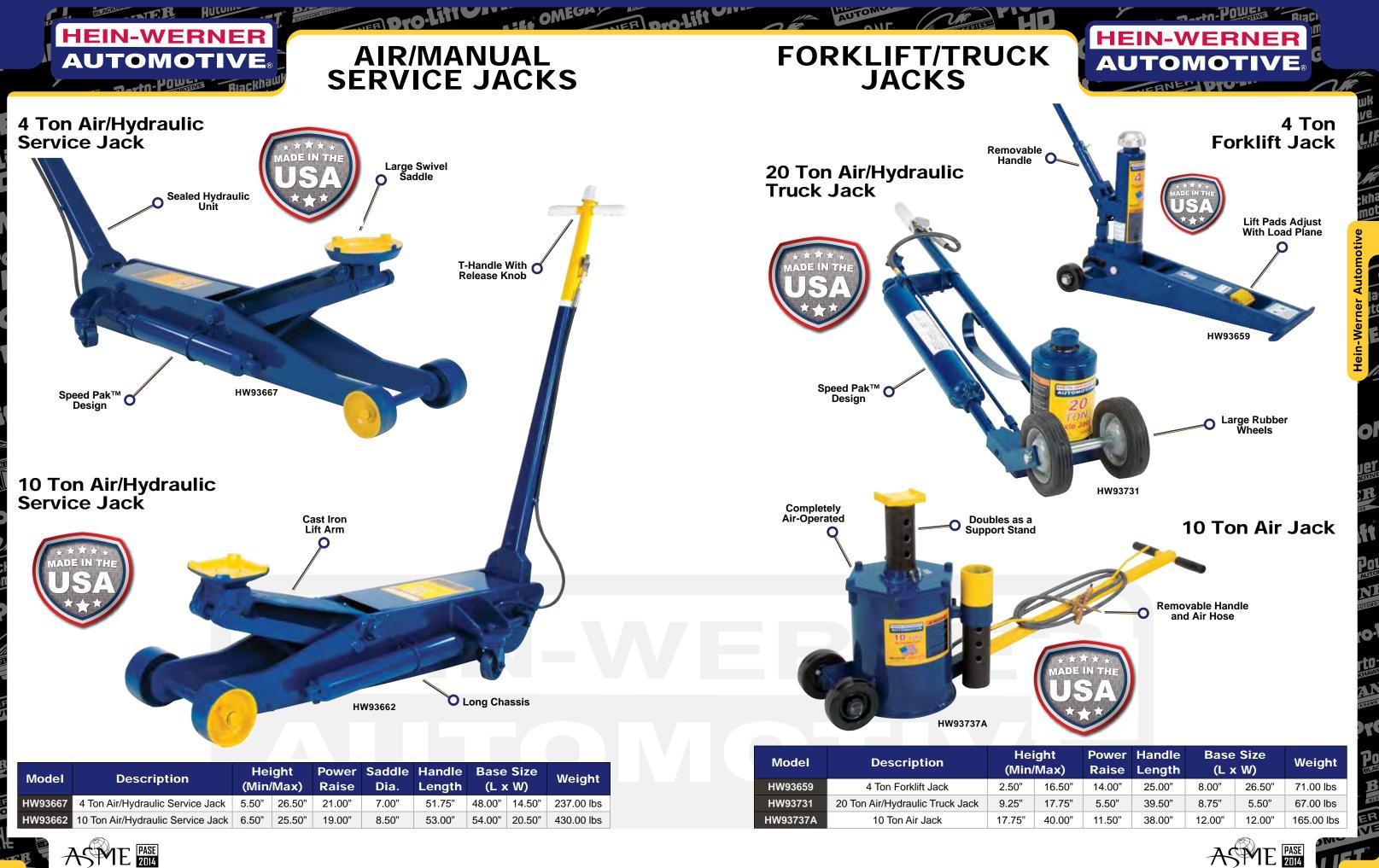
- 53 Long Chassis Service Jacks
- 54 Speed Pak[™] Air Hydraulic Service Jacks
- 55 Air Hydraulic Truck Jack
- 55 Air Jack and Stand
- 57 High Reach Jack Stands
- 58 Heavy Duty Jack Stands
- 58 Forklift Jack Stands
- 59 End Lift with Remote Operation
- 60 Wheel Lift System
- 62-63 Engine Crane and Accessories
- 64-65 Engine Stands and Accessories
 - 66 Floor Style Transmission Jack
 - 66 Telescopic Transmission Jack
- 68-75 Shop Presses and Accessories

Hein-Werner Automotive line has stood for quality, durability, performance and incorporation of US Manufacturing for decades. TAA / BAA Compliance as well as National Stock Numbers has made this lift equipment line a staple of GSA contracts for many generations. All Hein-Werner Automotive equipment strives to adhere to current ASME/PASE safety regulations. All Hein-Werner Automotive Equipment products carries a two year manufacturer's warranty, please see warranty section for added information.

15tOME

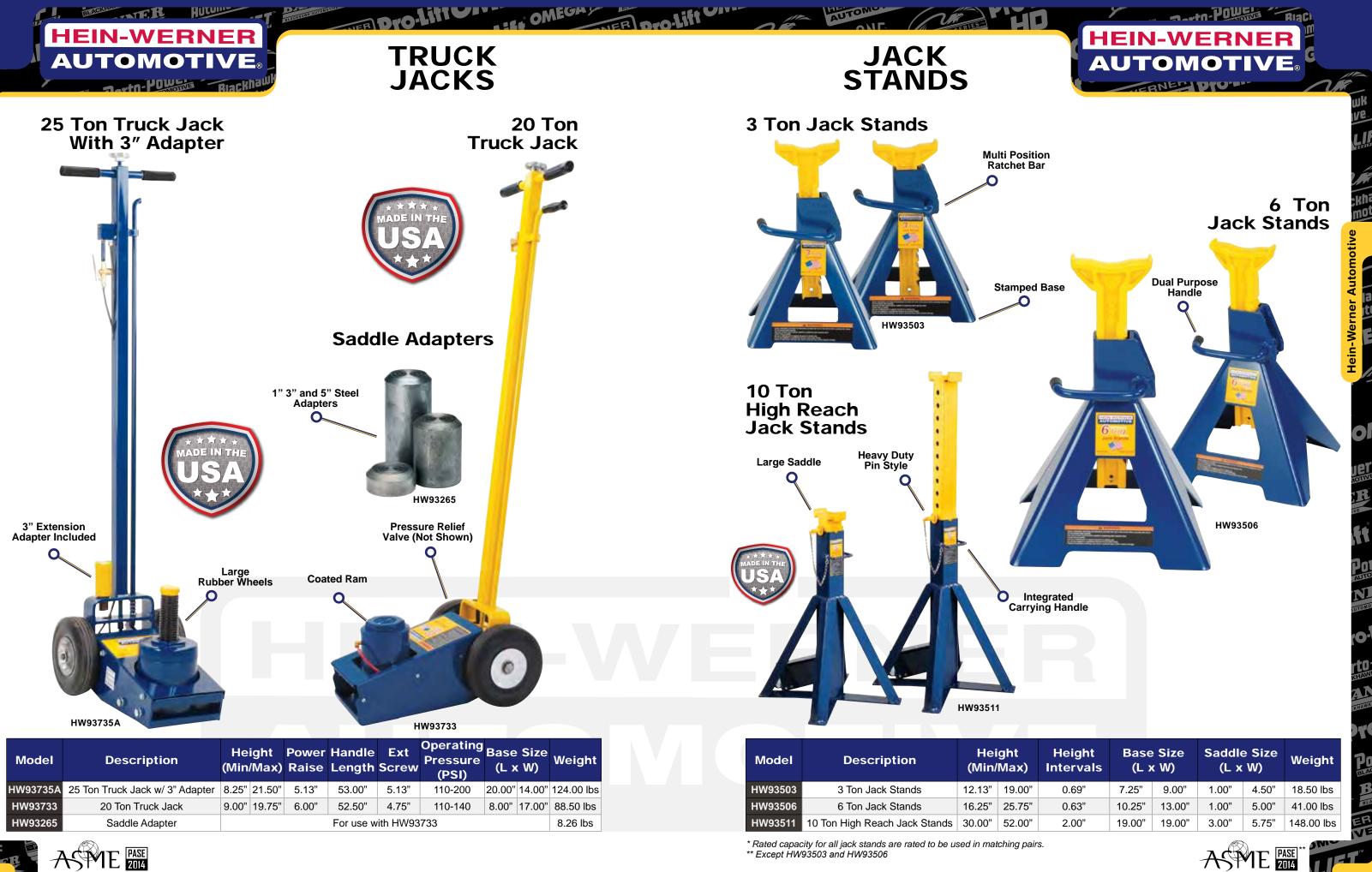


1iftOME



ASPIE PASE


1iftOME



SPL

ght Max)	Height Intervals	Base Size (L x W)		Saddle (L x	Weight	
19.00"	0.69"	7.25"	9.00"	1.00"	4.50"	18.50 lbs
25.75"	0.63"	10.25"	13.00"	1.00"	5.00"	41.00 lbs
52.00"	2.00"	19.00"	19.00"	3.00"	5.75"	148.00 lbs





• E 7 L

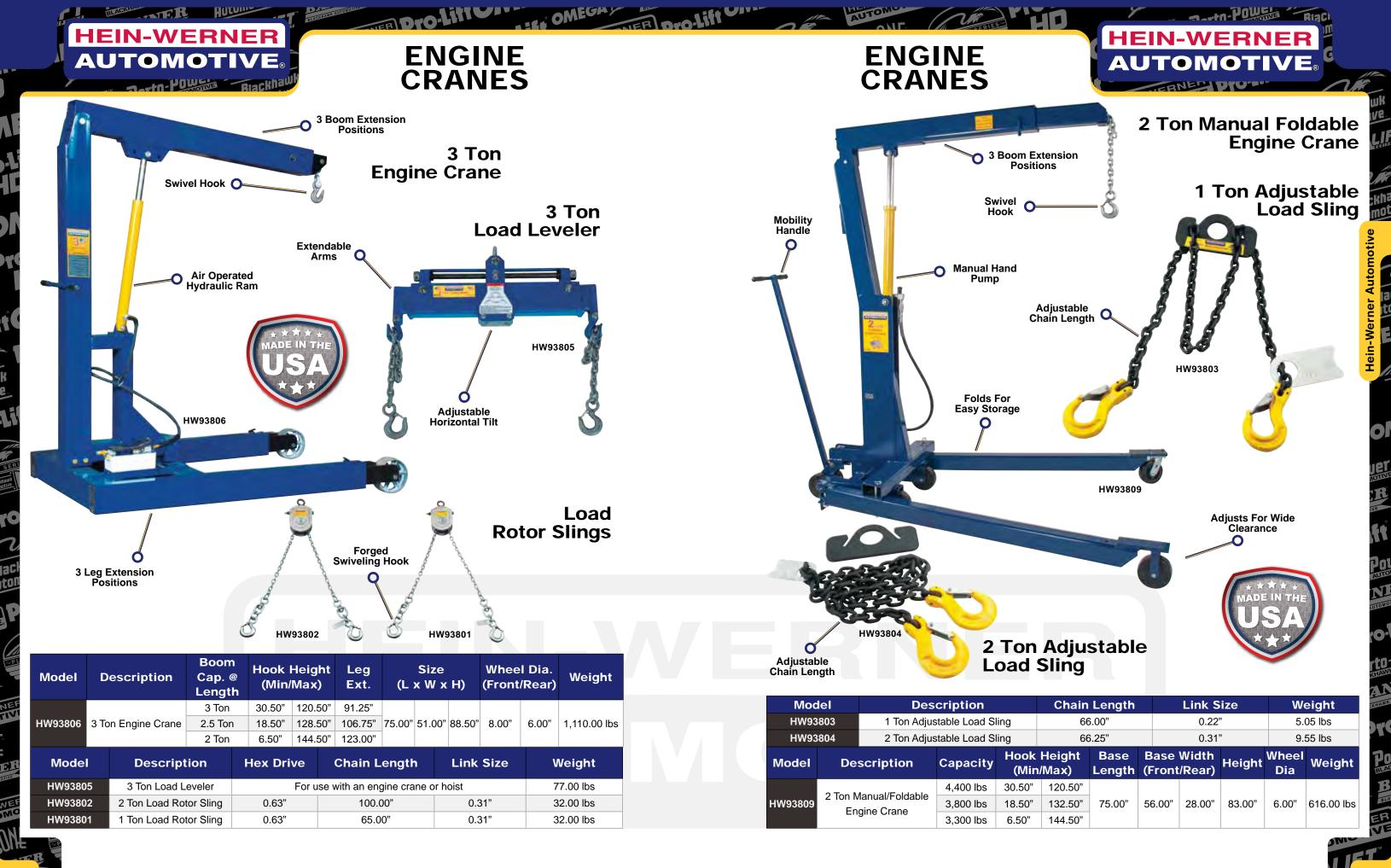
leight in/Max)		Saddle Spread	Power Raise	Min. Air Pressure	Weight
)"	35.38"	23.25" - 41.25"	24.75"	200 PSI	210.00 lbs
)"	35.38"	23.25" - 41.25"	24.75"	200 PSI	276.00 lbs
С	perates b	oth (HW93696U) ι	inits simulta	neously	4.00 lbs



1itiOME







• = 11

101111

63

1 ift OMEC





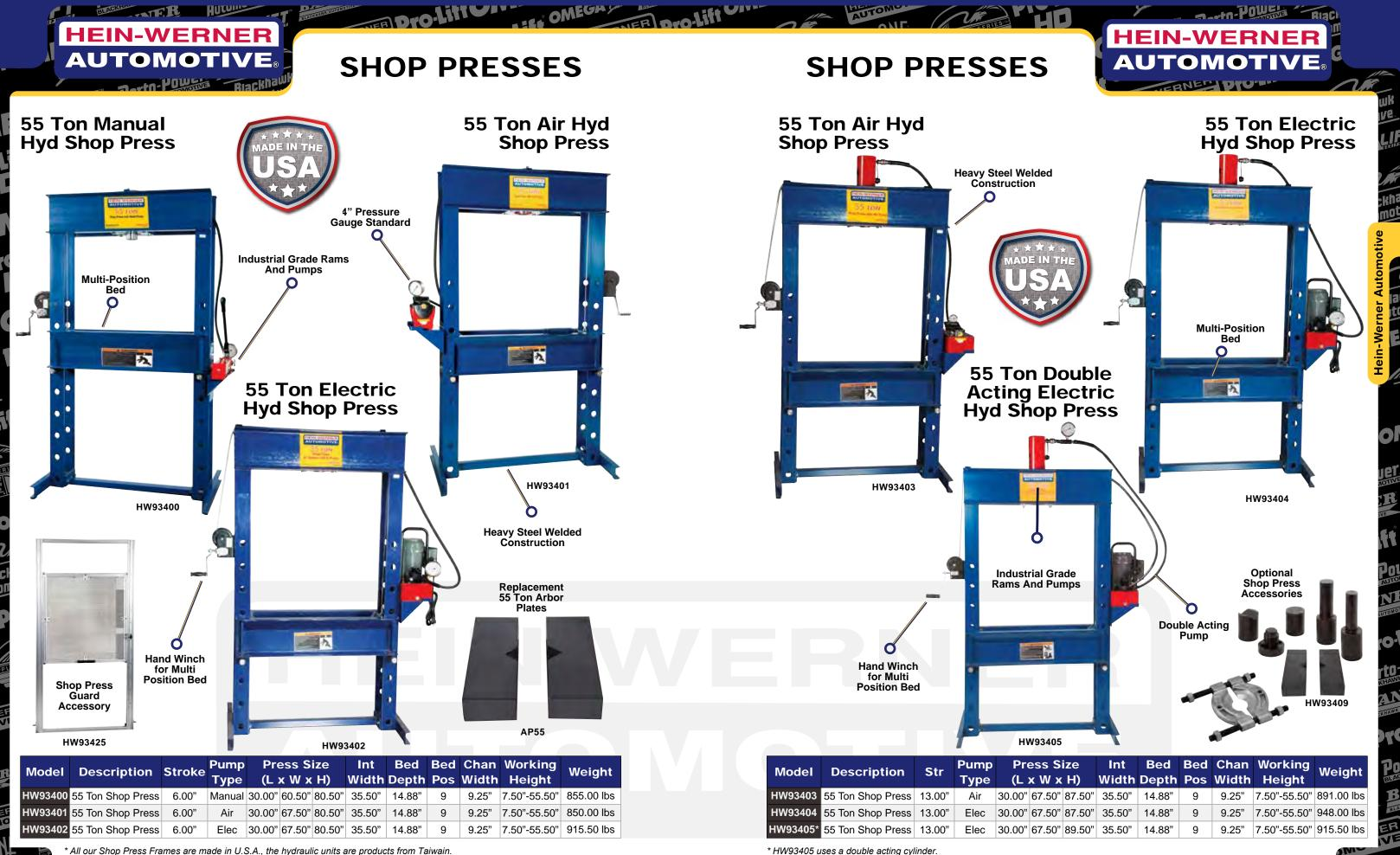
1 ift OMEC



* All our Shop Press Frames are made in U.S.A., the hydraulic units are products from Taiwain

69

1 StOMES




** All our Shop Press Frames are made in U.S.A., the hydraulic units are products from Taiwain.

70

_ 2	хWх	H)	Width	Depth	Pos	Width	Height	- - ---
)"	67.50"	87.50"	35.50"	14.88"	9	9.25"	7.50"-55.50"	891.00 lbs
)"	67.50"	87.50"	35.50"	14.88"	9	9.25"	7.50"-55.50"	948.00 lbs
)"	67.50"	89.50"	35.50"	14.88"	9	9.25"	7.50"-55.50"	915.50 lbs
)"	67.50"	89.50"	35.50"	14.88"	9	9.25"	7.50"-55.50"	915.50

1 ift OMEC



* HW93415 uses a double acting cylinder. ** All our Shop Press Frames are made in U.S.A., the hydraulic units are products from Taiwain.

* All our Shop Press Frames are made in U.S.A., the hydraulic units are products from Taiwain

	ess Si x W x						Working Height	Weight
30.00"	67.50"	87.50"	35.50"	14.88"	9	9.25"	7.25"-55.50"	991.00 lbs
30.00"	67.50"	87.50"	35.50"	14.88"	9	9.25"	7.25"-55.50"	1,048.00 lbs
30.00"	67.50"	89.50"	35.50"	14.88"	9	9.25"	7.25"-55.50"	1,015.05 lbs

1 ift OMEC



* All our Shop Press Frames are made in U.S.A., the hydraulic units are products from Taiwain

74

1 ift OMEC

Additional Information	Weight
For use with 25 Ton Shop Press	41.00 lbs
For use with 55 Ton Shop Press	80.00 lbs
-	1.92 lbs
-	7.87 lbs
For use with 25 Ton Shop Press	40.00 lbs
For use with 50 Ton Shop Press	64.00 lbs
For use with 100 Ton Shop Press	112.00 lbs
For use with 25 Ton Shop Press	70.00 lbs
For use with 50 Ton Shop Press	70.00 lbs
For use with 100 Ton Shop Press	70.00 lbs



- 78 Heavy Duty Pin Style Jack Stands
- 79 Transmission Jack

Dortu

Blackhawk Automotive Platinum Series offers high end, heavy duty equipment focused on longevity and ease of use. Product line is TAA compliant with manufacturing in Taiwan. All Blackhawk Automotive Platinum Series equipment strives to adhere to current ASME/PASE safety regulations. All Blackhawk Automotive offers up to a 5 year manufacturer warranty, please see warranty section for added information.

This photo is for marketing purposes only and does not directly reflect on how products should be used. Please refer to your products Owners Manuals for suggested uses.

Dro-LIII

0 7 7 7 7

C

30 TON



Platinum

ckhawk Automotive

77

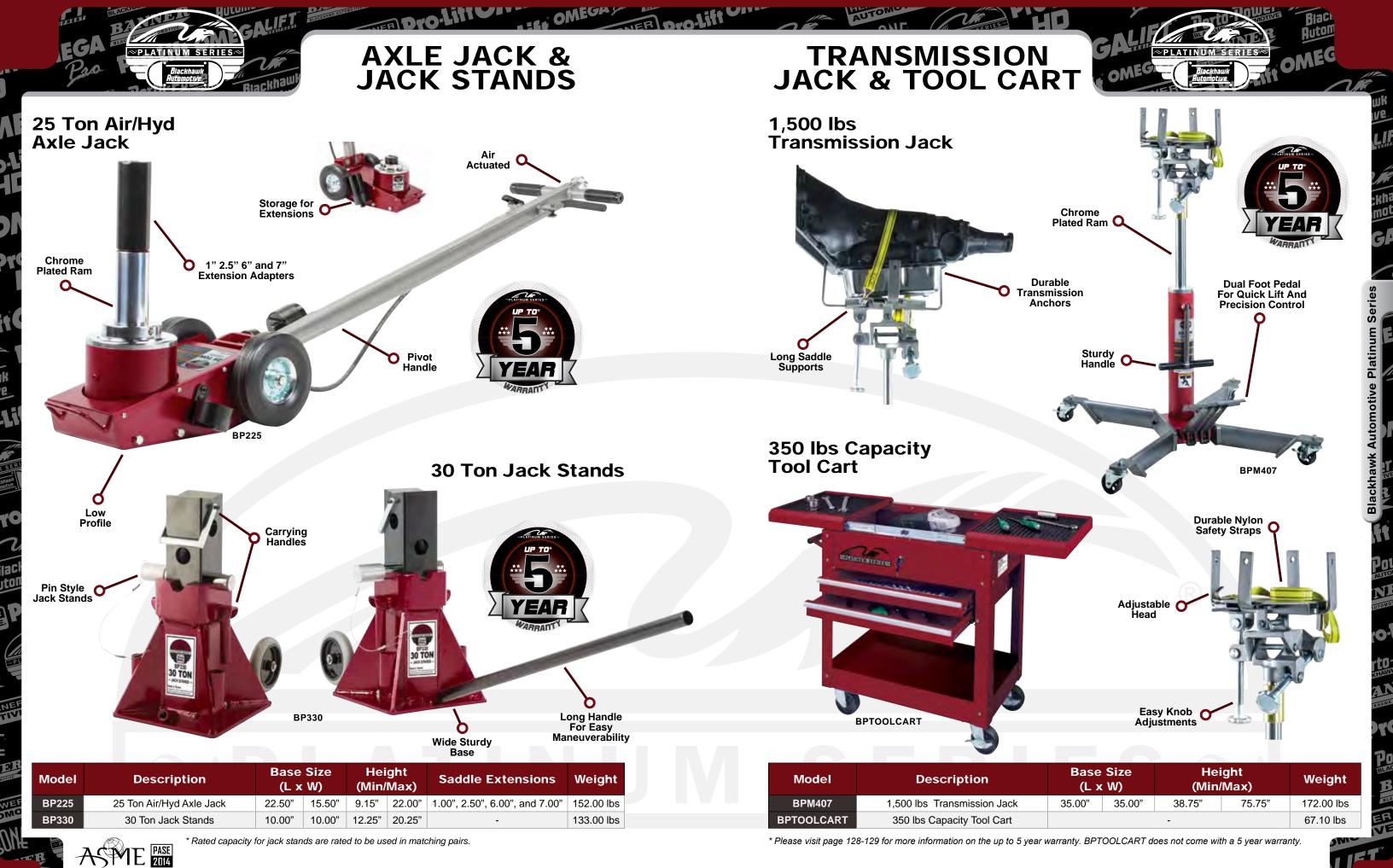
Lift OME -

Autome



Chapter Table of Contents

- 78 Air Hydraulic Axle Jack
- 79 Blackhawk Platinum Tool Cart



OTLU-ACKHAWK AUTOMOTIVE Lift OME CAL



- 82 Fast Lift Service Jacks
- 82 Low Profile Fast Lift Service
- 82 Fast Lift Service Jack/Jack
- 83 Long Chassis Service Jacks
- 83 Fast Lift Long Chassis Servi
- 84 Air Hydraulic Axle Jacks
- 85 Truck Ramps
- 85 Wheel Dolly
- 86 Standard Ratchet Jack Star
- 86 Fast Lift Jack Stands
- 87 High Life Jack Stands
- 87 Forklift Jack Stands
- 87 High Tonnage Pin Style Jack Stands
- 88 Manual Bottle Jacks
- 88 Manual Shorty Bottle Jacks
- 89 Air Hydraulic Spring Return Bottle Jack

Blackhawk Automotive offers alternative options of an import line of commercial quality lifting and shop equipment. The equipment is designed with patented, unique features and offers ease of usability and durability. With current ASME/PASE safety standards in mind when creating these products Blackhawk Automotive offers Affordable, Dependable, Quality product to the commercial market place. All Blackhawk Automotive offers a one year manufacturer warranty, please see warranty section for added information.

This photo is for marketing purposes only and does not directly reflect on how products should be used. Please refer to your products Owners Manuals for suggested uses.

TO-LIT

Fast Li

OME

Blackhawk

Chapter Table of Contents

	89	Air Hydraulic Bottle Jacks
e Jacks	89	Long Jacks
Stands Combo	90	Shop Press
S	91	Engine Crane
vice Jacks	92-93	Transmission Jacks
	93	Fuel Tank Adapter
	93	Floor Transmission Jacks
	94	Under Hoist
nds	94	High Reach Supplement Stand
	95	Engine Stand
	95	Clutch Jack


1 ift OMEN



* Except BH6023B * ASPIE PASE

LONG CHASSIS **SERVICE JACKS**

5-10 Ton Air/Hyd Fast Lift Long Chassis Jacks



Model	Description	Base Size (L x W)		Height (Min/Max)		Saddle Dia	Handle Length	Weight			
BH6051	5 Ton Air/Hyd Long Chassis Jack	57.00"	19.00"	7.00"	27.00"	6.00"	47.25"	244.00 lbs			
BH6011	10 Ton Air/Hyd Long Chassis Jack	55.00"	19.00"	6.75"	27.00"	7.33"	47.25"	430.00 lbs			
BH6057	5 Ton Long Chassis Jack	52.00"	17.13"	6.25"	21.00"	6.50"	40.00"	199.50 lbs			
BH6107	10 Ton Long Chassis Jack	51.50"	18.50"	7.00"	26.25"	5.88"	46.00"	299.00 lbs			
* The feet we	The fact redul is designed for no load lifting. Once the coddle has reached the lift point lifting by the handle										

* The foot pedal is designed for no load lifting. Once the saddle has reached the lift point, lifting by the handle is required for safe lifting.

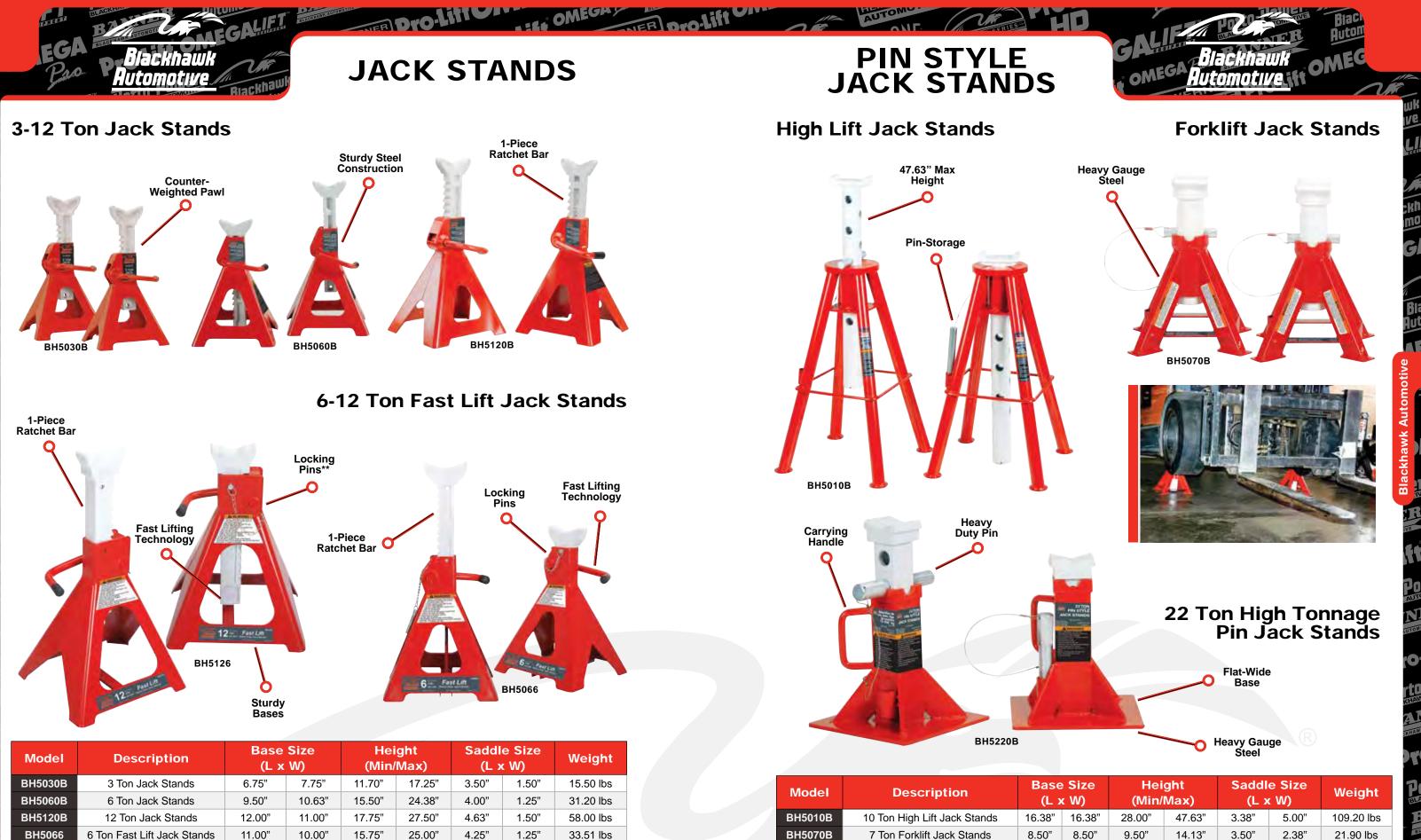




Herio.



. . .



^t Rated capacity for jack stands are rated to be used in matching pairs.

12.75"

14.75"

* ASME PASE **The locking pins are design to hold the ratchet bar in the down position for storing purposes, not to hold a load *** Excluding: BH5060B and BH5120B

30.25"

4.50"

1.80"

77.16 lbs

19.88"

BH5126

12 Ton Fast Lift Jack Stands

	e Size « W)	Heig (Min/			e Size (W)	Weight
16.38"	16.38"	28.00"	47.63"	3.38"	5.00"	109.20 lbs
8.50"	8.50"	9.50"	14.13"	3.50"	2.38"	21.90 lbs
9.75"	9.75"	12.00"	19.88"	3.13"	2.75"	64.90 lbs

Autome

* Rated capacity for jack stands are rated to be used in matching pairs.

NNEL

22 Ton High-Tonnage Jack Stands

BH5220B

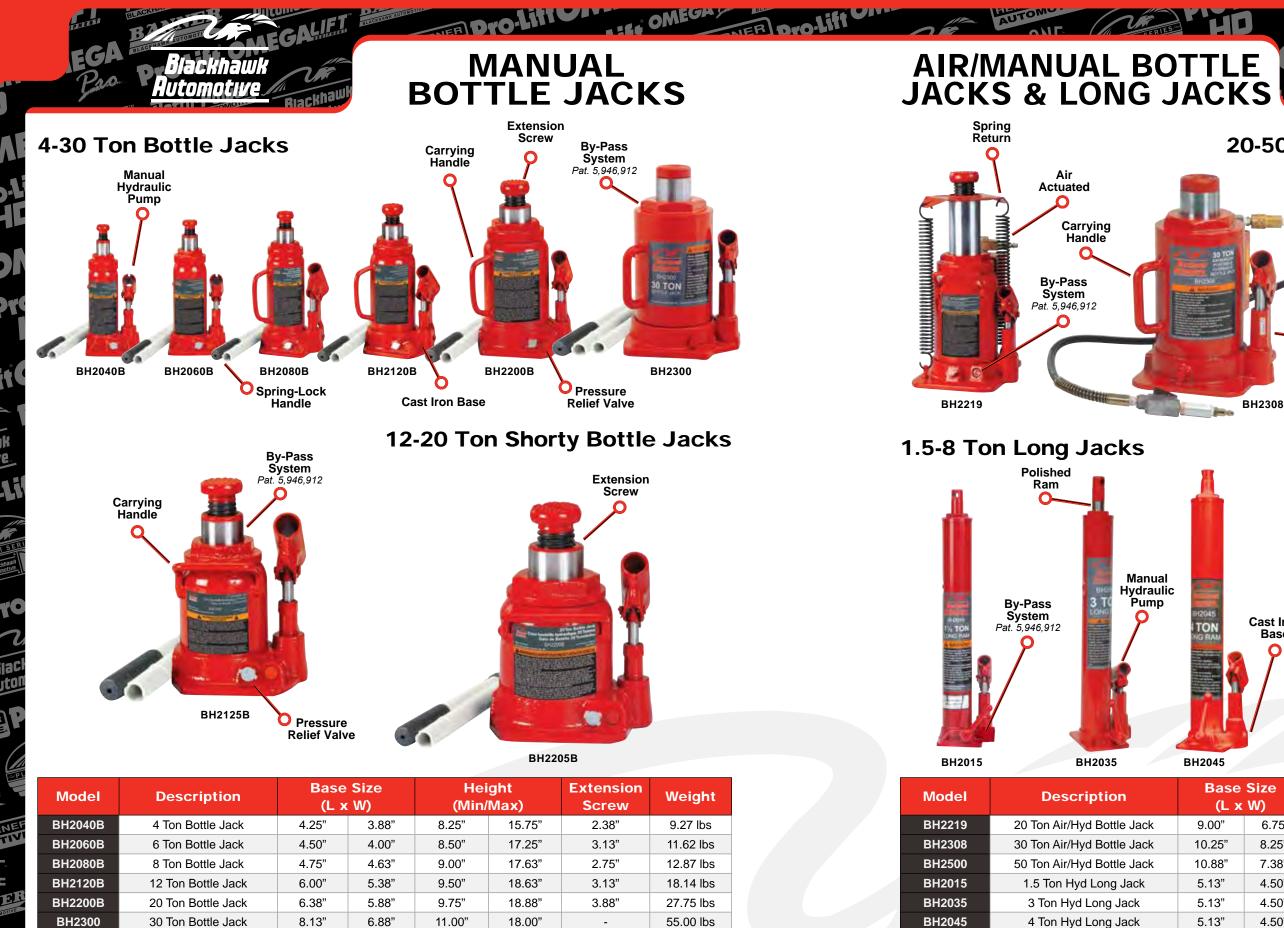
** Except BH5070B



I HEROMES



IET'



1.63"

1.75"

13.75 lbs

21.00 lbs

* Except all Long Jacks

BH2085

BH2081

BH2125B

BH2205B

12 Ton Shorty Bottle Jack

20 Ton Shorty Bottle Jack

ASME E

6.00"

6.38"

5.38"

5.88"

6.25"

6.50"

OI

11.13"

11.50"

8 Ton Hyd Long Jack

8 Ton Air/Hyd Long Jack



0.25"	8.25"	11.00"	18.13"	-	63.00 lbs
0.88"	7.38"	12.00"	19.00"	-	135.00 lbs
5.13"	4.50"	19.88"	35.25"	-	17.50 lbs
5.13"	4.50"	19.88"	35.25"	-	15.50 lbs
5.13"	4.50"	19.88"	35.25"	-	17.50 lbs
5.00"	4.75"	24.13"	43.25"	-	29.50 lbs
7.13"	5.00"	24.13"	43.25"	-	38.00 lbs

NNEL

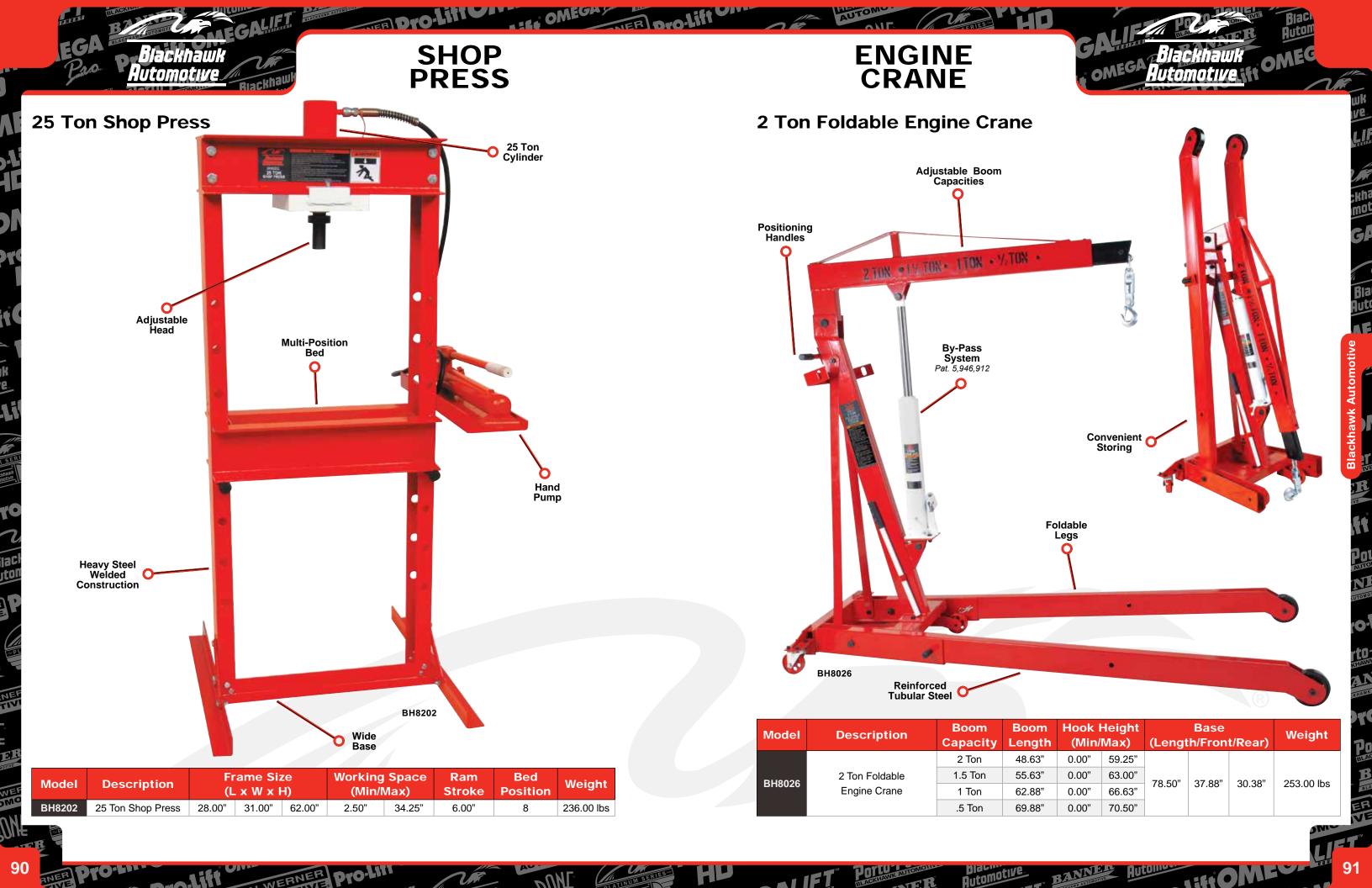
Autom



1 ift OME



e T



TO-LIP

Pro-Litt

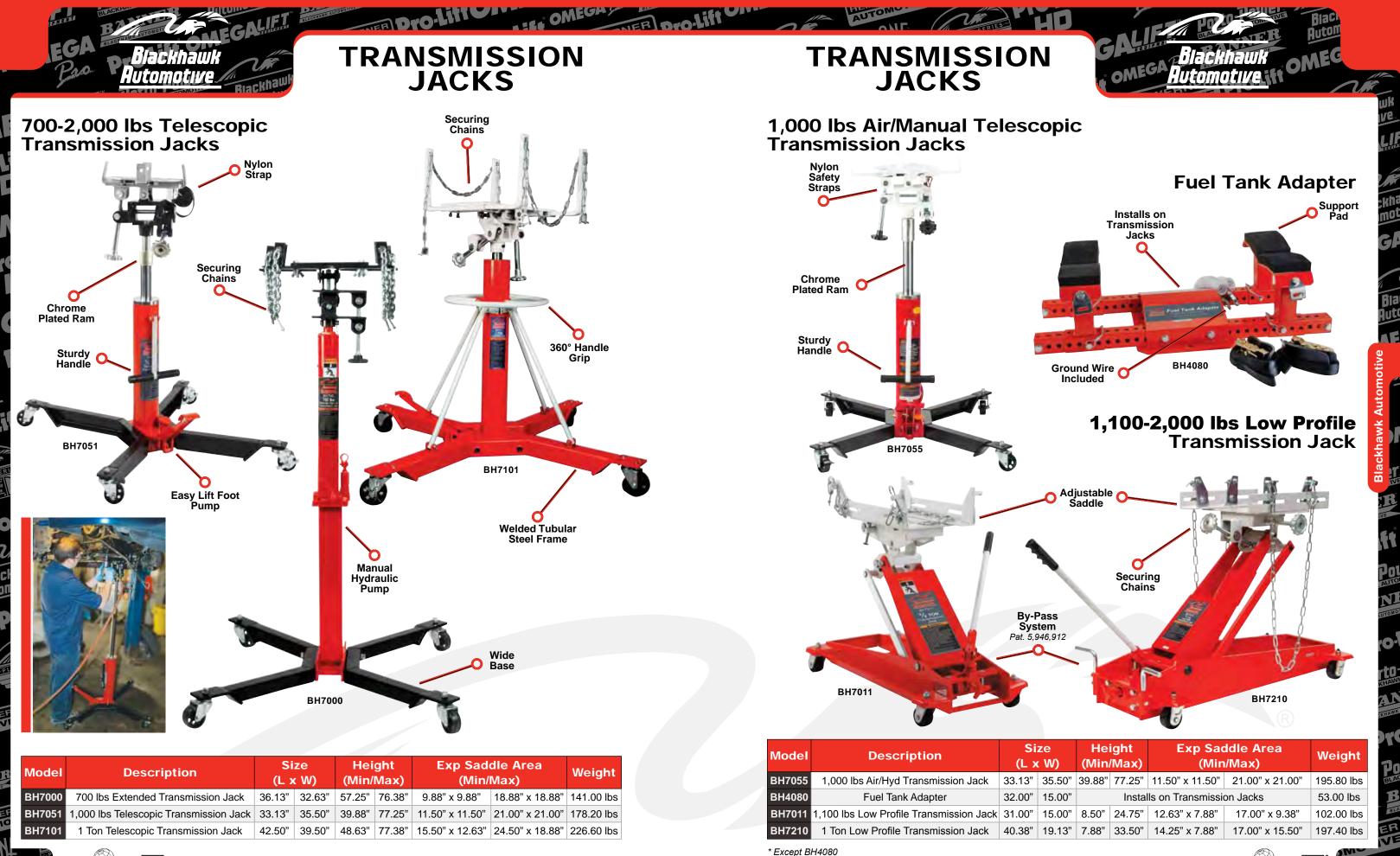
~UNI

In tu

91

Autome

NNEL

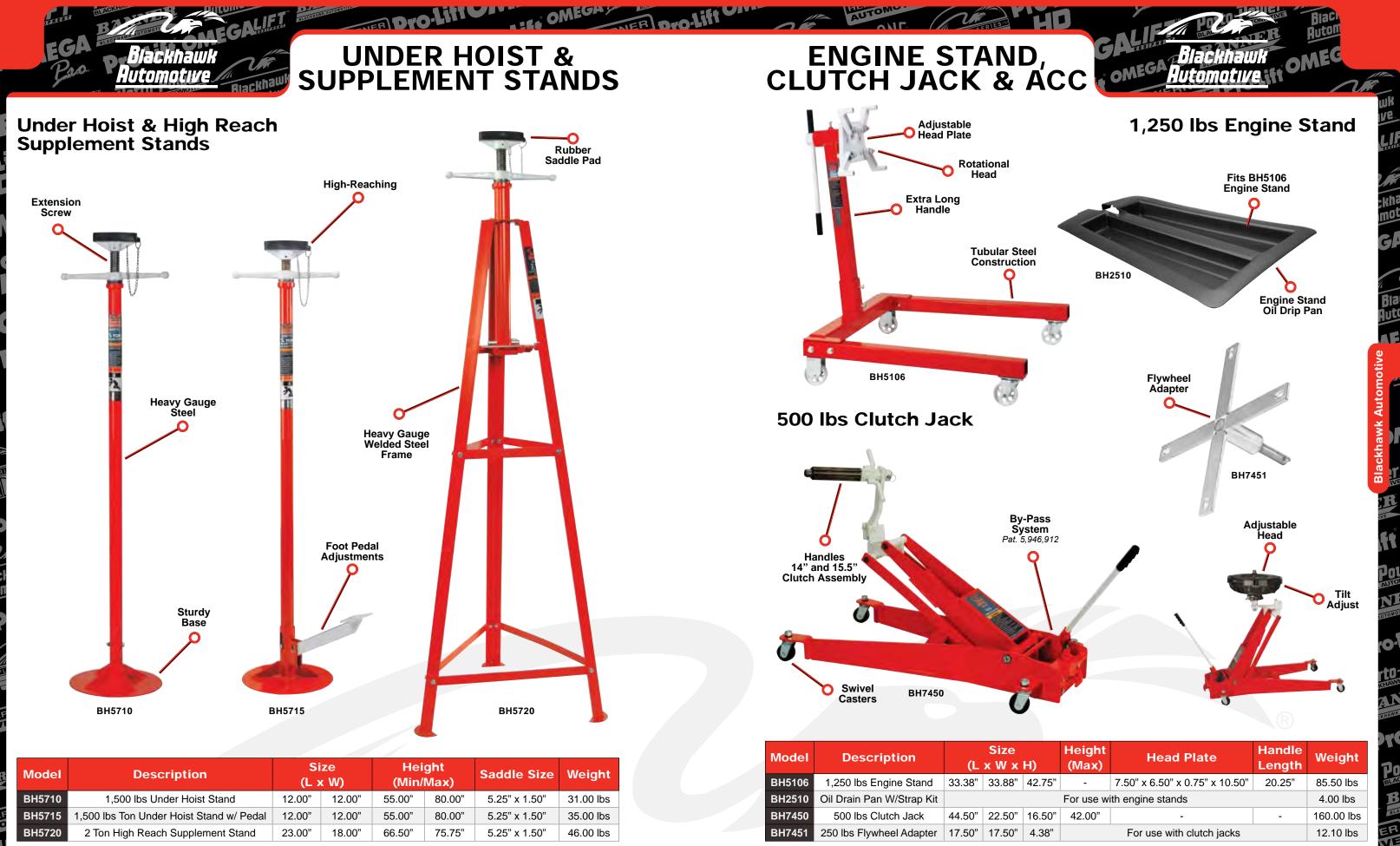


ASPIE PASE

10111

ASME PASE

16tOME



• F 104

10111

B‴	42.75″	-	7.50" x 6.50" x 0.75" x 10.50"	20.25″	85.50
	·	For use w	ith engine stands		4.00 l
)"	16.50"	42.00"	-	-	160.00
)"	4.38"		For use with clutch jacks		12.10

Autom

1 ifi OMEC



This photo is for marketing purposes only and does not directly reflect on how products should be used. Please refer to your products Owners Manuals for suggested uses.

Pro-Litt

771

Automou

POTLU

LitioME.

B



• - 11

10-111

99

1 ift OMES



OME

- 105 Flat Body Cylinder Kit 105 Flat Body Cylinder 106 Hydraulic Cylinders 107 Threaded Cylinders 107 Pull Cylinder 108 Manual Foot Pump Combos 109 Foot Pumps 110 Manual Hand Pumps 110 Air Hydraulic Hand Pump 111 Hydraulic Spreaders 111 Pull Posts and Accessories 112 Hose Accessories
- 113 Hooks and Chain Accessories

Porto-Power is the leading name in the automotive repair industry for body repair and hydraulic tools. Porto-Power's reputation is based on years of dependability, innovation and industry leading quality on a wide variety of body repair and frame straightening equipment.

16tOME

101

Please refer to your products

0111

and the second s

100

· E TH

Porto-Pouer® BLACKHAWK AUTOMOTIVE

Chapter Table of Contents

102-104 Body Repair Equipment Kits

113 Coupler Accessories



Letter	Model	Description
А	B65068	10 Ton Kit Blow-Mold Case
В	B65123	1000 lbs Spreader
С	B65162	27" Extension Tube
D	B65163	18" Extension Tube
Е	B65164	10" Extension Tube
F	B65165	4" Extension Tube
G	B65166	Wedge Head
Н	B65167	Serrated Saddle
I	B65168	Flat Base
J	B65169	Ram Toe
К	B65172	Plunger Toe
L	B65173	90° V-Base
М	B65179	Male Connector
Ν	B65180	Rubber Head
0	B65188	10 Ton Manual Hyd Hand Pump
Р	B65189	10 Ton Hyd Ram
Q	B65291	6 Feet Hose w/ Coupler
R	B69477	1/4" Female Half Coupler
S	B69478	1/4" Male Half Coupler



Model	Description	(
B65115	10 Ton Body Repair Equipment Kit	10,0



Pro-Lin

~UN

ER Dro-Lift OMEGA

BODY REPAIR EQUIPMENT

NER Dro-lift

٩	P			
Ľ	ъ	P	1	
Ι.	₽	2		

7.0711

103

1 ift OMEC



BODY REPAIR EQUIPMENT

L'OMEGI

FLAT BODY CYLINDERS/KIT

20 Ton Body Repair Equipment Kit

10

P

A PL

NEF

104

X• = 11

Letter Model Description	
A B65073 Wooden Chest	
B B65421 2 Speed Manual Hand Pump	
C B65581 Male Coupler, %" NPT	
D B65582 Female Coupler, 3/2" NPT	
E B65593 6 Feet Hose w/ Coupler	
F B65740 20 Ton Cylinder	
G B65760 3" Extension Tube	to Dourse Press
H B65762 5" Extension Tube	
I B65764 10" Extension Tube	Flat Body Cylinder
J B65766 18" Extension Tube	
K B65768 30" Extension Tube	
L B65770 Threaded Connector M	
M B65771 Serrated Saddle 9 H 6	
N B65772 V-Head G N B65041	
O B65773 Wedge Head Q Q Q Q Q Q Q Q Q Q Q Q Q Q Q Q Q Q Q	1-Deserve
P B65774 Ram Toe O	t Bady Cylinder
P B05774 Rain foe Q B65775 Chain Pull Plate R B65776 Threaded Coupling Cylinder	
R B65776 Threaded Coupling P Cylinder	
S B65778 Ram Base	
T B65779 Base Plunger	
U B97518 8 Feet Chain w/ Hook	
A Ton Flat Body Cylinde	1.63" Low- Profile Height
C Model Descriptio	n Stroke (Colla
Model Description Capacity (Pump/Ram) Ram (Closed H/Ext H/Area ²) Weight Each and a state of the state o	m Kit 0.24" 1.26"
B65041 20 Ton Body Repair Equipment Kit 10,000 PSI 20 Ton 11.77" 16.93" 5.14" 193.00 lbs B65140 4 Ton Flat Body Flat Bod	

Pro-Litt

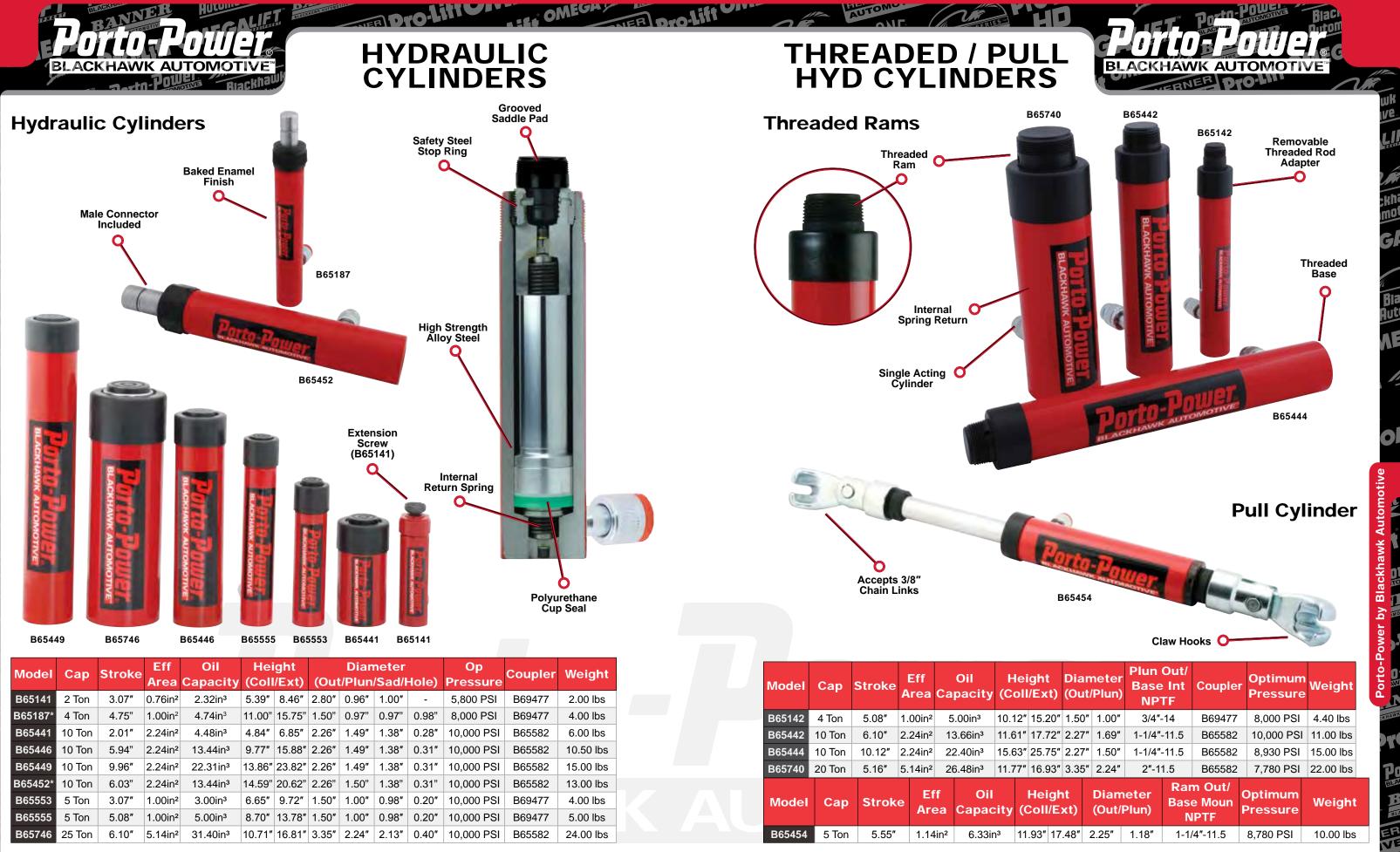
UK

PUN

*Model B65139 comes with four magnetic adapters and a carrying case.



Lift OMEC



* Both B65187 and B65452 come with a male connector for the use with extension tubes.

106

eight Diameter II/Ext) (Out/Plun)		Plun Out/ Base Int NPTF		Couple	Optimum Pressure	ש Weight				
"	15.2	20″	1.50)"	1.00″	3/4″-14		B69477	8,000 PSI	4.40 lbs
"	17.7	72″	2.27	.7" 1.69"		1-1/4"-11.5		B65582	10,000 PSI	11.00 lbs
"	25.7	75″	2.27	7"	1.50″	1-1/4"-11.5		B65582	8,930 PSI	15.00 lbs
"	16.9	93″	3.35	5″	2.24″	2″-1	1.5	B65582	7,780 PSI	22.00 lbs
Height Coll/Ex				Diam (Out/l		Base	n Out/ e Moun IPTF	Optimum Pressure	Weight	
1	.93″	17	.48″	2			4″-11.5	8,780 PSI	10.00 lbs	

HE OMES





B65424 Air Hyd Hand Pump

. 2 11

Capacity Pressure

10,000 PSI

36.60in³

Pressure

(Input/Output)

110-175 PSI 1/4"-18 3/8"-18 16.50 lbs

(Load/No Load)

61.00

0111

9.00

Anchor Pot With Chain

10 Ton Pulling Post Package

B93075

B93601B

	Size (L x W)		Stroke	Weight	
er	10.00″	2.50"	-	5.00 lbs	
oupler	8.54"	2.16"	3.50"	4.53 lbs	
	For use with Pull Posts, such as (B93601B)			32.00 lbs	
	3.13″	3.13″	-	6.00 lbs	
	Includes Pull Post, Chains, Pump, Hose, & Ram			200.00 lbs	

1ift OMES



B65590

ACCESSORIES

OMEG

B65594

B65593

R DrO

ACCESSORIES

B65281

Couplers

B65280





Model	Туре	Compatible Hose Size	Capacity	Weight
B65280	Complete Coupler Set	0.25" ID	4 Ton	0.50 lbs
B65281	Hose Half Coupler	0.25" ID	4 Ton	1.00 lbs
B65282	Ram Half Coupler	0.25" ID	4 Ton	0.10 lbs
B65580	Complete Coupler Set	0.38" ID	10 Ton	0.60 lbs
B65581	Hose Half Coupler	0.38" ID	10 Ton	0.20 lbs
B65582	Ram Half Coupler	0.38" ID	10 Ton	0.40 lbs

Hooks & Chains

Joru



Model	Туре	Length	Capacity	Weight
B97520	Double Grab Hook	-	10 Ton	3.00 lbs
B97661	Chain With Claw Hook	6 Feet	10 Ton	10.80 lbs
B97662	Chain With 2 Claw Hooks	6 Feet	10 Ton	12.00 lbs
B97691	Chain With Claw Hook	9 Feet	10 Ton	12.90 lbs
B97518	Chain With Grab Hook	8 Feet	20 Ton	23.00 lbs

B65290

Hoses





B65591

B65291

Model	Hose Length	Hose Size	Coupler	Connection	Weight
B65290	6 Feet	0.25" ID	-	1⁄4" NPTF	3.00 lbs
B65291	6 Feet	0.25" ID	Male (B69478)	1⁄4" NPTF	2.00 lbs
B65594	6 Feet	0.38" ID	-	³∕«" NPTF	2.00 lbs
B65590	10 Feet	0.38" ID	Male (B65581)	³∕₃" NPTF	4.00 lbs
B65591	10 Feet	0.25" ID	Male (B69478)	1⁄4" NPTF	4.00 lbs
B65593	6 Feet	0.38" ID	Male (B65581)	³∕8" NPTF	3.00 lbs

Reducer, Fitting, Bushing & Gauge



B65129

.271





Dro-Litt

B65132



-UN

				Model	
Model	Description	Connection	Weight	B97520	Dou
B65129	Reducer From 0.38" To 0.25"	-	0.50 lbs	B97661	Chain
B65131	Gauge Fitting	0.25" NPTF	0.60 lbs	B97662	Chain \
B65132	Bushing From 0.25" To 0.38"	-	0.60 lbs	B97691	Chain
B65782	4.00" Wet Gauge	0.25" NPTF	1.55 lbs	B97518	Chain





B65282



B65580

B65581



B65582

1 HOMES

Autom

OME

171

Dro-Lin

- 116 The Bone™ 116 The Bone-Ster™
- 117 The Tail Bone™
- 117 The Rough Rider™

Bone Creeper line is 100% made in the USA and has stood for quality and durability for well over 20 years. Strong, resilient the easiest maneuverability of any creeper in the market has made the Bone Creeper a mechanic's choice for over two decades. All Bone Creepers offers a one year manufacturer warranty on the board and casters, LIFETIME warranty on wheels; please see warranty section for added information.

1 ift OME

115

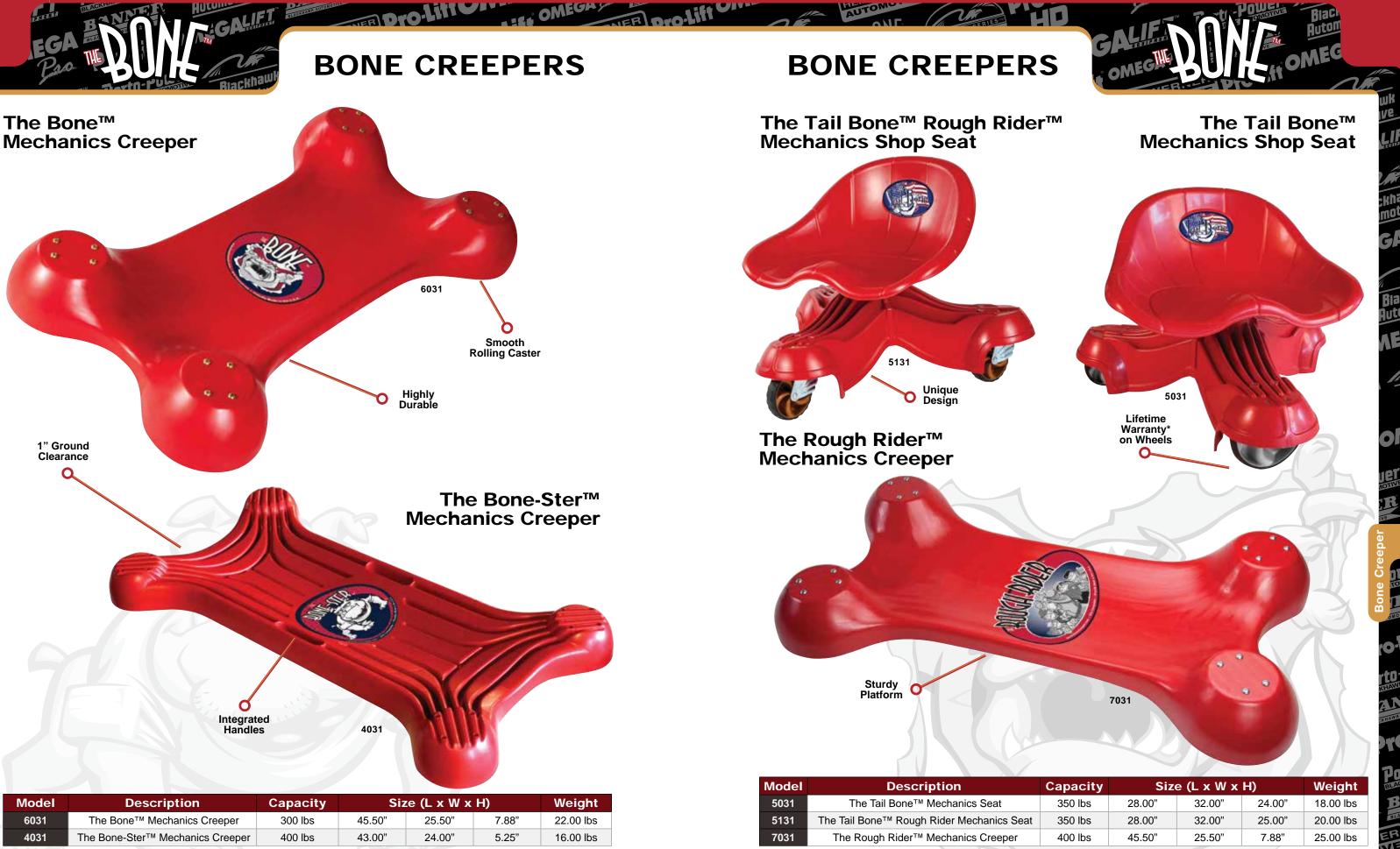


Chapter Table of Contents

- 117 The Tail Bone™ Rough Rider™







* Please visit page 128-129 for more information on the life time warranty on our Bone Creeper Wheels.

• = 11

MEY

- 120 Utility Lift

Pro-Lift HD products focus on the repair of outdoor equipment specifically towards ATV, UTV and Snowmobiles. Consumer and Professional grade lifts available to fit the need of all enthusiasts in this market place. All Pro-Lift HD equipment offers a one year manufacturer warranty; please see warranty section for added information.

Pro-Lift[®]HD

Chapter Table of Contents

120 Snowmobile Adapter 120 ATV/UTV Adapter 121 Heavy Duty Utility Lift 121 Large UTV Adapter



~UN

Packa	Weight		
56.50"	23.25"	6.75"	282.00 lbs
31.75"	19.00"	6.00"	44.00 lbs
39.25"	25.50"	6.00"	54.00 lbs
74.00"	38.50"	14.25"	484.00 lbs
68.00"	27.25"	5.50"	85.00 lbs
	56.50" 31.75" 39.25" 74.00"	(L W H) 56.50" 23.25" 31.75" 19.00" 39.25" 25.50" 74.00" 38.50"	56.50"23.25"6.75"31.75"19.00"6.00"39.25"25.50"6.00"74.00"38.50"14.25"

124 Lawn Mower Lifts 124 Push Mower Adapter 125 Heavy Duty Lawn Mower Lift

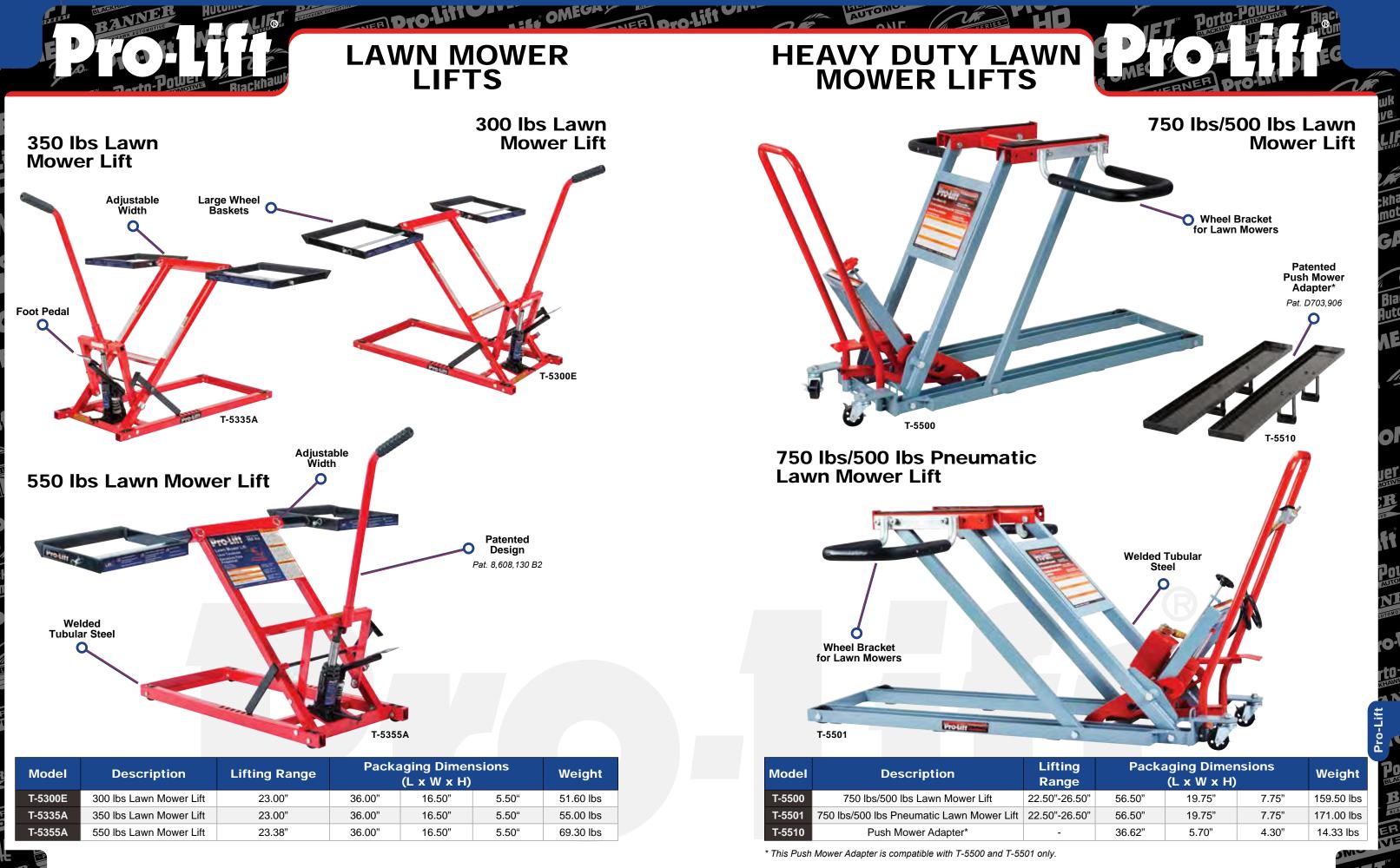
Pro-Lift products have consistently led the industry in quality and innovation. Designed after professional grade equipment standards, Pro-Lift equipment strive to meet current ASME/ PASE safety standards and is kept under close quality control standards from factory to your home. Our patented products provide a unique twist to your garage maintenance needs. All Pro-Lift equipment offers a one year manufacturer warranty; please see warranty section for added information.

123

Pro-Lift®

Chapter Table of Contents

125 Air Actuated Heavy Duty Lawn Mower Lift



• - -

125

1 ift OME



SAFETY MESSAGES

For Your Safety

NEVER use any equipment list in this catalog without first completely reading, understanding and following instructions AND safety precautions noted in you products manual. The warnings and/or safety messages listed below are NOT a complete list of warning. We insist that you read your product's owners manual thoroughly and keep your manual available for referencing throughout the life of your product.

Service Jacks and Jack Stands

Inspect before each use. Do not use if broken, bent, cracked, or damaged parts (including labels) are noted. Any jack that appears damaged in any way, operates abnormally or is missing parts, shall be removed from service immediately and the manufacturer notified. If you suspect that the jack was subjected to a shock load (a load dropped suddenly, unexpectedly upon it), immediately discontinue use until the jack has been checked by a factory authorized service center (contact distributor or manufacturer for list of Authorized Service Centers). It is recommended that an annual inspection be done by qualified personnel. Replace worn or damaged parts with Hein-Werner Authorized Replacement Parts only. Labels and owner's manuals are available from manufacturer. WARNING: Never use this jack as a standalone device. After lifting, immediately support the lifted vehicle with a pair of appropriately rated vehicle stands.

WARNING: Do not lift or carry jack by handle. Handle could dislodge and jack fall, resulting in possible injury or property damage.

WARNING: Lift only on areas of the vehicle as specified by the vehicle manufacturer.

WARNING: Never work on, under or around a load supported only by a hydraulic jack.

WARNING: Overloading may cause hydraulic system failure and sudden loss of load.

WARNING: Clear all tools and personnel before lowering vehicle. The further release valve (handle) is turned counter-clockwise, the faster the load will descend. Maintain control of the speed at which the load lowers at all times.

Cylinders/Rams and Bottle Jacks

Do not exceed rated capacities

Use only on hard level surface capable of sustaining the load Do not connect actuators to pumps with higher pressure ratings Always inspect hoses and connections for damage prior to use Keep hands and feet clear of work area Immediately after lifting, support the load with appropriate means

Use only manufacturer approved hydraulic fluid (when applicable)

No alterations shall be made to these products

Failure to heed these markings may result in injury and/or property damage

Hydraulic Pumps

READ AND UNDERSTAND ALL WARNINGS, INSTRUCTIONS AND OWNER'S MANUAL INFORMATION BEFORE ATTEMPTING TO USE THIS EQUIPMENT • Burst hazard exists if hose or connection pressure exceeds rated pressure. • Do not exceed the rated capacity of this device. Monitor pressure and load at all times. • Verify load with calibrated load cell and indicator, accurate pressure gauge or equivalent devices. • Inspect hoses and connections for damage prior to use. Never attempt to grasp a leaking pressurized hose. • Release the hydraulic pressure before disconnecting hoses or couplers, and before servicing the pump or accessory. • Immediately after lifting, support the load with appropriate means. Never rely on hydraulic pressure to support a load. • Wear protective clothing and eye protection that meets ANSI Z87.1 and OSHA standards when operating this equipment. • Ensure that the chosen application is stable to work on and around. • Do not subject the pump and its components to shock loads. • Do not connect to application which can return more oil to the reservoir than the pump reservoir can hold. • Ensure that the rated pressure of all applications and fittings be equal to or greater than the rated pressure of this pump. • Keep hydraulic equipment away from flames and heat. • No alterations shall be made to this device. • Failure to heed these warnings may result in personal injury as well as property damage.

For other more product related safety messages, please refer to the products Owners Manual. SFA Companies reserves the right to correct any error, inaccuracy, omissions or to updated contents of this catalog without notice.



Index - SFA Companies



4	OMEGA LIFT EQUIPMENT
6	Side Pump Bottle Jacks
7	Low Profile Side Pump Bottle Jacks
8	Toe Jacks
8	External Spring Return Air Bottle Jacks
9	In-Line Bottle Jacks
9	In-Line Low Profile Bottle Jacks
10	Air/Manual Hydraulic Bottle Jacks
11	High Tonnage Air/Manual Hydraulic Bottle Jack
12	Magic Lift™ Service Jacks
13	Low Profile Magic Lift™ Service Jacks
14	Aluminum Hybrid Service Jacks
15	Long Chassis Service Jacks
15	Air Hydraulic Long Chassis Service Jacks
18	Magic Lift™ Jack Stands
19	Standard Ratchet Style Jack Stands
20	Dual Locking Jack Stands
21 21	High Lift Jack Stands Forklift Jack Stands
22	
22	Auxiliary High Reach Stands Air Jack with Support Stand
23	All Jack with Support Stand
23	Low-Profile Axle Jack
23	Air Return Axle Jack
24	Axle Jack/Air Impact Wrench Combo
24	2 Stage Axle Jack
25	High Tonnage Axle Jacks
26	Telescopic Transmission Jacks
28	Floor Style Transmission Jacks
29	Clutch Jack
30	Engine Stand
30	Rotating Head Engine Stand
31	Engine Crane and Accessories
32	Long Jacks
33	Wheel Dollies
33	Car Dolly
33	Break Drum Handler
34	Body Repair Kits
35	Treadle Pumps
35	Low Profile Cylinder Kit
36	Bead Breaker
36	Bead Breaker Combo
36	Forklift Jack
20	

- 36 Oil Drain
- 37 **Truck Ramps**
- 37 Rolling Service Tray
- Shop Presses and Accessories 38
- 40 2-in-1 Z-Creeper
- 40 3-in-1 Low-Profile Z-Creeper
- 41 Plastic Molded Creepers
- 42 Low-Profile Creeper
- 42 2-in-1 Shop Seat/Stepping Stool

INDEX

Toolbox Show Seat Wheel Arm[™]

44 OMEGA PRO

42

43

46	Torque Wrenches
46	Preset Torque Wrench Set
47	Compact Air Impact Wrench
47	Heavy Duty Air Impact Wrench with Case
48	Omega Pro Tool Cart
48	95 Piece Drive Metric Socket Set
49	3-Fold EVA Pad with LED Light Strip
49	EVA Knee Pad
49	Mini Digital Tire Inflator
49	Digital Tire Inflator

50 HEIN-WERNER AUTOMOTIVE

- 52 Service Jacks 53 Long Chassis Service Jacks 54 Speed Pak[™] Air Hydraulic Service Jacks 55 Forklift Jack 55 Air Hydraulic Truck Jack 55 Air Jack and Stand 56 Truck Jacks 57 Vehicle Stands 57 High Reach Jack Stands 58 Heavy Duty Jack Stands 58 Forklift Jack Stands 59 End Lift 59 End Lift with Remote Operation 60 Wheel Lift System 62 Engine Crane and Accessories Engine Stands and Accessories Floor Style Transmission Jack Telescopic Transmission Jack
- Shop Presses and Accessories

BLACKHAWK AUTOMOTIVE PLATINUM SERIES 76

- 78 Air Hydraulic Axle Jack
- 78 Heavy Duty Pin Style Jack Stands
- 79 **Transmission Jack**
- 79 Blackhawk Platinum Tool Cart

INDEX

BLACKHAWK AUTOMOTIVE 80

- Fast Lift Service Jacks
- 82 Low Profile Fast Lift Service Jacks
- 82 Fast Lift Service Jack/Jack Stands Combo
- 83 Long Chassis Service Jacks
- 83 Fast Lift Long Chassis Service Jacks
- 84 Air Hydraulic Axle Jacks
- 85 Truck Ramps

82

- 85 Wheel Dolly
- 86 Standard Ratchet Jack Stands
- 86 Fast Lift Jack Stands
- 87 High Life Jack Stands
- 87 Forklift Jack Stands
- High Tonnage Pin Style Jack Stands 87
- 88 Manual Bottle Jacks
- 88 Manual Shorty Bottle Jacks 89
 - Air Hydraulic Spring Return Bottle Jack
- 89 Air Hydraulic Bottle Jacks
- 89 Long Jacks
- 90 Shop Press 91
 - **Engine Crane**
- 92 **Transmission Jacks** Fuel Tank Adapter
- 93 Floor Transmission Jacks
- 93
- 94 Under Hoist
- 94 High Reach Supplement Stand
- 95 Engine Stand
- 95 Clutch Jack

BANNER 96

- 98 Fast Lift Service Jack
- 98 Service Jack
- 99 Service Jack/Jack Stand Combo
- 99 Foldable Z-Creeper

100 PORTO-POWER

- Body Repair Equipment Kits 102
- Flat Body Cylinder Kit 105
- Flat Body Cylinder 105
- 106 Hydraulic Cylinders
- Threaded Cylinders 107
- Pull Cylinder 107
- Manual Foot Pump Combos 108
- 108 Foot Pumps
- 110 Manual Hand Pumps
- 110 Air Hydraulic Hand Pump

- 64 66
 - 66
 - 67 Wheel Dolly

68

111 Hvdraulic Spreaders

- 111 Pull Posts and Accessories
- 112 Hose Accessories
- 113 **Coupler Accessories**
- 113 Hooks and Chain Accessories

BONE CREEPER™ 114

- The Bone™ 116
- 116 The Bone-Ster™
- 117 The Tail Bone[™] Rough Rider[™] Seat
- 117 The Tail Bone™
- The Rough Rider™ 117

PRO-LIFT HD 118

- 120 Utility Lift
- 120 Snowmobile Adapter
- 120 ATV/UTV Adapter
- 121 Heavy Duty Utility Lift
- 121 Large UTV Adapter

122 PRO-LIFT

- 124 Lawn Mower Lifts
- 125 Heavy Duty Lawn Mower Lift
- 125 Air Actuated Heavy Duty Lawn Mower Lift
- 125 Push Mower Adapter

126 WARRANTY INFORMATION

- 126 Omega Lift Equipment[™] Warranties
- 126 Hein-Werner[™] Warranties
- 127 Blackhawk Platinum Automotive Warranties
- 127 Blackhawk Automotive Warranties

128 RESOURCES

- 128 About Us
- 128 Contact Us
- 128 Photo Credits
- Safety Messages 129
- 130 Catalog Index

Learn more about dollies and movers we have.

Index - SFA Companies