PRODUCT INFORMATION

Description 12-24V DOT LED High & Low Beam

Heated Headlight with Black Inner Bezel

- Single Light

 Height
 176.53 mm / 6.95 in

 Width
 176.53 mm / 6.95 in

 Depth
 99.82 mm / 3.93 in

Shape Round

Outer Lens Material Polycarbonate

Outer Lens ColorClearHousing MaterialAluminumHousing ColorGreyBezel ColorBlack

Retrofits 2D1 "PAR56" or 7" round headlights

Minimum Operating -40 °C / -40 °F

Temperature

Maximum Operating 65 °C / 149 °F

Temperature

Connector or Wiring H4

Mating ConnectorH4 AMP#172615-2Product Weight2.31 lbs / 1.05 kgsShipping Weight3.35 lbs / 1.52 kgs

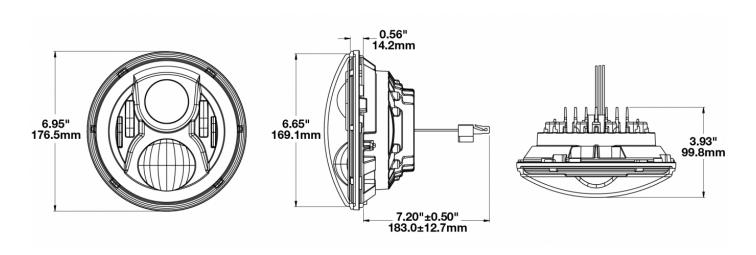








PRODUCT DIMENSIONS



ELECTRICAL SPECIFICATIONS

Input Voltage12-24V DCOperating Voltage9-32V DC

Transient Spike Protection 150V Peak @ 1 HZ-100 Pulses

Black WireGroundYellow WireLow BeamWhite WireHigh Beam

Current Draw 4.20A @ 12V DC (High Beam)

2.00A @ 12V DC (Low Beam) 2.30A @ 24V DC (High Beam) 1.10A @ 24V DC (Low Beam)



REGULATORY STANDARDS COMPLIANCE









Buy America Standards FMVSS 108 Table XIX IEC IP67 Eco Friendly
FMVSS 108 Table XVIII
Tested to ECE Reg. 10
(Radiated Emissions only)

PHOTOMETRIC SPECIFICATIONS

Raw Lumen Output 3,200 (High Beam); 1,770 (Low

Beam

Effective Lumen 1,260 (High Beam); 750 (Low Beam)

Output

Candela Output 54,000 (High Beam) 35,003 (Low

Beam) 5000 K

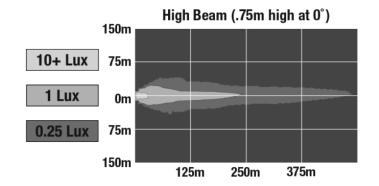
Nominal LED Color

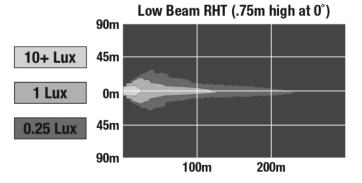
Temperature

Beam Pattern(s) Forward Lighting - High Beam

(DOT)

Forward Lighting - Low Beam (DOT)







APPLICATIONS

















ADDITIONAL INFORMATION

This light has been updated with Dual Burn™ high beam optics.

This technology combines your high and low beam when turning on your high beam, providing the driver with both widespread visibility along with a powerful punch of light down the road.



LOW BEAM



STANDARD HIGH BEAM



DUAL BURN™ HIGH BEAM

Installation:

Headlight must be securely mounted and properly aimed such that the beam pattern cut off line complies with all applicable regulations. If you are not familiar with the legal requirements for aiming your headlights, please see a professional service provider. We recommend that headlights are aimed with a headlight aiming system for proper alignment.



ACCESSORIES



<u>Part Number</u> <u>8000381</u>

H4/H4 Anti-Flicker Harness for J.W. Speaker LED headlights



<u>Part Number</u> 3156351

Mounting Ring Kit for 7" Round (PAR56) Headlights



<u>Part Number</u> <u>3156561</u>

Panel Mount Bucket Assembly for 8700 Evolution & 8710 Series



<u>Part Number</u> <u>3266081</u>

Jumper Harness H4/H13 for 8700 Evolution & 8710 Series



Part Number 8000311

Anti-Flicker Harness H4/H13 for 8700 Evolution Series Headlights



Part Number 8200411

Wire Harness H4 for 7" Round (PAR56) Headlights

RELATED PRODUCTS



<u>Part Number</u> <u>0552751</u>

12-24V ECE LED LHT High & Low Beam Headlight with FP, DRL, Black Inner Bezel -Single Light



<u>Part Number</u> 0552761

12-24V ECE LED RHT High & Low Beam Headlight with FP, DRL, Black Inner Bezel -Single Light



Part Number 0553311

12-24V ECE LED LHT High & Low Beam Headlight with FP, DRL, Chrome Inner Bezel -Single Light



<u>Part Number</u> 0553321

12-24V ECE LED RHT High & Low Beam Headlight with FP, DRL, Chrome Inner Bezel -Single Light



<u>Part Number</u> 0554941

12-24V DOT LED High & Low Beam Headlight with Black Inner Bezel -Single Light



Part Number 0554961

12-24V DOT LED High & Low Beam Headlight with Chrome Inner Bezel - Single Light



Part Number 0554981

12-24V DOT LED High & Low Beam Headlight with Black Inner Bezel & Mounting Ring -Single Light



<u>Part Number</u> 0554991

12-24V DOT LED High & Low Beam Headlight with Chrome Inner Bezel & Mounting Ring - Single Light

