
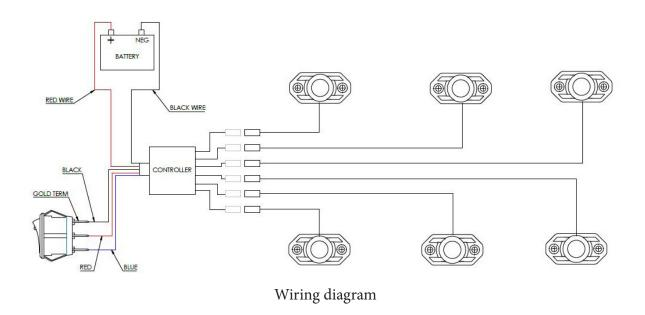


## KC 339: C-SERIES RGB LED ROCK LIGHT KIT





- 3. After connecting the lights to the car, install the KC LED RGB controller mobile app on the Google Play Store, and Apple App store. For Android or iOS
- 4. Turn on Blue Tooth for your mobile phone.
- 5. Open the KC LED RGB controller mobile application. Once opened, you can control the Rocklights with your phone. The following pages will guide you trhough teh different mobile app functions.

## Contents Of Rock Light Kit



A. Switch





B. Waterproof control box and connectors

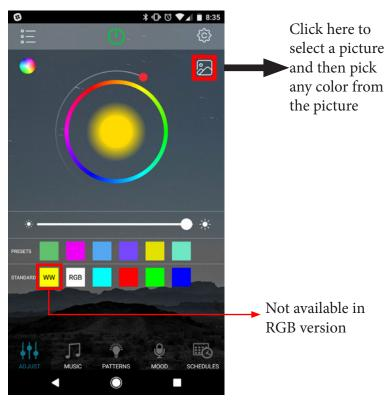


C. 6 splitters, avoiding compicated wire connection

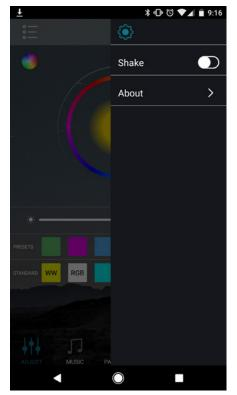


D. 4pcs 3.5 meter + 2pcs 5 meter input wire and 2 meter switch connector wire

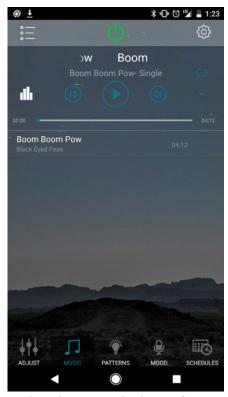
## **App Functions**



Controls RGB Colors



Set color by movement (of phone)



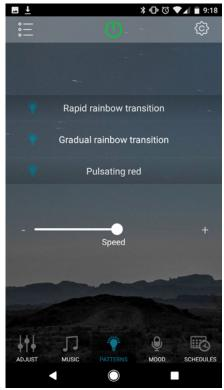
Lights change to the beat of your downloaded music



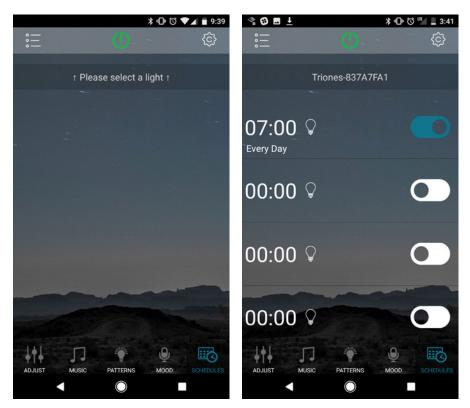
Pick color from Picture/ Photo



Microphone Controller( Variable light functions by input from you mobile device's microphone)



Configure the rate of transition or type of change.



Click the Alarm and set time when you want the light on/off.