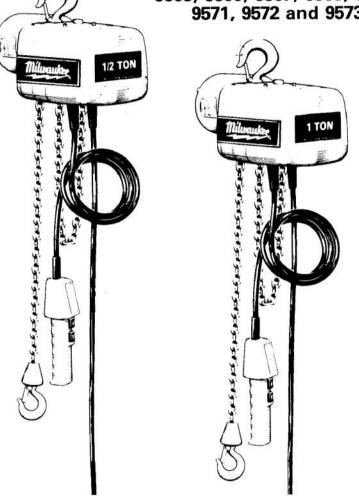
**54-02-1200** 

			Ke	e e
M	1/1	للالل		
11	W		nk3	ıstar
	1/2			•

	REVISED BULLETIN	
DATE CODE 486		

# SERVICE PARTS LIST

CATALOG NO. 9560, 9561, 9562, 9565, 9566, 9567, 9568, 9570, 9571, 9572 and 9573







MILWAUKEE ELECTRIC TOOL CORPORATION
13135 WEST LISBON ROAD, BROOKFIELD, WISCONSIN 53005

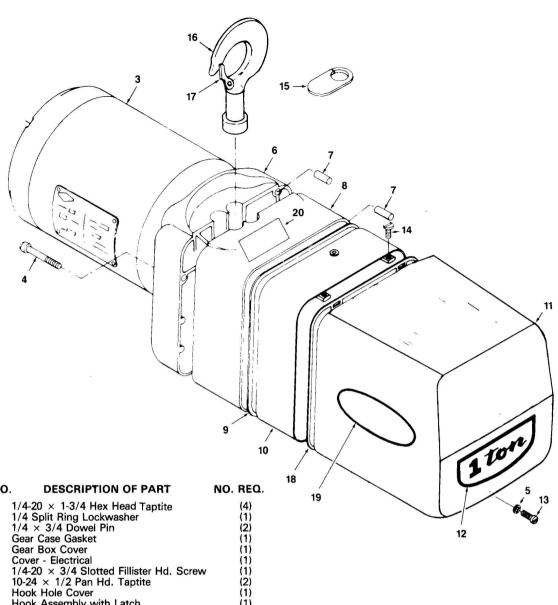
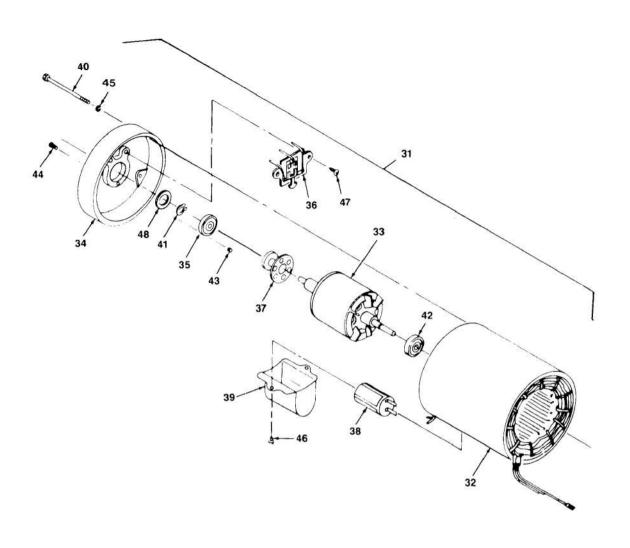


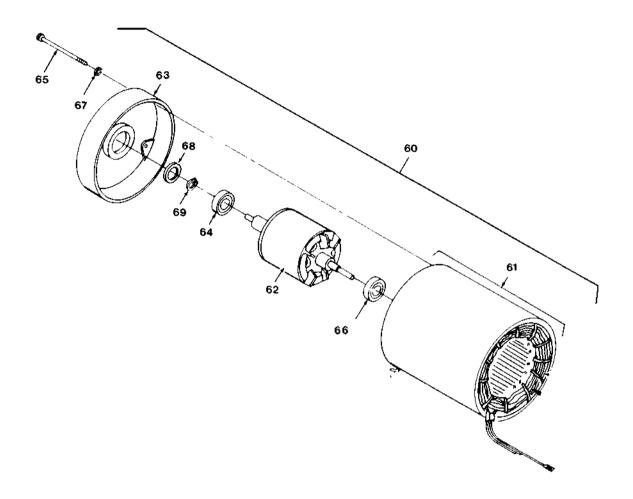
FIG.	PART N	O. DESCRIPTION OF PART	NO. REO
4	06-95-5655	1/4-20 × 1-3/4 Hex Head Taptite	(4)
	06-97-4000	1/4 Split Ring Lockwasher	(1)
	06-65-3515	1/4 × 3/4 Dowel Pin	(2)
	43-44-0820	Gear Case Gasket	(1)
	42-92-0665	Gear Box Cover	(1)
	22-68-0220	Cover - Electrical	(1)
	06-95-0326 06-95-0338	1/4-20 × 3/4 Slotted Fillister Hd. Screw	(1)
	42-92-0670	10-24 × 1/2 Pan Hd. Taptite Hook Hole Cover	(2) (1)
	14-36-0140	Hook Assembly with Latch	(1)
	14-47-0590	Latch Kit	(1)
	43-44-0830	Cover Gasket	(1)
	10-37-0070	Milwaukee Label	(2)
	10-98-6590	Warning Label	(1)
		For Catalog No. 9560, 9561 & 9562	
2	23-30-0210	1/2 HP 115/230V 60 HZ Motor	(1)
	43-76-0470	Sheave Housing	(1)
	43-76-0480	Gear Housing	(1)
	10-37-0040	1/2 Ton Capacity Label	(1)
-	10 07, 00 10	For Catalog No. 9565, 9567, 9568	117
3	23-30-0220	1 HP 115/230V, 60 HZ Motor	(1)
	43-76-0510	Sheave Housing	(1)
8	43-76-0490	Gear Housing	(1)
12	10-37-0050	1 Ton Capacity Label	(1)
		For Catalog No. 9566	
3	23-30-0230	1 HP 230/460 V. 3 Phase Motor	(1)
6	43-76-0510	Sheave Housing	(1)
	43-76-0490	Gear Housing	(1)
2	10-38-0050	1 Ton Capacity Label	(1)
		For Catalog No. 9570, 9572 & 9573	
3	23-30-0220	1 HP 115/230 V. 60 HZ Motor	(1)
	43-76-0510	Sheave Housing	(1)
	43-76-0490	Gear Housing	(1)
	10-37-0060	2 Ton Capacity Label	(1)
		For Catalog No. 9571	
3	23-30-0230	1 HP 230/460 V. 3 Phase Motor	(1)
	43-76-0510	Sheave Housing	(1)
	43-76-0490	Gear Housing	(1)
12	10-37-0060	2 Ton Capacity Label	(1)
-	.0 07 0000	- 15.1 Supporty Euro	



## **LEESON MOTOR**

## **DOERR MOTOR**

FIG.	PART NO.	DESCRIPTION OF PART	NO.	REQ.	FIG.	PART NO.	DESCRIPTION OF PART N	O. REQ.
32		Not Available			32		Not Available	
33		Not Available			33		Not Available	
	45-12-0420	End Shield		(1)	1073,707	45-12-0410	End Shield	(1)
35	02-04-1745	Ball Bearing		(1)	35	02-04-1745	Ball Bearing	(1)
36	23-66-1640	Stationary Switch		(1)		23-66-1635	Stationary Switch	(1)
37	23-66-1645	Rotating Switch		(1)	37	23-66-1645	Rotating Switch	(1)
41	34-60-1250	Retaining Ring		(1)		22-68-0230	Capacitor Cover	(1)
42	02-04-1701	Ball Bearing		(1)	41	34-60-1250	Retaining Ring	(1)
	06-97-3500	#10 Split Ring Lock Washer		(4)		02-04-1701	Ball Bearing	(1)
	06-81-4564	#8-32 × 3/8 Round Hd. Machine Screw	,	(2)		06-81-3150	#10-32 × 3/8 Hex Hd. Screw	(1)
47	06-81-4570	#8-32 × 3/8 Round Hd. Machine Screw		(2)			#10 Split Ring Lock Washer	(4)
48	45-88-8130	Shim Washer		(1)		06-81-4564	#8-32 × 5/16 Round Hd. Machine Screw	(2)
	10 00 0100	Sillin Fraction		9.4		06-81-4553	#6-32 × 3/8 Round Hd. Machine Screw	(2)
		For Catalog No. 9560, 9561 & 9562				45-88-8120	Shim Washer	(1)
31	23-30-0210	1/2 HP 115/230 V 60 HZ Motor		(1)	10	10 00 0120	Shiin Washer	
38	22-33-0370			(1)			For Catalog No. 9560, 9561 & 9562	
39	22-68-0240			(1)	21		1/2 HP 115/230V 60 HZ Motor	(1)
40	06-81-3164	#10-32 × 7-3/8 Hex Head Screw		(4)	31	23-30-0210		(1)
40	00-01-3104	# 10-32 A 7-3/6 HEX HEAD SCIEVY		(4)		22-33-0360	Capacitor 375 Mfd 125 Vac	(1)
	For Cata	alog No. 9565, 9567, 9568, 9570, 9572 & 9	573		40	06-81-3162	#10-32 × 7-1/4 Hex Hd. Screw	(4)
21			3/3	(1)		For Catal	og No. 9565, 9567, 9568, 9570, 9572 & 9573	2
31	23-30-0220	1 HP 115/230 V. 60 HZ Motor		(1)				
38	22-33-0390			(1)	31	23-30-0220	1 HP 115/230 V 60 HZ Motor	(1)
39	22-68-0250			(1)	38	22-33-0380	Capacitor 455 Mfd 125 Vac	(1)
40	06-81-3168	#10-32 × 8-7/8 Hex Head Screw Items Not Shown		(4)	40	06-81-3166	#10-32 × 8-3/4 Hex Hd. Screw	(4)
	42-36-1620	Stationary Switch Mounting Bracket		(1)				



### **LEESON MOTOR**

### **DOERR MOTOR**

FIG.	. PART NO.	. DESCRIPTION OF PART	NO. REQ.	FIG.	PART NO	DESCRIPTION OF PART	NO. REQ.
60 61 62		1 HP 230/460 V, 3 Phase Motor Not Available Not Available	(1)	60 61 62	23-30-0230	1 HP 230/460 V 3 Phase Motor Not Available Not Available	(1)
63 64 65	45-12-0440 02-04-1745 06-81-3160	End Shield Ball Bearing #10-32 × 8-3/4 Hex Hd. Screw	(1) (1) (4)	63 64	45-12-0430 02-04-1745 06-81-3162	Rod Available End Shield Ball Bearing #10-32 × 7-1/4 Hex Hd. Screw	(1) (1) (4)
67	06-97-3500	Ball Bearing #10 Split Ring Lock Washer Shim Washer	(1) (4) (1)	66 67	02-04-1701 06-97-3500	Ball Bearing #10 Split Ring Lock Washer Shim Washer	(1) (4) (1)

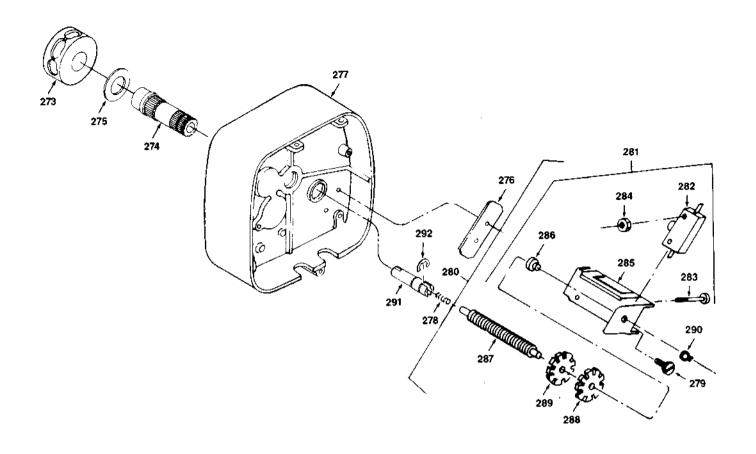


FIG.	PART NO.	DESCRIPTION OF PART N	D. REQ.
274	36-50-0010	Load Shaft Assembly	(1)
	45-36-1340	Chain Spacer	(ii)
276	43-86-0130	Insulator	(1)
277	42-92-0665	Gear Box Cover	(1)
278	40-50-8090	Spring	(1)
279	06-95-0326	#10 - 24 × 3/8 Thread Forming Taptite Sci	rew (2)
	14-73-0210	Limit Switch & Shaft (Incl. Fig. 281 to 290)	(1)
	14-78-0340	Limit Switch Assy. (Incl. Fig. 282 to 286)	(1)
	23-66-1550	Switch	(2)
	06-81-0725	#6-32 × 1 Fillister Head	(4)
	06-57-6059	#6 - 32 Locknut	(4)
	23-66-1555	Limit Switch	(1)
	42-40-0910	Bushing	(1)
	45-08-0280	Limit Switch Shaft	(1)
	44-40-0635	Limit Switch Nut - Red	(1)
	44-40-0640	Limit Switch Nut - Green	(1)
	34-60-0510	Retaining Ring	(1)
	45-08-0290	Limit Switch Stud Shaft	(1)
292	34-60-2470	E Ring	(1)
	F	For Catalog No. 9560, 9561 & 9562	
273	45-11-0110	Load Sheave	(1)
	F	Ontales No. OFOE OFOE OFOE OFOE	
	For	r Catalog No. 9565, 9566, 9567, 9568	
		9570, 9571, 9672 & 9573	
273	45-11-0120	Load Sheave	{1}
		•	

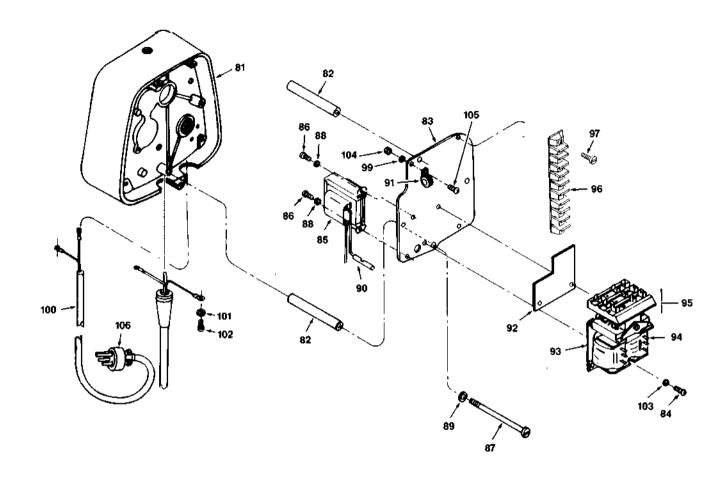
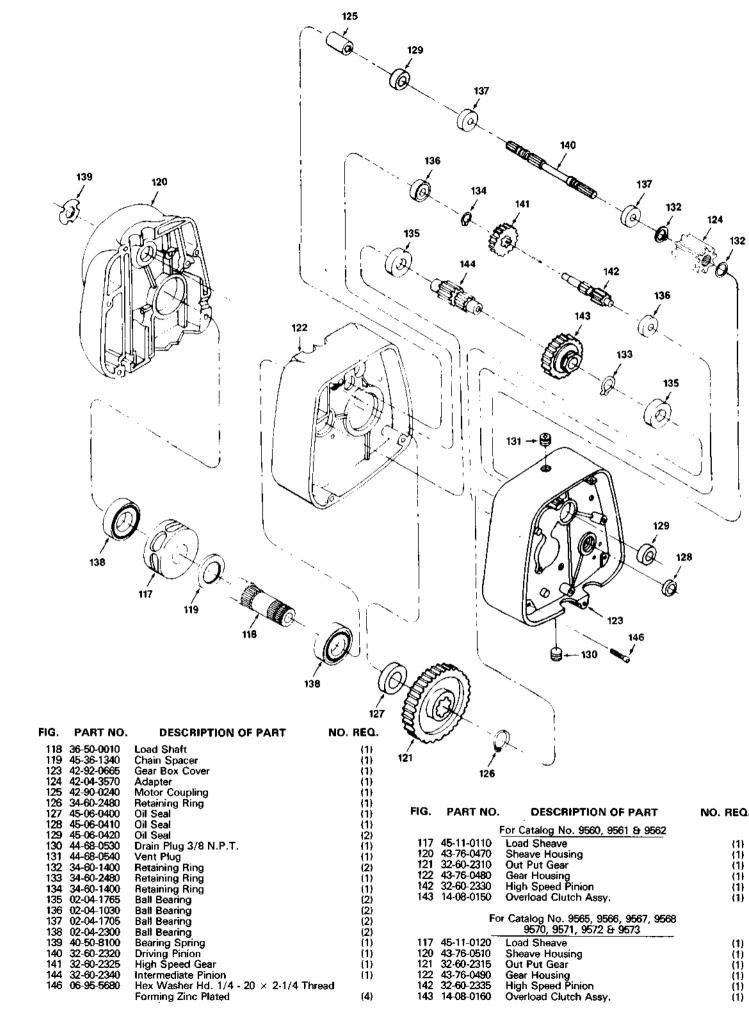
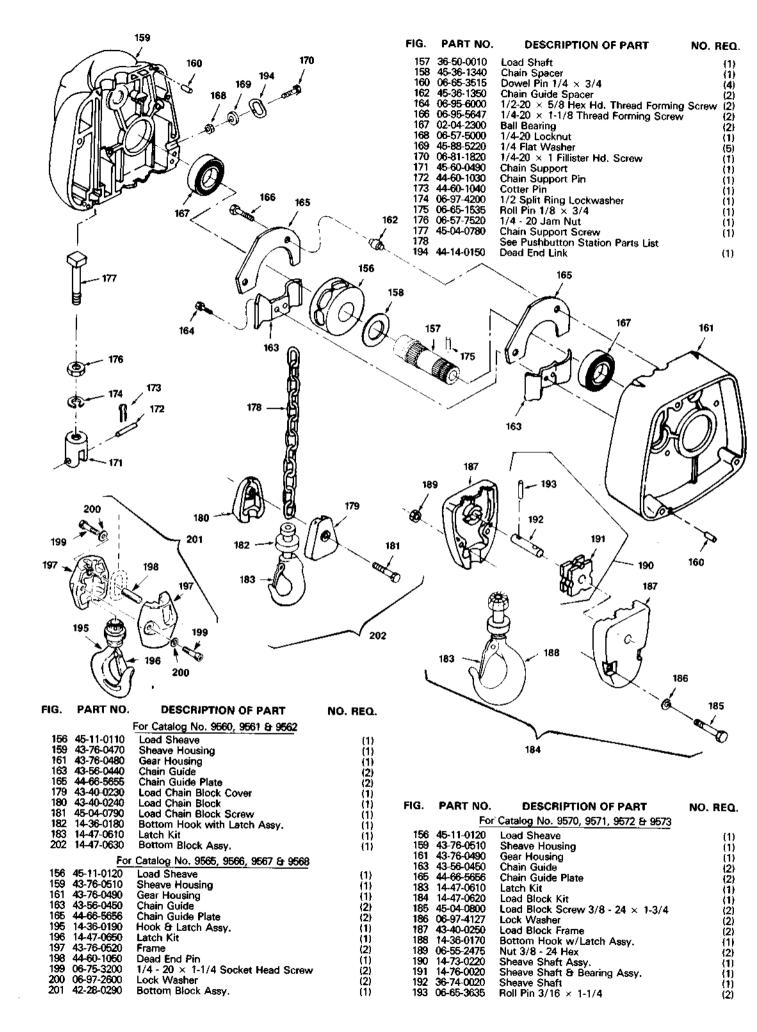
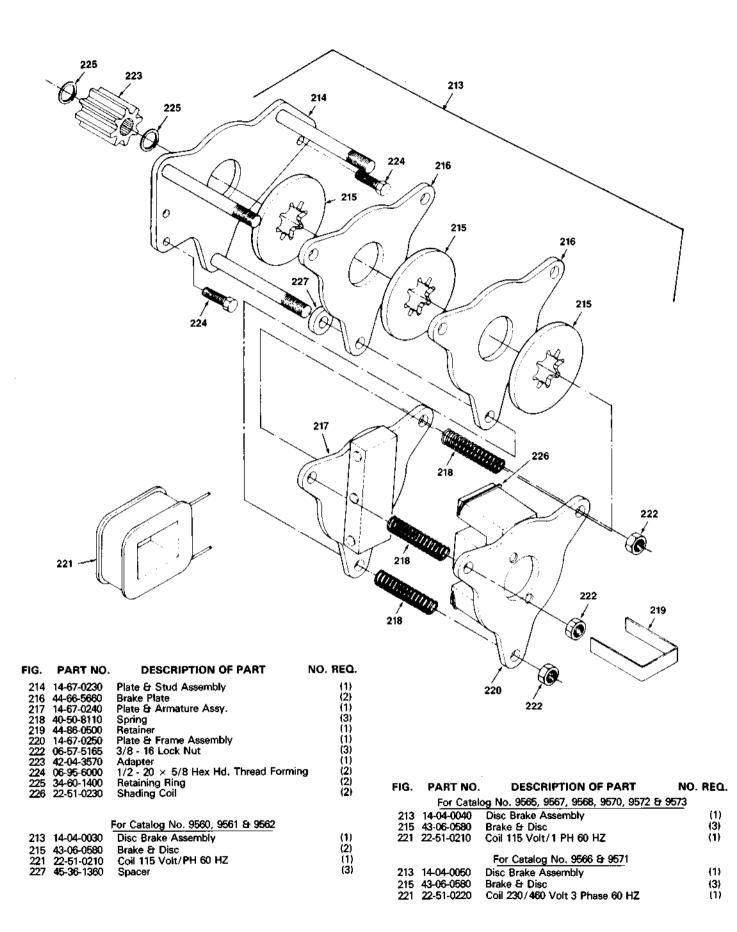
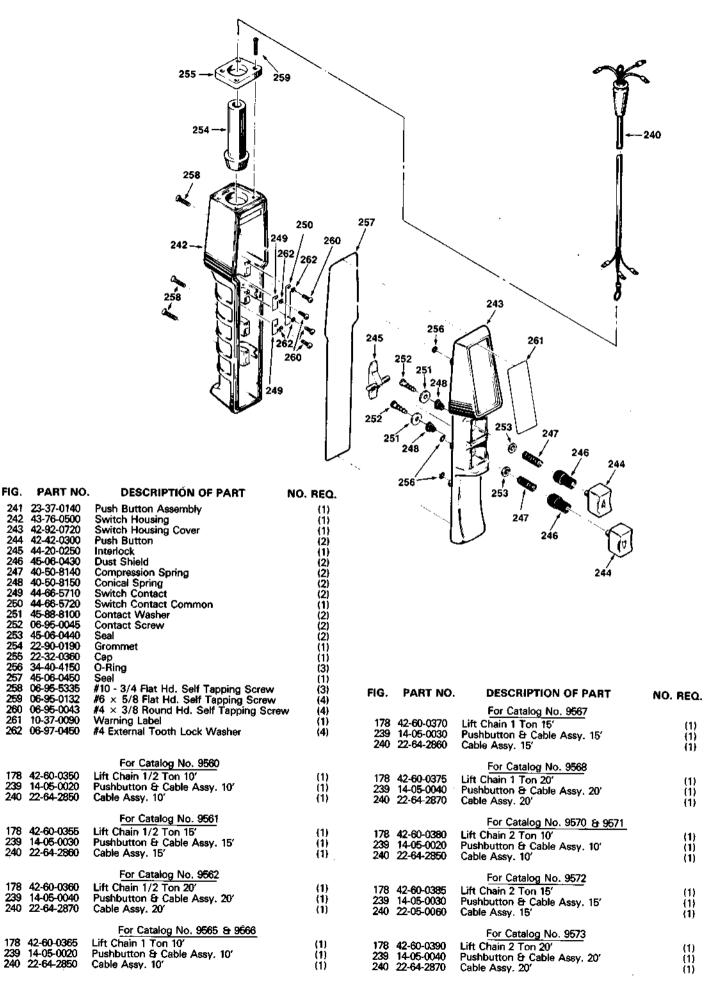


FIG.	PART NO.	DESCRIPTION OF PART	NO. REQ.
81	42-92-0665	Gear Box Cover	(1)
	45-36-1330	Standoff Spacer	(3)
	44-66-5650	Electrical Panel Plate	(1)
	06-81-1070		(3)
86	06-81-4208	#10 - 24 × 1/4 Pan Head Screw	(2)
87	06-81-4760	1/4 - 20 - 4-1/4 Round Head Screw	(3)
88	06-97-1300	#10 External Tooth Lockwasher	(2)
89	06-97-2600	1/4 Internal Tooth Lockwasher	(3)
	22-56-0545	Splice Connector	(1)
	42-68-0575	Cable Clamp	(1)
	43-86-0140	Insulator	(1)
93	22-58-0090	Contactor 24 Volt	(1)
94	22-51-0200	Coil 24 Volt	(1)
95	14-47-0600	Contactor Service Part Kit	(1)
97	06-81-5695.	#10 - 24 × 5/8 Pan Head Screw	(2)
99	06-97-3200	#8 Split Ring Lockwasher	(1)
	45-88-5220	1/4 Flat Washer	(1)
	06-95-0326		
	06-97-3400		(3)
		#8 - 32 Hex Nut	(1)
105	06-81-0910	#8 - 32 × 1/2 Fillister Hd.	(1)
		For Catalog No. 9566 & 9571	
85	23-81-0300	Transformer	(1)
96	22-56-0570	Connector Terminal Block	(1)
100	22-64-2890	Cord Set	(1)
	For Ca	atalog No. 9560, 9561, 9562, 9565, 9567 9568, 9570, 9572 & 9573	
85	23-81-0290	Transformer	(1)
96	22-56-0560	Connector Terminal Block	(i)
	22-64-2880		(ii)
	23-36-0290	3 Prong Plug	(1)
		<del>-</del> -	, , ,

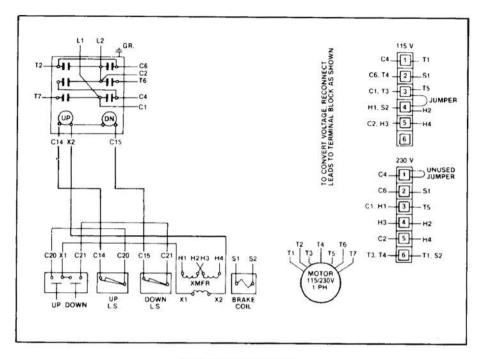




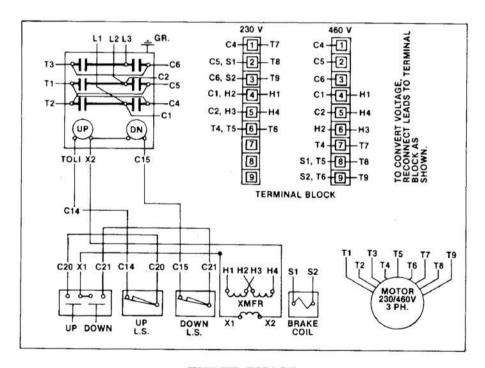




#### **WIRING**



SINGLE PHASE



THREE PHASE