



PART #: 50242

INSTALLATION GUIDE

RETRORUBBER

TOOLS REQUIRED:













WARNING: By reading this document, I agree it is only to be used as an educational guide. Morimoto Lighting makes no guarantee on any finished results, nor are they to be held responsible for any damage, misuse, or personal injuries. Use at your own risk. If you are unable to clearly understand and adapt the information below to your own application, professional installation is recommended.



1 2VDC SYSTEMS ONLY!

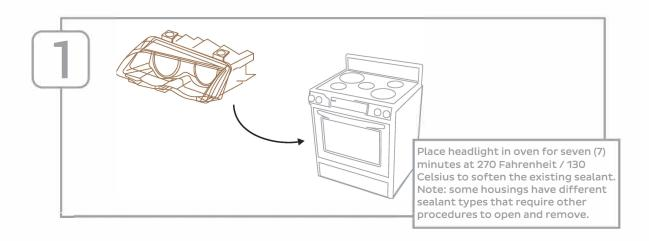


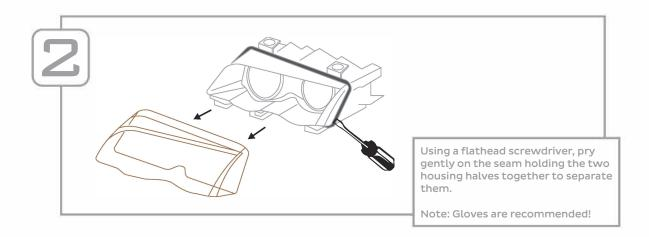
DO NOT CUT!

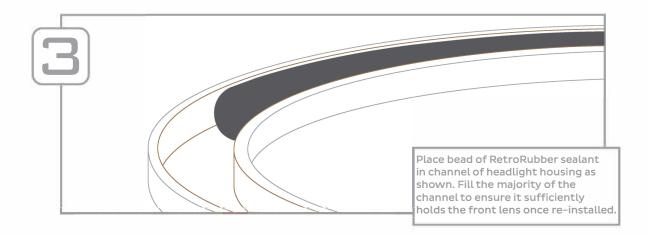


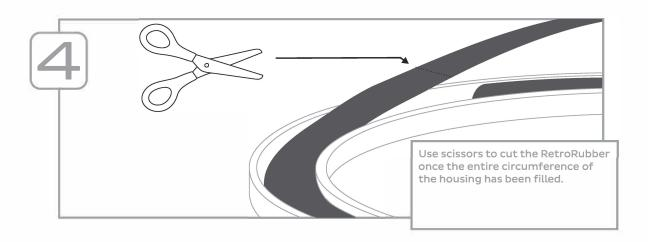
GROUND TO BARE METAL ONLY!

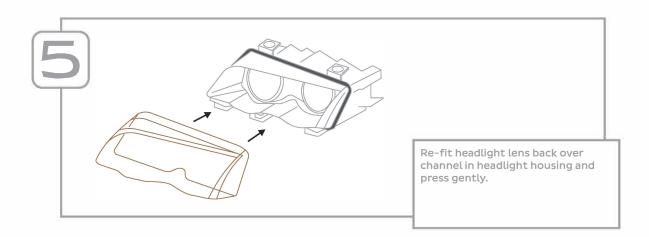
SCHEMATIC - PART # 48735




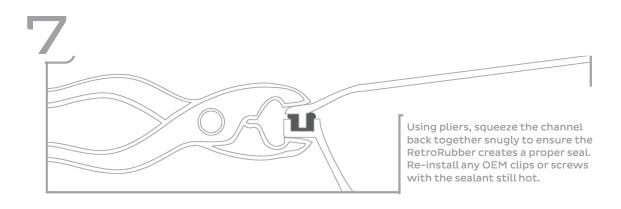


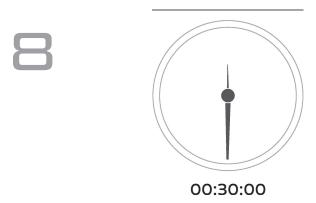












Allow thirty (30) minutes for headlight to sufficiently cool down prior to re-installation on car.

-END-